

# Mew Jersey Institute of Technology

njithighlanders.com



## **Women's Basketball Quick Facts**

**Head Coach (alma mater, year):** Steve Lanpher (College of St. Joseph (VT), 1987)

Phone/Email: 973-596-3633/lanpher@njit.edu

Assistant Coaches: Bob Dubina (Monmouth '04), Liz Flooks (Niagara '11, Liberty University '15), Rayven Johnson (NJIT '13)

Captains: Alana Dudley, Kelly Guarino, Ruta Vetra

Letterwinners returning/lost: 9/5 Starters returning/lost: 3/2

2015-16 record: 4-26, 1-13 ASUN (8th)

## **NJIT Quick Facts**

Location: University Heights, Newark, NJ

Founded: 1881

Enrollment: 11,325 (total); 7,286 (undergraduate)

NJIT website: www.njit.edu

Nickname/Colors: Highlanders/Red and White (Blue accent)
Home Field: Estelle and Zoom Fleisher Athletic Center (1,500

capacity)

**Affiliations:** NCAA Division I **Conference:** ASUN Conference

University President: Dr. Joel Bloom, EdD

Assistant Vice President/Director of Athletics: Lenny Kaplan Senior Associate Director of Athletics: Andrew Schwartz

Athletics Department Phone: 973-596-3636

#### Media Information

This guide is designed to assist in coverage of NJIT basketball. For home games, the NJIT sports information office will provide official box score 10 minutes following each game. Coach Steve Lanpher and requested players will be available for interviews following a 10-minute cooling-off period. Radio broadcast requests should be made at least 10 business days prior to the contest.

Requests for coach and player interviews on non-game days should be made through the NJIT sports information office (973-596-8461).

#### **Media Relations**

NJIT Athletics website: www.njithighlanders.com Facebook, Twitter, Instagram & YouTube: @NJITHighlanders; Assistant SID: Stephanie Pillari, 973-596-8324/pillari@njit.edu Assistant SID: Courtney Caden, 973-596-8485/ caden@njit.edu

## Why Highlanders?

The home of NJIT, University Heights, was formerly known as the Newark Highlands and NJIT's mailing address used to be High Street, until the thoroughfare was renamed in memory of Dr. Martin Luther King, Jr.

In 2006-07, NJIT athletics, in keeping with its move to NCAA Division I, unveiled a new graphic identity, which included a new Highlanders logo. Developed by CN Foundry for NJIT, the logo depicts the traditional Highlander, whose ferocity and bravery against all odds are the stuff of legend.


## **Table of Contents**

About NJIT
NJIT in Division I
University Administration9-12
Athletics Senior Staff
Athletic Administration & Coaching Staff
Sports Medicine
Strength & Conditioning
Academic Enrichment
Athletics Facilities
Atlantic Sun Conference
Head Coach Steve Lanpher
Assistant Coaches
2016-17 Rosters
2015-16 Statistics and Results
Player Profiles
Single Game Records
All-Time Career Records
Division I Career Records
Single Season Records
Division I Single Season Records
Division I Superlatives
Year by Year
All-Time Varsity Roster
All-Time Awards and Honors
All-Time Records versus Opponents
All-Time Records versus Division I Opponents
All-Time Coaching Records
NJIT Hall of Fame
Directions to NJIT
Team Photo
2016-17 Schedule back cover

#### Credits

The 2016-17 NJIT Women's Basketball Media Guide is a production of the NJIT Sports Information Office in cooperation with the Office of Strategic Communications. Written and edited by Stephanie Pillari. Design by Karyn Olsen. NJIT photographs and information courtesy of Office of Strategic Communications. Interior team and action photography by Larry Levanti and Mike McLaughlin Photography Red Bull Arena photo (p. 25) courtesy of Getty Images/RBNY.

# About NJIT



NJIT is New Jersey's Science & Technology University. With roots going back to 1881, when it was founded as Newark Technical School, New Jersey Institute of Technology observed its 125th anniversary in 2006.

Located in University Heights, Newark, NJ, home to more than 30,000 college students, NJIT's campus is just 10 miles from New York City. Playing a critical role in shaping New Jersey's future, NJIT, as a major public technological university, is an important pipeline for the flow of technology into society. The university's educational programs prepare students to be leaders in the technology-dependent economy of the 21st century. University researchers seek new knowledge to improve processes and products for industry. Through public and private partnerships and economic development efforts, the university helps to grow new business ventures that fuel the economy.

In recent years, NJIT has put tens of millions of dollars toward new and improved buildings and facilities on the 48-acre campus, including biomedical engineering labs and a campus center.

# **Instructional Programs**

NJIT offers an ever-expanding array of educational programs, with many new programs added in the last five years and more to come. In 2014 NJIT lists 125 undergraduate and graduate degree programs through six schools:

Newark College of Engineering
College of Architecture and Design
College of Science and Liberal Arts
School of Management
Albert Dorman Honors College
College of Computing Sciences

NJIT has 277 tenured or tenure track faculty; 99 percent of whom hold doctoral degrees or the highest degree attainable in their field. The student-faculty ratio is 16:1, with over 7,000 undergraduate students and nearly 3,000 graduate students. Our students hail from 33 states and more than 100 countries to rank eighth in the nation for diversity.

Albert Dorman Honors College enrolls more than 500 students who take advantage of honors courses, research opportunities, advising and mentoring. Honors College students have SAT scores ranking in the top 10 percent nationally.



With nearly 50,000 alumni, NJIT is an acclaimed institution.

- BuzzFeed.com ranked NJIT as the #1 higher education value nationally when considering annual tuition cost and average starting salary of graduates.
- Top one percent for return on investment and eighth in alumni earning potential among public universities nationwide – PayScale.com
- Top 10 percent nationally for return on investment and one of four best buys in New Jersey higher education – Bloomberg Businessweek
- Third in nation among America's Most Underrated Colleges – BusinessInsider.com
- Top National University U.S. News and World Report
- 149th among national universities overall for its range of undergraduate majors and master's and doctoral degree programs and commitment to groundbreaking research
   U.S. News and World Report

- An "America's Top College" Forbes.com
- · A Princeton Review Best College
- Top 200 American research universities –The Center for Measuring University Performance at Arizona State
- Top 50 among colleges without a medical school for research expenditures and top 10 among universities whose main research is in engineering – National Science Foundation
- Top 10 among technological universities in faculty scholarly productivity – Academic Analytics
- Top 100 producers of minority degrees, including fifth in the nation for bachelor's degrees in engineering technologies to all minority students – Diverse: Issues in Higher Education

# About NJIT

## Research

NJIT's research expenditures totaled more than \$110 million in FY2014 and faculty members welcome student collaboration on research projects.

As of September 1, 2014, NJIT had 185 issued U.S. Patents and 133 pending U.S. patent applications.

# **Economic Development**

NJIT is committed to economic development for Newark and the region. The university operates several outreach centers that provide direct technical assistance to the state's businesses with the goal of helping small and medium-sized companies. NJIT is also the home of New Jersey's oldest and largest incubator facility, and was one of the first institutions in the nation to adopt economic development as a fourth mission element, together with instruction, research and community service.

The Enterprise Development Center (EDC) at NJIT is New Jersey's largest high technology and life science business incubator, and one of the largest in the nation. EDC resident companies have attracted more than \$80 million in third-party funding since entering the incubator, and generated revenues of \$50 million last year. The approximately 90 member companies employ roughly 500 people.

# The Global Edge

The diversity in NJIT's student body and faculty prepares graduates to understand and succeed in the global marketplace.

# The Career Edge

- NJIT was named in the top 1 percent for return on investment and 8th in alumni earning potential among public universities nationwide by *Payscale.com*.
- Students get a head start on their careers through cooperative education, salaried internships that relate specifically to their field of study.
- The 10 fastest-growing occupations for college graduates include NJIT's newest program areas—physician assistant and physical therapy—as well as computerrelated occupations.
- Among the CEOs of the S&P 500 companies, engineering is the single most common undergraduate degree (22 percent of the group). More than half of the CEOs have undergraduate degrees in engineering, business management, science, math, or computing.

# The Technology Edge

NJIT has been designated one of the nation's most technologically sophisticated universities by *Forbes.com* and a *Princeton Review* survey and the university has received major funding from the National Science Foundation and the National Security Agency in recent years.

# The Academic Edge

- NJIT named a Most Wired College by Princeton Review.
- NJIT was the first recipient of the Excellence in Technology Education Award presented by New Jersey Technology Council (NJTC), which annually recognizes outstanding technology companies and individuals who contribute to "growth, achievement, and excellence in diverse technology sectors of New Jersey."
- Forbes.com and a Princeton Review survey designated NJIT as one of the nation's most technologically sophisticated universities based on factors such as the ratio of computers to students, campus-wide and wireless networks, and technology-enhanced learning.

- NJIT has received major National Science Foundation
   (NSF) funding to define the next generation of
   computing applications. Most notable is the creation of
   *SmartCampus*, a wireless peer-to-peer, location-aware
   community system that immerses students in a world of
   wearable computers.
- NJIT has been designated a Center of Academic Excellence in Information Assurance (Homeland Security) Education by the National Security Agency.
- NJIT partners with Iowa State University in the Center for Information Protection (Homeland Security), an NSF-supported cooperative research center in information assurance.

# The Regional Edge

New Jersey, with America's highest concentration of pharmaceutical, hi-tech, biotech, and medical device companies is the place to study technology. It has the nation's highest per capita number of engineers and scientists as residents, while also leading in per capita rate of patents issued. Further, the Newark-New York region is a living laboratory for architecture and building sciences, environmental engineering and transportation.

# The Research Edge

NJIT has been designated by the State of New Jersey as the Homeland Security Technology Systems Center and NJIT operates the world-renowned Big Bear Solar Observatory.




# About NJIT

## A HISTORY OF NJIT

From the Industrial Revolution to the Information Age, New Jersey Institute of Technology has a rich history with its beginnings developing from the industrial age.

In 1881, an act of the New Jersey State Legislature, recognizing an urgent need, sought a home for what would be the state's technical school. The efforts of Newark's public and private sectors resulted with the opening of Newark Technical School, addressing the state's need.



Over time, the university expanded its curriculum and mission. In 1919, the university established baccalaureate programs in three engineering fields. By the middle of the 20th century, Newark Technical School was transformed into the robust Newark College of Engineering.


The post-war period was one of enormous activity with regular expansion of the campus, as well as the introduction of doctoral level programs. In 1975, with the addition of the New Jersey School of Architecture, the institution had evolved into a technological university, emphasizing a broad range of degrees and dedication to significant research and public service. Newark College of Engineering, stronger than ever, remained intact, but a new university name -- New Jersey Institute of Technology reflected the institution's expanded mission.

A broadened mission called for the creation of a residential campus and the opening of NJIT's first dormitory in 1980 began a period of steady growth that continues. Two new schools were established during the 1980s--the College of Science and Liberal Arts (1982) and the School of Industrial Management (1988). The Albert Dorman Honors College was established in 1994, and the College of Computing Sciences, was created in 2001. Beginning in 2009 the College of Architecture and Design was created to house the New Jersey School of Architecture and the new school of Art and Design.

# NJIT and NCAA Division I

Beginning on September 1, 2009, the entire NJIT athletics program officially gained across-the-board active membership in NCAA Division I, completing a process that began officially in 2003.

NJIT, its teams and student-athletes enjoy the full benefits of Division I membership, including eligibility for Division I postseason championship competition and the inclusion of the Highlanders among the national Division I leaders in statistics maintained by the NCAA.



Camerin Spahn

Within months of NJIT's active
Division I membership, the school
won its first national Division I
statistical championships, as women's
volleyball player Sabrina Baby led the
nation in digs per set and her
teammates captured the team crown
for digs, as well.

The NCAA's decision to make NJIT a full member of Division I completed a specific timetable that required NJIT and its Department of Athletics to meet a series of annual benchmarks before proceeding to the next step in the process.

NJIT, which competed in NCAA Division II beginning in 1997-98 and in NCAA Division III for more than two decades before that, made its first formal move toward Division I reclassification with men's soccer paving the way in 2003. That move grew out of November 2002 meetings among then-President Robert A. Altenkirch, then Vice President Ioel Bloom (who would later succeed Altenkirch as NJIT's President) and Director of Athletics Lenny Kaplan. From there came a proposal for Dr. Altenkirch to the Board of Trustees, which unanimously approved in February 2003 a plan to reclassify men's soccer to Division I. Little more than two years later, the NCAA approved NJIT's proposal to begin advancing its entire program to Division I.

Men's soccer achieved active Division I status in 2005 and NJIT women's

soccer became postseason-eligible in 2007. The remaining programs also began reclassifying in 2005, with active status taking longer for an entire athletics program than under the single-sport- per-gender track used for the two soccer programs.

In 2005-06 the lion's share of the competition for all but the men's soccer program came at the Division II level. In 2006-07, 2007-08, and 2008-09, NJIT's teams competed at the Division I level and fully complied with NCAA Division I rules, but were not eligible for championships at the top level.

Every facet of the program has been enhanced in the move to Division I with a special emphasis placed on student-athlete welfare. Facility upgrades have gone along with support staff expansion. NJIT has built a model NCAA Division I rules compliance regimen within its athletics program and across the entire university.

Further, the Board of Trustees embraced the transition to Division I

# NJIT and NCAA Division I



Tatianna Torres

as part of the University's strategic plan to enhance the quality of campus life for all students.

NJIT's teams compete throughout the United States, taking on opponents from schools that are instantly recognizable for their stature in academics and athletics.

NJIT student-athletes have faced opponents every Ivy League institution, as well as the Patriot League, including Army and Navy, Buckell, Lafayette, and Lehigh.

The Highlanders have also competed against teams from every Division I conference with teams either in the

Northeast or Mid-Atlantic States, including the America East, American Athletic, Atlantic 10, Big East, Colonial Athletic Association, Metro Atlantic Athletic, Mid-Eastern Athletic, and Northeast.

The eighth New Jersey-based institution in Division I, NJIT has competed against all seven of its home state peers, including Rutgers and Seton Hall.

In addition, Highlander teams have taken on squads from power conferences such as the ACC, Big Ten, Big 12, and Pac-12.

NJIT joined its first Division I conference in 2009-10 when the Great West became an all-sports conference and women's tennis captured back-to-back league titles in 2011 and 2012. In 2012-13, the final year of the GWC, NJIT men's basketball was regular season champion and NJIT women's basketball was

Moving on from the Great West, NJIT women's tennis joined the America East Conference in 2013-14 and finished as conference runner-up in 2014, the Highlanders' first try at the AEC title. NJIT men's soccer began play as a member of the Sun Belt Conference in 2014. Also in 2013-14, NJIT men's swimming became one of three new members

GWC Tournament champion.

in the Coastal Collegiate Swimming Association (CCSA).


In June 2015, NJIT and the Atlantic Sun Conference announced that the Highlanders would become the newest full member of the A-Sun. Founded in 1978 as the Trans America Athletic Conference, the conference took on its present name following the 2001 season.

The Atlantic Sun Conference will be the home of 13 of NJIT's varsity teams in 2015-16, with men's soccer moving over from the Sun Belt in 2016-17, bringing the total of A-Sun teams from NJIT to 14.



Kelly Guarino

# Administration



Appointed President of New Jersey Institute of Technology on January 12, 2012 by unanimous vote of NJIT's Board of Trustees, Joel S. Bloom started his career in industry working as an economist.

He subsequently became an educator and administrator for the New York City public schools. Prior to coming to New Jersey, he worked as a research director and instructor at Teachers College, Columbia University.

In New Jersey, he managed state and federally-funded curriculum development and training centers for the state. From 1983 through 1990, Dr. Bloom served as assistant commissioner in the NJ Department of Education for the Division of General Academic Education. He was responsible for managing many of the education department's initiatives including competency testing, curriculum content standards, pre-school programs,

# DR. JOEL BLOOM President, New Jersey Institute of Technology

establishment of 17 model effective schools, over 300 grants and contracts, and a \$24 million budget.

Immediately prior to his appointment as President, he served as Interim President from September 2011 until January 2012. Prior to that, he was NJIT's Vice President for Academic and Student Services, as well as founding dean of the Albert Dorman Honors College.

Indeed, since joining NJIT in July 1990, Dr. Bloom has served the university in many capacities.

Promoted in 1996 to Vice President for Academia and Student Services, he was responsible for nine divisions of the university, including pre-college programs, enrollment management, continuing professional education, career development services, dean of student services, freshman studies, educational opportunity programs, library services, physical education and athletics.

Dr. Bloom was appointed as the first dean of the Albert Dorman Honors College in 1998, in addition to his vice president responsibilities. The Honors College enrolls over 650 students who come from 15 states and several foreign countries. The average SAT score is over 1340 and the majority of the incoming freshman class members graduated in the top 15 percent of their high school class. More than 50 percent of the

Honors College students maintain a grade-point average higher than 3.5.

Dr. Bloom is chair of the Science Park Board, treasurer of the NI President's Council, and treasurer of the NJEDge. Net Board. In addition, he serves as a member of the following boards: the Board for Communities and Schools. Newark Alliance, Philadelphia Alliance for Minority Participation, La Casa de Don Pedro, and the Association of Public and Land-grant Universities Presidents Council. Dr. Bloom has been the recipient of national and state education awards, as well as federal, foundation and corporate grant awards. He has published journal articles and presented papers on school improvement, curriculum development, college transition and student assessment.

Dr. Bloom holds a master's degree and a doctorate from Teachers College, Columbia University. He also earned master's and bachelor's degrees from Hunter College of the City University, New York City.

# Administration



CHARLES J. FEY
Vice President for Academic and Student Services

Dr. Fey joined NJIT in September 2012 with 39 years of leadership experience in student services as Vice President of Academic Support and Student Affairs.

At NJIT, he continues his commitment to creating a campus climate that promotes student achievement and student success. His personal philosophy of student engagement extends to the development of innovative programs that inspire challenging and engaging student experiences and encourage each student to reach for his/her dream and work until it is achieved.

Dr. Fey's strong record of accomplishments demonstrates his deep understanding of emerging issues and trends that affect metropolitan campuses and the students who attend them. In addition to his direct involvement with students, Fey oversees numerous offices and departments at NJIT, including including Intercollegiate Athletics, Recreation and Intramurals, Physical Education.

Fey actively participates in student affairs business on a national level and holds or has held board positions in ACPA, NASPA, and APLU. He was the founding president of the Massachusetts College Personnel Association and was president of the Texas Association of College and University Personnel Association Fey has received numerous awards including the Esther Lloyd Jones Professional Service Award from ACPA; is a Diamond Honoree of ACPA's Foundation; twice received the Outstanding Service award from the Commission on Administrative Leadership of ACPA; and an exemplary service award from MCPA.

Fey earned his bachelor's degree in liberal arts and his masters of education degree in counselor education, college student personnel services, both from The Pennsylvania State University. He holds a doctorate in higher education administration from Texas A&M University.

Prior to NJIT, he was the Vice President for Student Affairs at The University of Akron; was Vice President for Student Affairs at University of Maryland, Baltimore County (UMBC); Dean of Students at the University of Texas at El Paso; served as Vice President and Dean of Student Life at Our Lady of the Lake University in San Antonio; Dean of Students at St. Mary's University, also in San Antonio; Associate Dean of Student

Affairs at Keene (NH) State College; Director of Housing/Resident Life at Catholic University of America; and in numerous student affairs and other administrative posts at Newbury Junior College in Boston.

Married to Melba Ann Fey since 1985, Charlie and Melba have two daughters, Kelly Prestel, living in Boston, and Chelsea Fey, living in Arlington, VA and two sons, Lloyd Lopez and Matt Lopez, who live in San Antonio.



#### LENNY KAPLAN **Assistant Vice President/Director of Athletics**

Since taking over as head of New Jersey Institute of Technology's division of physical education and athletics in August 2000, Lenny Kaplan has been instrumental in guiding the program's growth, first at the NCAA Division II level and, since late 2002, the successful reclassification to NCAA Division I.

The 2014-15 academic year saw momentous accomplishments and change for Highlander athletics.

In competition, two NIIT teams, men's soccer and men's basketball, scored victories over nationally-ranked opponents. Men's soccer defeated #22 Navy in late September 2014 and men's basketball became a national story when it upset #17/#16 Michigan in Ann Arbor on December 6. Later, the men's basketball team won its first three games in the national CollegeInsider. com postseason tournament, advancing to the semifinals.

Off the court, NJIT announced plans to build a new Wellness and Events Center, a \$100 million on-campus facility with an opening targeted for 2017. And finally, the Highlanders, who had been the only Division I Independent in the nation, accepted an opportunity to become the

eighth full member of the multisport Atlantic Sun Conference, effective July 1, 2015.

Along the way, Kaplan was promoted in 2014-15 to his new title of Assistant Vice President/Director of Athletics.

He has been a member of the Division I-AAA Athletics Directors Association (DI-AAA ADA) Executive Committee since 2012-13. The Division I-AAA Athletics Directors Association's mission is to enhance initiatives common to its Division I-AAA membership (the Division I institutions that do not sponsor football).

In September 2015, Lenny Kaplan was lauded at the annual Eastern College Athletic Conference (ECAC) Honors Luncheon. In a program that recognized student-athletes, administrators, institutions and officials, he was one of two named Division I Male Administrator of the Year.

Going back more than a decade to his arrival at NJIT, Kaplan helped stabilize and expand a program that was entering its fourth year in Division II. In late 2002, after discussions with then-university President Dr. Robert A. Altenkirch and Vice President (now President) Dr. Joel Bloom, Kaplan took on the task of steering NJIT's programs into Division I, an arduous process that reached fruition with the NCAA's granting active Division I status, with full championship eligibility effective September 1, 2009.

Throughout Kaplan's tenure, NJIT has enhanced the athletics program, particularly in areas that benefit the student-athletes directly. A hallmark in achieving that aim was the Highlanders Athletics Campaign,

which announced in the summer of 2009 that it had raised \$5.4 million, exceeding its original goal. In the \$5 million goal, \$3 million was for facilities, \$1.5 million for athletic scholarships, and \$500,000 for program support.

The sports offerings have expanded to the current 19 varsity programs. And since 2004, NJIT has renovated its two main on-campus venues-Lubetkin Field at Mal Simon Stadium at Lubetkin Field and the Estelle and Zoom Fleisher Athletic Center. Further, the Naimoli Family Recreation Center, a 25,600-square foot facility opened early in 2011 enhanced the recreational and intercollegiate opportunities on campus. The Naimoli Center is the home of both NJIT tennis teams.

The school also signed a 10-year partnership to play all home baseball in the professional Bears and Eagles Riverfront Stadium and later agreed to host select basketball home games in the Prudential Center, downtown Newark home of the NHL's New Jersey Devils. The NJIT club hockey team also plays all of its home contests in the AmeriHealth Pavilion, part of the Prudential Center that serves as the Devils practice rink.

Under Kaplan's leadership, many teams achieved regional and national Division II ranking. Success for several women's teams was unprecedented, with basketball, tennis and soccer all reaching postseason play for the first time in their existence under his administration.

Additionally, men's volleyball captured a divisional championship in the Eastern Intercollegiate Volleyball Association and the next year reached the EIVA playoff

# Administration

semifinals hosted by eventual 2008 national champion Penn State.

In 2009-10, NJIT's first year as a full active member of Division I, the women's volleyball team and senior Sabrina Baby became the school's first Division I national statistical champions, as team and individual leaders, respectively, digs per set. Baby was honored as the school's first CoSIDA Academic All-America in the Division I era, earning third-team national honors.

Christian Baumbach made history in 2009 as NJIT's first individual DI conference champion, when he won the Great West Conference men's cross country race. He also won the prestigious IC4A University Division race in the 101st annual running of that contest.

In 2010-11, the Highlanders earned their first-ever Division I conference team championship when women's tennis captured the Great West title, a feat they repeated the following year. In 2012-13, both basketball teams won Great West Conference crowns. Individually, men's basketball players Isaiah Wilkerson (2011-12), Chris Flores (2012-13), and Damon Lynn (2014-15) have all been Associated Press All-America honorable mention recipients,

Marko Drljic became the first NJIT men's soccer player to be selected to the All-Region season honors from the NSCAA at the highest level, earning the honor in both 2013 and 2014. Cristian Marcel won similar honors in 2014. The duo were Sun Belt Conference Offensive Player of the Year (Marcel) and Defensive Player of Year (Drljic) in 2014, as well.

Men's tennis player Markus Schultz has achieved regional ranking in both 2013-14 and 2014-15.

John Porteous became the first NJIT track and field athlete to qualify to the 2014 NCAA Track and Field Regional, earning a spot in the men's 400-meter hurdles.

Julia Garcia, a freshman, was second in the epee at the 2015 NCAA Championships, becoming the school's first women's fencing All-America.

NJIT's growing success in Division I competition has been gone along with a continued commitment to excellence in the university's rigorous academic environment. The combined grade point average of Highlander student-athletes has been above 3.0 for 12 straight semesters through Spring 2015.

Before coming to NJIT, Lenny Kaplan served 11 years at Manhattan College, where he began as Manhattan's director of operations and was assistant athletics director from 1991-2000.

Kaplan, a 1988 graduate of St. John's University with a degree in athletics administration, resides in Merrick, NY, with his wife, Nancy. They are the parents of two sons, Michael, a student at Lafayette College, and Joshua, who is in high school.

# Athletics Senior Staff



Andrew Schwartz
Senior Associate Athletic Director
(973) 642-7224 aschwart@njit.edu



Stephanie Pillari
Acting Senior Women's Administrator/
Assistant Sports Information Director
973-596-8324 pillari@njit.edu



Jayson Smikle
Assistant Athletic Director
for Compliance
(973) 596-5278 jsmikle@njit.edu



Sean Morrison

Assistant Director of
Development for Athletics
(973) 596-8489 sean.p.morrison@njit.edu

# Athletics

#### SENIOR ADMINISTRATION

Lenny Kaplan Assistant Vice President/Director of Athletics Andrew Schwartz Senior Associate Athletic Director Stephanie Pillari Acting Senior Woman Administrator **Jayson Smikle** Assistant Athletic Director for Compliance Brian Callahan Assistant Director of Physical Education Michael Siegel, PhD Faculty Athletic Representative Kerry Feder Administrative Assistant for the

#### ACADEMIC SUPPORT

Sandra Taylor Mike Spisto

Director of The Learning Center; Eligibility Certification Officer/ Academic Advisor Athletics

Director of Athletics

#### ATHLETIC TRAINING

Matt Koscs Head Athletic Trainer Paul Grayner Assistant Athletic Trainer Melissa Mackey Assistant Athletic Trainer Kyle Tuohy Assistant Athletic Trainer Assistant Athletic Trainer Catie Rose Dr. Louis Rizio Team Physician

#### COMPLIANCE

Jayson Smikle

Assistant Athletic Director for Compliance

#### DEVELOPMENT

Sean Morrison

Assistant Director of Development for Athletics

#### FLEISHER ATHLETIC CENTER/ WARREN STREET FITNESS CENTER

Casey MacDonald

Facilities Manager Joe Vacca

Athletics Business Coordinator/

Ticket Manager

Ionathan Walker Warren Street Fitness Center Front Desk

#### SPORTS INFORMATION

Stephanie Pillari Assistant Sports Information Director Courtney Caden Assistant Sports Information Director Matt Provence Men's Basketball Contact

#### STRENGTH AND CONDITIONING

Bobby Fisk Drew Culp

Head Strength and Conditioning Coach Assistant Strength and Conditioning Coach

#### COACHING STAFF DIRECTORY

BASEBALL

Brian Guiliana Head Coach Robbie McClellan Assistant Coach Grant Neary Assistant Coach

MEN'S BASKETBALL

Brian Kennedy Head Coach Jeff Rafferty Assistant Coach Kevin Driscoll Assistant Coach Kim Waiters Assistant Coach

Andrew McGlvnn Director of Basketball Operations

WOMEN'S BASKETBALL

Steve Lanpher Head Coach Bob Dubina Assistant Coach Liz Flooks Assistant Coach

#### MEN'S & WOMEN'S CROSS COUNTRY

Al Alonso Head Coach John Crawford Assistant Coach

#### MEN'S AND WOMEN'S FENCING

Yefim Litvan Head Coach Iason Henderson Assistant Coach Danielle Henderson Assistant Coach Assistant Coach Ben Igoe

#### MEN'S LACROSSE

Travis Johnson Head Coach Brad Conlon Assistant Coach

Brian Tironi Volunteer Assistant Coach

### MEN'S SOCCER

Fernando Barboto Head Coach Matthew Uly Assistant Coach Augi Freitas Assistant Coach

#### WOMEN'S SOCCER

Ally Nick Head Coach Mary Hearin Assistant Coach Chris Duggan Assistant Coach

#### MEN'S SWIMMING & DIVING

Michael Lawson Head Coach Shawn Bryan Assistant Coach Anthony Cacella Diving Coach

### MEN'S AND WOMEN'S TENNIS

Ira Miller Head Coach Abdelrahman Zaki Assistant Coach Teona Tsertsvadze Graduate Assistant Coach

## MEN'S AND WOMEN'S TRACK AND FIELD (INDOOR & OUTDOOR)

Al Alonso Head Coach John Crawford Assistant Coach James Luginsland

Assistant Coach (Throws)

#### MEN'S VOLLEYBALL

Danny Goncalves Head Coach Brennon Dyer Assistant Coach

#### WOMEN'S VOLLEYBALL

Pete Volkert Head Coach Assistant Coach Simone Asque Anthony Valbrun Assistant Coach

# SPORTS MEDICINE

NJIT sports medicine is moving forward with the growth of the Highlanders program. Head trainer Matt Koscs, MS/ATC, oversees the program, ably assisted by assistant trainers Paul Grayner, MEd/ATC; Melissa Maskery, MS, ATC; Brittany Vondran, MS/ATC; and, Kyle Tuohy, BS/ATC.



## Matt Koscs, ATC, Head Athletic Trainer

Matt Koscs, who earned both his bachelor's and master's degrees from University of Delaware, has served NJIT as

head trainer since July 2009, a year after he joined the staff as an assistant trainer.

As an undergraduate at Delaware, he was recipient of the Paris Delligatti Memorial Award for Excellence in Athletic Training. He earned his MS in Exercise Science from Delaware in 2008.

Prior to his arrival at NJIT, Matt served three years as the head athletic trainer at Hodgson Vocational Technical High School in Newark, DE, from 2005 to 2008.

In addition to his work at the high school level, he was head athletic trainer for the Delaware Dynasty semi-pro soccer team in Wilmington, as well as with the Kirkwood Soccer Club in New Castle in 2005 and 2006.

He was employed from 2005 to 2008 at

Christiana Care Physical Therapy Plus, in Newark, DE, where he was an athletic trainer and was the Director of Athletic Training Services in a clinical setting.

He is a NATABOC certified athletic trainer, as well as holding additional certifications as a professional rescuer and in first aid.

He resides in Metuchen, NJ with his wife Kristin and daughters Eloise, Claire, and Madeleine.



# **Paul Grayner, ATC, Assistant Athletic Trainer**

Paul Grayner, who joined the NJIT staff as an assistant athletic trainer late in the 2008 calendar year, has a diverse background

in athletic training, having served at the college and professional levels, as well as in a fitness center setting. A graduate of Saint Leo College in Florida and holder of a master's degree from American University in Washington, DC, Grayner has served as both a head and assistant trainer in the past.

From the mid-1970s to the mid-1980s, he was a trainer in the minor league systems of the New York Yankees and New York Mets from 1977 to 1985 and in 1984 he was assistant trainer with the Mets. He later worked with the Long Island Knights professional basketball team.

At the collegiate level, he was head trainer at Division I Fairleigh Dickinson University in Teaneck, NJ from 1989 to 1998 and he earlier worked as an assistant trainer at Hofstra (1982-85) and Adelphi (1985) on Long Island before joining FDU as an assistant (1986-89).

In addition to his work in athletic training, Grayner is a financial services representative and a life insurance sales representative.

He resides in Dumont, NJ.



# Melissa Mackey, ATC, Assistant Athletic Trainer

Melissa Maskey, who joined the NJIT staff as an assistant athletic trainer in the summer of 2013, earned her bachelor's degree,

majoring in athletic training and minoring in strength and conditioning, from the University of Delaware in 2011. She earned her master's in athletic training at Temple University in May 2013.

As a graduate assistant, she worked in Philadelphia with several Division I teams at Drexel University and as an undergraduate, on the medical staff for Delaware's 2010 Division I Football Championship Series (formerly known as Division I-AA) national runner-up.

She has worked as a trainer at numerous summer camps and before coming to NJIT, she earned the 2013 Merit Award for Research in the College of Health Sciences & Social Work and was the recipient of Drexel University Dragon Award for Leadership.

She is married to Mark Mackey



# **Kyle Tuohy, ATC, Assistant Athletic Trainer**

Kyle Tuohy, a 2014 summa cum laude graduate of East Stroudsburg (PA) University, joined the

NJIT athletic training staff in September 2014.

Tuohy, who will attend graduate school while working at NJIT, won multiple awards from his alma mater, including the David Carylon Athletic Training Outstanding Student Award in May 2014.

He had varied clinical internship experience starting in the Fall Semester 2012 and continuing through his senior year.

His internships included stints with the East Stroudsburg women's basketball team; Parkland High School and Pen Argyl High School, both in Pennsylvania; the Tennessee Smokies professional baseball team, Class AA minor league affiliate of the Chicago Cubs; and Lafayette College in Easton, PA, where he worked closely with the Leopards football team in season and also worked with athletes from all inseason sports in the Fall Semester.

He holds several profession-related certifications, including from the National Athletic Trainers Association.



# Catie Rose, ATC, Assistant Athletic Trainer

Catie Rose, who joined the NJIT staff as an assistant athletic trainer in the summer of 2016, earned her bachelor's degree,

majoring in Athletic Training and Exercise Science from Sacred Heart. She earned her master's of science in Kinesiology and Rehabilitation Science at University of Hawaii in August 2013.

Prior to her arrival at NJIT, she worked as the athletic trainer at Kalaheo High School in Kailua, Hawaii, providing treatment, rehabilitation and reconditioning of athletes injuries, in addition to offseason strength and conditioning workouts.

She has worked for the United State Tennis Association in Hawaii Pacific, Honolulu, Hawaii, Pac5 Athletics in Honolulu, Hawaii and for the WNBA Connecticut Sun in Uncasville, Connecticut.

As a student assistant at Sacred Heart University, she provided treatment for NCAA Division I football, men's basketball and men's lacrosse teams.

She holds several profession-related certifications, including from the National Athletic Trainers Association.

# Athletics



# Louis Rizio, MD, Team Physician

Dr. Rizio is a board certified orthopedic surgeon and is fellowship trained in the field of sports medicine. He is a graduate

of Rutgers and after earning his medical degree from the UMDNJ/New Jersey Medical School (recently reorganized and renamed Rutgers Biomedical and Health Sciences), Dr. Rizio completed his orthopaedic residency at Tufts University in Boston.

He then completed a sports medicine fellowship at the University of Miami. During his fellowship, he was assistant team physician of the Miami Dolphins, University of Miami Hurricanes, and the Florida Marlins.

Dr. Rizio, who specializes in sports-related injuries, practices at the Sports Medicine and Orthopaedic Center in Livingston, NJ. Prior to starting his own practice, Dr Rizio was the Chief of Sports Medicine at the NJ Medical School from 2000-2005. He currently is a professional, college, and high school team physician.

In 2013, Dr. Rizio was honored by the magazine New Jersey Monthly on its "Jersey Choice Top Doctors" list.

# STRENGTH AND CONDITIONING

There are many ways to make a team better and a vital path to improvement comes with the mantra "bigger, stronger, faster".

It's how teams get better from within by maximizing individual and team performance in competition. The Strength and Conditioning staff also works closely with the Athletic Training Staff in the areas of injury prevention and rehabilitation.

In the summer and fall of 2014, NJIT's Strength and Conditioning took new direction with the appointment of Bobby Fisk as Head Strength and Conditioning Coach and Drew Culp as Fisk's Assistant Coach.



# **Bobby Fisk, Head Strength & Conditioning Coach**

Bobby Fisk, who was a basketball player in his own college days and coached the sport after college,

comes to NJIT from Xavier University in Cincinnati, where he was assistant coach of strength and conditioning for the entire Musketeers' program, which competes in the Big East Conference.

Fisk, a native of Schenectady, NY, spent over two years at Hobart and William Smith Colleges in Geneva, NY, where, as head strength and conditioning coach, he worked with successful teams, including women's soccer (William Smith College), which won the 2013 NCAA Division III National Championship; football (Hobart), which advanced to the 2012 Division III national quarterfinals and the regional

finals in 2011 and 2013; and basketball, where Hobart reached the second round of the 2012 NCAA Tournament.

Moving to the Division I level with Xavier in 2013-14, Fisk worked with all 16 of the school's teams, with a primary assignment to women's basketball, men's and women's soccer, baseball, and men's and women's tennis.

He is a graduate of the State University of New York College at Oneonta (BS, Business Economics, 2008), Averett University of Danville, VA (MBA, 2010), and California University of Pennsylvania (MS in Exercise Science, Performance Enhancement & Injury Prevention, 2013).

As a student-athlete, Fisk was a men's basketball player at NCAA Division I UMBC in Baltimore for three years before transferring to Oneonta, where he was on the team for two years, serving as captain as a senior and earning All-State University of New York Athletic Conference honorable mention.

As a senior for Oneonta's Red Dragons, he finished 16th in the nation in Division III in 3-point shooting percentage (.441) and 22nd in 3-pointers made per game (3.2) as a senior at Oneonta.

After graduation from Oneonta, he entered coaching while pursuing his master's degree at Averett, serving that program as assistant men's basketball coach (two years) and head strength and conditioning coach (one year).

Having received his master's degree from Averett in December 2010, he returned home to the Schenectady area and worked April 2011 to July 2011 as assistant strength and conditioning coach at nearby Siena College and with the minor professional basketball Albany Legends (head strength and conditioning coach).

Fisk holds multiple certifications and professional memberships.



# **Drew Culp, Assistant Strength & Conditioning**

Drew Culp was named assistant strength and conditioning coach in September 2014.

Culp, who earned his bachelor's degree from Penn State University in 2010 and his master's degree from Penn State in 2012, most recently served as a volunteer assistant strength and conditioning coach at nearby Seton Hall prior to accepting his position with NJIT.

At Seton Hall, Culp worked with the school's Big East Conference men's and women's basketball teams, as well as with the men's soccer team.

Between college and coming to New Jersey, Culp worked at Velocity Sports Performance in Irvine, CA. He was a Sports Performance Coach and Assistant Sports Performance Director. Specifically, he was the Head Strength and Conditioning Coach for the El Toro High School football team and also assisted in training National Football League combine athletes. He also offered private training to athletes in a range of sports and age levels.

Drew Culp was a graduate assistant strength and conditioning coach at Penn State, working with the Nittany Lions football team for over a year through preseason 2012 and working with 11 Olympic Sports teams in his final semester.

He holds multiple certifications, including both strength and conditioning and first aid and CPR.

# Athletics



# A C A D E M I C E N R I C H M E N T Sandra Taylor, Director of The Learning Center

Sandra Taylor was appointed as Director of The Learning Center in late September 2014 after

serving as Interim Director for the previous 16 months.

She joined NJIT in January 2010 as Academic Advisor for Student-Athletes working in NJIT's Center for Academic and Personal Enrichment (CAPE), which has since been renamed as The Learning Center.

She mentored student-athletes in the areas of academic support, personal development, leadership, and community service. She was instrumental in bringing the Chi Alpha Sigma Honor Society for student-athletes to campus and has been individually certified from the N4A (National Association of Academic Advisors for Athletics) as an academic advisor for student-athletes.

In May 2013, she was elevated to Interim Director of CAPE and presided over its transition to the Learning Center in August of 2014. The Learning Center provides academic support to all students, mentoring and workshops, tutoring in areas outside of math and writing, and testing accommodations

for students with disabilities. She has served on NJIT's Strategic Planning, Academic Advising, Retention and Persistence, Customer Service, Student Satisfaction, and Athletic Oversight Committees.

Prior to joining NJIT, Taylor spent
17 years as a key member of the
Manhattan College Department
of Athletics. She earned both her
bachelor's degree in secondary
education and her master's degree in
special education from Manhattan
College and is working on her doctorate
in educational leadership at St. Mary's
University in Winona, MN.

Working in the athletics department at Manhattan, a founding member of the Metro Atlantic Athletic Conference, Taylor was Associate Director of Athletics and Senior Woman Administrator, having filled those posts from 1996 until joining NJIT in 2010,

For much of her time on the Manhattan staff (1995 to 2003), she was Chief Athletic Department Compliance Officer, with responsibility for Manhattan's adherence to NCAA Division I, MAAC and college regulations. She began her service at Manhattan as Athletic Department Ticket Manager, serving in that capacity from 1993 to 2003.

In her time at Manhattan, she served on numerous NCAA, conference and internal college committees, including service on the NCAA Division I Management Council from 2004 to 2007 and as chair of the NCAA Women's Lacrosse Committee from 2002 to 2006.

At the conference level, she chaired the MAAC Women's Basketball Committee from 1997 to 2009 and also served on four other sport committees, as well as on the MAAC Committee on Athletic Administration, with service as vice-chair in 2008-09.

Internally at Manhattan, her assignments included service on the Middle States Review in 2000 and on the NCAA Certification Committee.

Sandra and her husband, Ken, who is Associate Athletics Director/
Development and Marketing at
Monmouth University after many
years as Associate Commissioner at the
MAAC, reside in Monroe Township,
NJ, with their daughters, Katherine,
who was born in May 2004, and
Samantha, who was born in July 2009.



# Mike Spisto, Eligibility Certification Officer/Academic Advisor for **Athletics**

Mike Spisto moved to administration as NJIT's Eligibility Certification Office/

Academic

Adviser for Athletics in the Spring of 2013, working in the Center for Academic and Personal Enrichment (CAPE), now named The Learning Center.

For the previous five years, he was the top assistant coach on the men's basketball staff, working with head coach Jim Engles in an association that culminated with the Highlanders capturing the 2013 regular season championship of the Great West Conference.

In addition to 14 years college coaching-five at NJIT-he served as Director of Athletics at the State University of New York at Delhi in the two years before he joined Engles' coaching staff with the Highlanders.

He had two stints as head coach at SUNY at Delhi sandwiched around three years as a Division I assistant with Rider and Albany (NY). He began his coaching career with two years an assistant at his alma mater, Division III SUNY Oneonta.

At Delhi, which is also an alma mater, he was head coach from 1999 to 2001, left to become a Division I assistant and then returned for another two-year stint as head coach from 2004 to 2006 before becoming AD at Delhi.

His head coaching record in four years at SUNY Delhi was 86-31 and both stints included championships and coaching awards. His first Division I coaching assignment came at Rider University in 2001-02, where he worked alongside Jim Engles as an assistant when Rider captured its first-ever Metro Atlantic Athletic Conference regular season championship.

Heading to the University at Albany (NY), he helped recruit the team that would win back-to-back America East Conference championships.

Spisto's coaching career began at Oneonta State following his 1997 graduation. In addition to his bachelor's degree from Oneonta, he earned an associate's degree from SUNY Delhi, as well as an MSS from United States Sports Academy.

He played at both Delhi and Oneonta and was all-region twice at Delhi, where he is the career assists leader. At Oneonta he was captain as a senior after winning an ECAC title his junior year.

Mike and his wife, Katie-Lynn, reside in Staten Island, NY, with their young children: sons Michael (10) and Christopher (7), and daughter Alyssa (3).



# Brittany Vorndran, Academic Advisor for Student-Athletes

Brittany Vorndran. moved to administration as NIIT's Academic Advisor for Student-Athletes in

Fall 2015, working in The Learning Center.

For the previous three years, she was an assistant on the NJIT Athletic Training staff, working with women's soccer and men's volleyball teams.

She earned her bachelor's degree, majoring in athletic training, from Bridgewater (MA) State University in 2010 and was the school's 2008-09 Athletic Training Student of the Year. She earned her master's in Kinesiology at James Madison University in Harrisonburg, VA, in May 2012. At James Madison, she worked with the cross country, track and field, tennis and cheerleading teams.

Brittany resides with her fiancé Joe in Morristown, NJ.

# Athletics Facilities

# COMING IN FALL 2017— THE NJIT WELLNESS AND EVENTS CENTER


NJIT hosted a groundbreaking ceremony on Thursday, November 12 for the Wellness and Events Center (WEC), a sleek new building that has the promise to become the social centerpiece of a revamped campus.

The Wellness and Events Center (WEC) is a \$102 million building that will be constructed on the site of the current Lubetkin Field at Mal Simon Stadium athletic field. WEC will extend across the length of the field, which will later be rebuilt on the north side of the building. The construction of WEC, which began after the groundbreaking, will be finished in the fall of 2017.

The WEC will accommodate the rapid growth of the school's athletic department, student body, and campus community. In addition to a number of conference, academic, and community facilities, the building will house a first-class basketball arena, natatorium, locker rooms, indoor track, concessions, suites, offices, and a fitness center.

The 3,500 seat basketball arena will compare favorably with many Division I mid-major facilities throughout the country, allowing NJIT to continue to grow their men's and women's basketball programs.





WEC will have many amenities, just some of which include:

- · A 25-meter swimming pool with diving area
- A fitness center with cardio equipment and weights
- · Lounges, study areas and multipurpose rooms
- · An indoor 10,000 square feet turf space
- Two practice courts for intramural and intercollegiate sports
- A running track that will encircle the concourse of the firstfloor arena
- The arena will seat 3,500 people, but the bleachers are designed to retract, allowing the floor space in the arena to triple in size.
- The expanded floor space will host campus events and professional conferences

- An inside path on the first floor will allow students to walk from the subway and other areas on Lock Street to the main campus quad
- A 30-foot-wide promenade between Tiernan Hall
- The outside steps and the open space on WEC's northside are designed for students to sit comfortably
- WEC will be three stories high and its north side will be all windows, through which natural light will flood into the building. The tall windows will overlook the new athletic field.

# Athletics Facilities



With construction underway on-campus for the new Wellness and Events Center, which is scheduled to open in Fall 2017, the New Jersey Institute of Technology soccer and men's lacrosse teams play home games and practice in a combination of facilities off campus.

The on-campus facilities include the Estelle and Zoom Fleisher Athletic Center for indoor sports. In addition, NJIT in 2011 opened is the Naimoli Family Athletic and Recreational Facility, a multi-purpose indoor facility on the site of the former outdoor tennis courts.

Off-campus venues include Bears and Eagles Riverfront
Stadium, a professional minor league stadium that is the home
of NJIT baseball; the Prudential Center, home of the NHL Devils,
which has hosted selected NJIT basketball games; and, Branch
Brook Park in Newark and Van Cortlandt Park in the Bronx,
home sites for NJIT cross country. All except for Van Cortlandt
Park are less than two miles from the NJIT campus.

## KEAN UNIVERSITY— EAST CAMPUS FACILITY

The new Wellness and Events Center is just another example of NJIT's commitment to building and expanding their athletic facilities in order to compete at the highest level. Until its completion in Fall 2017, the NJIT men's and women's soccer home field for the 2016 season will be in Union, NJ, on the campus of Kean University – East Campus Facility.

The East Campus Facility on the campus of Kean University has been the long-time home for the Kean's men's and women's soccer programs.

The facility, a grass stadium, has two practice fields and a 1,200 seat capacity at the East Campus.

Lubetkin Field at Mal Simon Stadium, the home of the NJIT Highlanders through Fall 2015 served as the host site for the first Great West Conference women's soccer tournament in November 2009 and previously, NJIT hosted the three-day ECAC Division II women's soccer championship tournament..



# ESTELLE AND ZOOM FLEISHER ATHLETIC CENTER

The NJIT men's and women's basketball teams and men's and women's volleyball teams play their home games in the Fleisher Athletic Center gymnasium, while the swimming and diving team competes and practices in building's pool. The Fleisher Center also houses intercollegiate fencing, as well as all athletic department offices, varsity and general weight and fitness rooms, and the athletic training room.

In the summer of 2006, the gym underwent renovation to include installation of a new floor and baskets, new lighting, new sound system and new scoreboards, along with entirely new seating for approximately 1,500 spectators after the

first phase of renovation. The back bay 'C gym' can be sectioned off from the main competition floor, making the facility useful for intramurals, physical education classes and campus recreation time, while being able to host multiple simultaneous events.

A six-lane swimming pool in Fleisher Athletic Center is home to the NJIT swimming team. Fencing has its own area on the second floor of the building.

In addition to all athletic department offices, the Fleisher Athletic Center also houses the sports medicine staff in the Athletic Training Room and the varsity weight room, supervised by the head strength and condition coach. The building's third floor is home to a fitness center, which is open for use by all students and staff.

# Athletics Facilities



# BRANCH BROOK PARK AND VAN CORTLANDT PARK

A hallmark of the NJIT cross country program under veteran coach Al Alonso is its ability to host cross country competition that have made Highlander-sponsored races a popular destination for schools from throughout the New York/New Jersey area.

In 2009, NJIT hosted the Great West Conference championships at Van Cortlandt Park in the Bronx, and the course, which is home to some of the most prestigious events in the sport, is also the home venue for other annual NJIT-hosted races. Branch Brook Park, which is a public park of Essex County, reaches into several towns, including Newark, with the park entrance less than a mile from the NJIT campus.

# THE NAIMOLI FAMILY ATHLETIC & RECREATION FACILITY

Opened in 2011, the facility is approximately 25,600 square feet. The Naimoli Family Center will be a multi-purpose space for athletics, community recreation, and gatherings involving large numbers of people.

Built on top of the old outdoor tennis courts adjoining the Fleisher Athletic Center, construction of this new building has been made possible, in part, by a generous gift from Vincent Naimoli '62, Chairman and CEO of Anchor Industries International and Chairman Emeritus/Founder of the Tampa Bay Rays major league baseball team.

The facility houses courts for tennis and is available for other athletic and recreational activities, including practice for basketball and volleyball. It is heated and air conditioned, with flooring appropriate for the intended athletics and recreational activities.

Its indoor tennis courts offer vital year round practice and playing opportunities for NJIT's intercollegiate tennis teams, which have been consistently successful in the transition to Division I. In 2011, the women's tennis team became NJIT's first conference championship team in the Division I era.

## TRACK FACILITIES

The NJIT men's and women's indoor track & field team trains at the Jersey City Armory which is home to a 6-lane indoor 200m track while the outdoor track & field team trains at the Nat Turner Park 6-lane outdoor 400m track.



NJIT Athletics Weight Room at Estelle and Zoom Fleisher Athletic Center



### RED BULL ARENA

Located in Harrison, NJ, just across the Passaic River from Newark and less than three miles from the NJIT campus, the new home of the New York Red Bulls (opened in March 2010) sets the standard for soccer venues across North America.

The state-of-the-art soccer-specific facility is a major component of a multi-billion dollar development.

Red Bull Arena has a number of key design elements which give its seating bowl a close-to-the-action feeling and the unique stadium roof design extends from its leading edge over the entire seating bowl and then curve down to the concourse.

The overall seating capacity for soccer is 25,000, including 30 luxury suites (20 lower level and 10 upper level) and 1,116 club seats. Other amenities include three stadium clubs and two retail outlets.



## BEARS AND EAGLES RIVERFRONT STADIUM

Bears and Eagles Riverfront Stadium, the \$30 million state-of-theart home of professional baseball and, since 2004, the home of NJIT Highlanders baseball, officially opened to the public on July 16, 1999. With a seating capacity of 6,200, "The Den" affords fans an up-close view of the action. The ballpark also has 20 luxury suites, a picnic area, a party deck, a concert stage situated behind the outfield wall and a major league-caliber press box.

In December 2005, NJIT and the Bears held a joint press conference to herald a new partnership that includes a 10-year deal that extends Bears and Eagles Riverfront Stadium as the home of NJIT Highlanders baseball.

# **NJIT and the Atlantic Sun Conference**



July 1, 2015 will go down as one of the most important days in the history of athletics at New Jersey Institute of Technology.

On that day, NJIT formally became a full member of the Atlantic Sun Conference, giving a Division I conference home to 14 of the 19 Highlander intercollegiate sports. For NJIT, which began the transition to NCAA Division I in 2003-04, becoming a championship-eligible member of the NCAA's highest level on September 1, 2009, membership in the A-Sun offers the University's student-athletes the full Division I experience for the first time.

#### About the Atlantic Sun Conference

For 37 years, the Atlantic Sun Conference has supported its member institutions in providing intercollegiate athletics programs committed to Building Winners for Life. The A-Sun meets it mission by maintaining the highest standards in academic and athletic achievement, creating a balance between student and athlete. Adding an emphasis on sportsmanship in the competitive arena and fostering leadership opportunities through community service, the A-Sun, its member institutions and its student-athletes aim for an overall educational experience that is successful in Building Winners for Life.

The 2014-15 season was another bright spot for the A-Sun for a number of reasons, as the conference and its member institutions celebrated record levels of excellence both on and off the field:

#### BUILDING

The student-athletes of the A-Sun consistently achieve academic accolades at all levels...

- Three institutions set record highs in the 2014-15 A-Sun All-Academic honors. More than 68 percent of the student-athletes in the A-Sun posted a 3.0 grade point average or better, setting a new A-Sun record, including the nearly 86 percent of Lipscomb student-athletes honored as the Bisons claimed the league Academic Trophy for the second-straight year.
- For the sixth-consecutive year more than 60 percent of the A-Sun's teams were honored, a first for the conference. Also, for the third straight year at least three institutions recorded new highs in their final percentages of student-athletes honored academically.
- In addition to the institutional highs in the A-Sun All-Academic honors, a total of eight sports also recorded percentage highs and

- four sports also turned in totals of at least 80 percent of the teams recording a 3.0 GPA or better.
- Eleven total Atlantic Sun Conference male and female soccer programs received Team Academic honors from the NSCAA, and seven of eight A-Sun women's soccer teams were recognized by the NSCAA.
- A total of eleven A-Sun student athletes were honored with Capital
  One Academic All-District honors, with USC Upstate men's soccer
  player Marvin Schmiege earning All-American accolades based on
  his performance on and off the pitch.

#### WINNERS

... while performing at a high level in the competitive arena ...

- Three men's basketball teams earned invitations to postseason play
  with North Florida in the NCAA, while FGCU and USC Upstate
  both earned spots in the CIT. For the seventh-straight season, the
  conference earned a postseason victory as the Spartans defeated
  James Madison, 73-72 in the opening round.
- Ty Greene (USC Upstate) capped an exceptional career earning Player of the Year honors in the A-Sun, as well as national recognition by capturing the Lou Henson Award as the National Mid-Major Player of the Year.
- The 2015 A-Sun Men's Basketball Championship Final drew in a conference record 6,155 fans.
- FGCU women's basketball spent six weeks in the national rankings, en route to conference record-tying seventh seed in the NCAA Tournament. The Eagles posted the league's first women's basketball tournament victory since 1998 with a 75-67 opening round victory against Oklahoma State.
- Every A-Sun conference basketball game was aired on the ESPN family of networks. The Atlantic Sun accounted for 20 percent of ESPN3's college basketball inventory.
- USC Upstate softball advanced to the NCAA tournament for the third consecutive year, picking up a win against Fairfield. It marked the sixth consecutive time an A-Sun team has won an NCAA Regional match up.
- FGCU women's soccer hosted Auburn in the 2014 NCAA
   Tournament, marking the first time in school history an NCAA
   Championship event took place on campus and the first time an
   A-Sun women's soccer team hosted a tournament contest.
- For the first time in conference history two A-Sun Volleyball teams were awarded spots in the NCAA Tournament field of 64 with Jacksonville receiving the automatic bid and Lipscomb earning the league's first at large selection.

## Atlantic Sun Conference 3370 Vineville Avenue, Suit 108-B Macon, GA 31204-0790

Phone 478-474-3394 Fax 478-474-4272

Home page www.Atlantic Sun.org

Commissioner: Ted Gumbart

Associate Commissioner, Administration: Meredith Eaker

Associate Commissioner, Operations: John Roberts

Associate Commissioner, Compliance Mike Hagen

Assistant Commissioner, Media Relations:Patrick McCoy

Director of Business Services: Pat Bush

Director of Public Relations: Craig Threlkeld

Director of Championships: Keith Hendrix

Director of Media Relations: Johannes Schneider

Director of Broadcast Services: Olivia Walter

Assistant Director, Media Relations: Wilder Treadway

Executive Assistant, Office Manager: Melody Battle

- Men's golf sent a record-tying four teams to the NCAA Regionals, giving the conference at least two teams in Regional play for eightstraight years.
- FGCU men's tennis head coach CJ Weber was named the Wilson/ Intercollegiate Tennis Association Southeast Region Coach of the Year.
- North Florida's Donnie Dewees was selected in the second round by the Chicago Cubs, giving the A-Sun three players in the last three years selected in the first two rounds of the MLB First Year Player Draft (Max Pentecost, 2014 and Chris Anderson, 2013)

#### FOR LIFE!

...and preparing themselves to become valuable members of their community

- A total of 14 Atlantic Sun Conference teams posted perfect scores for the 2013-14 academic year and 98 percent cleared the NCAA's standard benchmark in the NCAA's 11th annual Academic Progress Rate report. A total of 67 A-Sun teams met or exceeded the most recent four-year Division I APR of 978. Additionally, 69 A-Sun teams in the 2013-14 measure posted at or above their sport-specific averages.
- The A-Sun also had 14 teams recognized by the NCAA for earning Public Recognition Awards, based on their most recent multi-year APR. These awards are given each year to teams with APRs in the top 10 percent in each sport. The A-Sun recorded at least 13 teams

for the fourth straight year, and for the seventh consecutive year the A-Sun has had at least 10 teams earn the award. The A-Sun has totaled 124 Public Recognition Awards since they first were awarded in 2004-05.

- Jacksonville pitcher Brian Holcomb, a 17 year U.S. Navy veteran and wounded warrior, earned his first collegiate start at the age of 34 in 2015.
- The second annual A-Sun Winners for Life Team honored studentathletes from each of the eight member institutions who best
  represent the A-Sun's commitment to "Building Winners for Life."
  Those student-athletes maintain the highest standards in academic
  and athletic achievement; represent a true balance between student
  and athlete; exhibit and promote sportsmanship in the competitive
  experience; and exhibit leadership through community service onand off-campus and at home.
- For the second consecutive year, seven Atlantic Sun Conference member institutions were named to the 2014 President's Higher Education Community Service Honor Roll, one with distinction.

The Atlantic Sun Conference is a NCAA Division I league with eight member institutions committed to Building Winners for Life. The A-Sun meets the challenge of maintaining the highest standards in academic and athletic achievement with a true balance between student and athlete. Headquartered in Macon, Ga., the A-Sun footprint reaches into seven of the top 50 media markets in the nation. The A-Sun includes a blend of the most prestigious and dynamic private and public institutions in the region: Florida Gulf Coast University, Jacksonville University, Kennesaw State University, Lipscomb University, New Jersey Institute of Technology, University of North Florida, University of South Carolina Upstate and Stetson University.

## STEVE LANPHER

#### **Head Coach**



Named to lead the NJIT women's basketball program in July of 2012, Steve Lanpher led the team to its first conference championship when the Highlanders captured the Great West Conference Tournament title on March 16, 2013 in Chicago.

In guiding his first Highlander team in 2012-13, Lanpher got NJIT to peak at precisely the right time, as the squad won its last 5 games and 8 of the last 9.

Included in the closing burst were wins in the GWC Tournament over Texas-Pan American in the semifinals and then over regular season champ Utah Valley in the title game.

A common thread in the two tournament wins—defense, as the Highlanders scored exactly 52 points in each contest, but held UTPA and UVU to 42 points apiece. With senior Rayven Johnson, the tournament MVP, scoring 20 points and pulling down an NJIT DI-record 18 rebounds, the Highlanders held Utah Valley, an explosive team, to 10-for-50 shooting from the field. GWC Player of the Year Sammie Jensen of UVU managed just 2 points on 2-for-13 shooting.

Winning with defense was a goal of Lanpher's and in his team's 16 wins just one opponent topped 64 points (Texas-Pan American scored 75 in an overtime loss to NJIT).

The GWC title was the first at any level for NJIT women's basketball, which began Division III competition in 1986-87 and experienced a measure of success, but no championships, in the latter years of its Division II era, which ended in 2005-06.

In Lanpher's second season, with the go-to player Rayven Johnson having taken her game to pro ball in Germany, the Highlanders faced a rebuilding season and sustained eight losses by 7 points or less. Still, they won three in a row beginning February 17 before falling in the finale at Hofstra.

NJIT won the last four of six contests of the 2014-15 season finishing with a 12-17 overall mark, including a program-first

victory at Conference USA opponent Florida Atlantic.

NJIT, in its first season competing in the Atlantic Sun Conference, concludes the 2015-16 season with a 4-26 mark and 1-13 in the conference. NJIT made history on February 4, when the Highlanders defeated Lipscomb for the programs first-ever win in ASUN competition.

When he took over at NJIT, the personable Lanpher already was a veteran of nearly 20 years coaching girls and women's basketball, having most recently been the women's basketball associate head coach at the University of Massachusetts when he got the call to lead the Highlander program.

Lanpher (pronounced Lan-FEER), who has been a head coach at the high school, junior college and at the four-year college level in NCAA Division III, has seven years experience as either an assistant coach or associate head coach at the NCAA Division I level.

In 2006, he became an assistant coach at the University of Vermont, beginning a six-year association with head coach Sharon Dawley, who promoted him to associate head coach for his last two years at Vermont and hired him as associate head coach at UMass, when she was named head coach there in 2010.

Vermont's combined record in Lanpher's four years on the staff there was 91-40. In his second year with the Catamounts, they finished 24-9 and advanced to the second round of the Women's National Invitation Tournament in postseason. The next two years, they were America East Conference champions, reaching the NCAA Division I Tournament in both 2009 and 2010. The 2009 team finished 21-12 and the 2010 team was 27-7, including a win in the first round of the NCAAs.

At UMass, Lanpher assisted Coach Dawley in the first two years of work toward building a championship-quality program in the rugged Atlantic 10 Conference.

"Steve is a great guy and I'm going to miss him and his family," said Dawley, the UMass head coach of her former top assistant. "I'm thrilled that he's getting this opportunity to take over his own program. He's passionate about basketball and developing great relationships with the student-athletes. He's passionate about them excelling in the classroom, as well as on the basketball court."

A 1987 graduate of College of St. Joseph in Rutland, VT, with a

bachelor's degree and a master's degree three years later, Lanpher began his coaching career with a three-year stint as head girls basketball coach at West Rutland High School. He returned to the College of St. Joseph as women's basketball coach in 1993-94, before serving in the United States Army as a Ranger in the First Ranger Battalion in Savannah, GA.

Returning to civilian life, he was the head coach of a startup women's junior college program at Dean College in Massachusetts, where he was Region XXI Coach of the Year in 1998. From Dean, he moved to Pratt Community College in Kansas, where he led the team to 18 wins in his second year, a 10-win improvement over the first year.

Entering the Division I college ranks for the first time in 2001 as an assistant coach at Lamar University in Texas, he spent a year there before returning to Vermont as head coach at Division III Norwich University, where his four-year mark was 93-28. The records in the last two of his four years at Norwich were 25-4 in 2004-05 and 25-5 in 2005-06. At Norwich, he was a finalist for New England Coach of

the Year and was conference co-Coach of the Year, with his team leading the nation in scoring defense one year and advancing to the second round of the Division III national tournament.

In naming Lanpher to lead the fortunes of NJIT women's basketball, Lenny Kaplan, the Director of Athletics, cited the coach's background. "We were looking for someone who had been a part of multiple successful programs," said Kaplan. "Steve's head coaching experience, particularly at Norwich, combined with his work at Vermont and UMass helped make him a great fit for us. We look forward to his guiding our program toward new levels of success in Division I."

Said Lanpher, the new coach of the Highlanders: "I am both humbled and honored to be selected as the next women's basketball coach at NJIT. I would like to thank President (Dr. Joel) Bloom, (Vice President) Dr. (Jack) Gentul, the entire search committee, and especially Lenny Kaplan for the faith and trust they have shown me. I am extremely excited about leading the women's basketball program to greater heights, both on and off the floor. I will work tirelessly to make our program one of honor, pride and respect and a source of pride for the entire NJIT community."



## BOB DUBINA

#### **Assistant Coach**



Lifelong New Jersey resident Bob Dubina joined the NJIT coaching staff as an assistant coach of women's basketball in May 2016.

Dubina comes to NJIT immediately after a successful run as the head coach of Brookdale Community College in Lincroft, NJ. His record as head coach at Brookdale from 2011-16 was 115 wins and 37 losses, including 20-11 in 2015-16.

"I am excited that Bob has joined our staff at NJIT," said Lanpher. "He brings a tremendous amount of experience to our staff as he has coached in New Jersey at both the high school and collegiate levels for several years.

"Bob is well-respected in the metropolitan area and has established strong ties that should bolster our recruiting efforts."

Brookdale Community College competes in Region XIX of the National Junior College Athletic Association (NJCAA) and the Jersey Blues were a perennial championship contender under Dubina's leadership.

The best season for Brookdale under Dubina's leadership came in 2013-14, when the team finished 31-3, winning the Region XIX championship and advancing to take third place in the NJCAA national Division 3 championship tournament. The Jersey Blues lost their first two games that season and then won 30 in a row before falling in the national semifinals.

Dubina, who was honored as Region XIX Coach of the Year in 2013-14, coached one All-America and nine all-region players in his tenure at Brookdale.

Born in North Arlington and raised in Hazlet, Bob Dubina has been coaching for nearly 20 years, beginning with AAU teams in 1997.

Before taking on the head coach's job with Brookdale, he was girls basketball coach at Allentown (NJ) High School and also coached two years as an assistant at Georgian Court, an NCAA Division II program.

He is a graduate of both Brookdale and Monmouth University (2004; interdisciplinary studies with a concentration in political science and history).

He resides in Cliffwood, NJ.

## LIZ FLOOKS

#### **Assistant Coach**



Liz Flooks, who spent 2015-16 as Director of Basketball Operations for NJIT women's basketball, has been promoted to assistant coach in June 2016.

"I am excited to be able to promote Coach Flooks to assistant coach," commented Lanpher, who is entering his fifth season as NJIT's head women's basketball coach. "She has worked tirelessly in her capacity this past year and because of her passion and positive coaching style, she has been afforded this opportunity. Liz

is a special person and has all the traits to become a successful coach in our profession."

Flooks first joined the NJIT women's basketball staff in the summer of 2015 after working as an assistant coach at NCAA Division II program Pittsburgh-Johnstown from 2013 through 2015.

A native of White Plains, NY, Flooks was a four-year starter and three-year captain in women's basketball for Niagara University in Niagara Falls, NY, on the basketball court, where she was a four-year starter and three-year captain.

Flooks received her Bachelor of Arts from Niagara in May 2011 and her master's in May 2015 from Liberty University.

Honored by the Metro Atlantic Athletic Conference (MAAC) after all four of her college seasons, Flooks completed her four-year career with 1,210 points, becoming the 21st member of the Purple Eagles 1,000-point club.

She was on the MAAC All-Rookie team as a freshman and made the allconference third team following her sophomore and senior seasons, while earning second-team All-MAAC as a junior.

As a sophomore, she finished the season ranked 23rd in NCAA Division I in free-throw percentage at 85.3 percent and she also made 171 3-point baskets in her career.

As a senior, Flooks led Niagara in scoring (10.7 ppg), rebounding (5.1 rpg), three-point field goal percentage (32.4) and free-throw percentage (85.2).

Flooks, a 1,000-point scorer at White Plains (NY) High School, she coached her high school alma mater girls' team in 2012-13 before heading to the college coaching ranks at Pitt-Johnstown.

## RAYVEN JOHNSON

### **Assistant Coach**



Rayven Johnson, who led NJIT to the Women's Basketball Championship of the Great West Conference in her final college game in 2013, played professionally for three seasons (2013-2016) in Hannover, Germany with TK Hannover.

"I am extremely excited to have Rayven return to NJIT as an assistant coach," added Lanpher. "As a player, Rayven was one of our most respected and coveted student- athletes. I look forward to her bringing her same work ethic and passion that she showed as a player to the coaching staff."

TK Hanover, who plays in the 2nd German Basketball North Division, captured the league title in 2015-16, defeating Wolfenbuettel, 64-58, will compete in the 1st German Basketball North Division in 2016-17.

Johnson, who hails from Rahway, NJ, and graduated from Bloomfield Tech before coming to NJIT, led Hannover in 2013-14 in scoring (19 ppg), free throws made (145) and field goals made (131), while ranking second on the team in rebounding (7.6 rpg).

The website Eurobasket.com named her to its all German 2.Bundesliga (national league) North 2nd team and German 2.Bundesliga (national league) North All-Imports team following the 2013-14 season.

Johnson was named 2013 Great West Conference Tournament Most Valuable Player following NJIT's title win, completing her college career with 1,248 points (second all-time in NJIT's Division I era and fourth overall for a program that competed in Division II and Division III before moving to the NCAA's top level in 2006-07).

Her 852 career rebounds are tops in the Division I era and second overall.



# 2016-17 Roster

## NUMERICAL ROSTER

NO.	NAME	YR.	HT.	POS.	HOMETOWN/HIGH SCHOOL (LAST SCHOOL)
0	Amber Morgan	Fr.	5-5	G	Indianapolis, IN / Lawrence North
1	Alana Dudley	Sr.	5-9	G	Whippany, NJ / Whippany Park
3	Tracey Brereton	Fr.	5-9	G	Aberdeen, NJ / Matawan Regional
11	Jordan Ireland	So.	5-7	G	Garnet Valley, PA / Garnet Valley High School
12	Taj Lewis	Jr.	5-10	G/F	Springfield, MA / Longmeadow HS (Roxbury CC)
13	Kelly Guarino	R-So.	5-7	G	Thiells, NY / Albertus Magnus
14	Ruta Vetra	Sr.	6-0	G	Jurmala, Latvia / Our Lady of Mercy Academy
15	Amarri Trueheart	R-Fr.	5-3	PG	Cheltenham, PA / Cheltenham (UAlbany)
20	Danielle Tunstall	Fr.	5-11	Ģ	Willingboro, NJ / Life Center Academy (Burlington, NJ)
21	Maria Ruban	Jr.	6-5	C	Kiev, Ukraine / Our Lady of Mercy Academy
22	Tatianna Torres	R-So.	5-10	G	Arlington, VA / Thomas A. Edison High School
23	Jillian Libby	R-Fr.	5-11	F	South Portland, ME / Cheverus High School
24	Camerin Spahn	Sr.	6-0	G	Freehold, NJ / Freehold
25	Hakilah Hudson	Fr.	5-9	G/F	Richmond, VA / Henrico
34	Leah Horton	Sr.	6-1	F	Macungie, PA / Emmaus (Temple)

## ALPHABETICAL ROSTER

NO.	NAME	YR.	HT.	POS.	HOMETOWN/HIGH SCHOOL (LAST SCHOOL)
3	Tracey Brereton	Fr.	5-9	G	Aberdeen, NJ / Matawan Regional
1	Alana Dudley	Sr.	5-9	G	Whippany, NJ / Whippany Park
13	Kelly Guarino	R-So.	5-7	G	Thiells, NY / Albertus Magnus
34	Leah Horton	Sr.	6-1	F	Macungie, PA / Emmaus (Temple)
25	Hakilah Hudson	Fr.	5-9	G/F	Richmond, VA / Henrico
11	Jordan Ireland	So.	5-7	G	Garnet Valley, PA / Garnet Valley High School
12	Taj Lewis	Jr.	5-10	G/F	Springfield, MA / Longmeadow HS (Roxbury CC)
23	Jillian Libby	R-Fr.	5-11	F	South Portland, ME / Cheverus High School
0	Amber Morgan	Fr.	5-5	G	Indianapolis, IN / Lawrence North
21	Maria Ruban	Jr.	6-5	C	Kiev, Ukraine / Our Lady of Mercy Academy
24	Camerin Spahn	Sr.	6-0	G	Freehold, NJ / Freehold
15	Amarri Trueheart	R-Fr.	5-3	PG	Cheltenham, PA / Cheltenham (UAlbany)
22	Tatianna Torres	R-So.	5-10	G	Arlington, VA / Thomas A. Edison High School
20	Danielle Tunstall	Fr.	5-11	G	Willingboro, NJ / Life Center Academy (Burlington, NJ)
14	Ruta Vetra	Sr.	6-0	G	Jurmala, Latvia / Our Lady of Mercy Academy

# 2015-16 Statistics & Results

RECORD:	OVERALL	HOME	AWAY	NEUTRAL
ALL GAMES	4-26	3-12	1-14	0-0
CONFERENCE	1-13	1-6	0-7	0-0
NON-CONFERENCE	3-13	2-6	1-7	0-0

					Total		3-Poir	nt	F-Thro	w		Rebou	unds									
##	Player	gp-gs	min	avg	fg-fga	fg%	3fg-fga	3fg%	ft-fta	ft%	off	def	tot	avg	pf	dq	a	to	blk	stl	pts	avg
13	GUARINO, Kelly	29-29	750	25.9	78-222	.351	62-175	.354	19-26	.731	1	51	52	1.8	62	0	29	38	3	23	237	8.2
34	HORTON, Leah	21-16	530	25.2	87-201	.433	0-0	.000	50-74	.676	43	116	159	7.6	55	2	13	59	15	23	224	10.7
01	DUDLEY, Alana	29-29	990	34.1	78-218	.358	22-78	.282	35-46	.761	9	64	73	2.5	56	0	90	78	8	38	213	7.3
10	GRANDISON, Ronni	29-26	737	25.4	73-215	.340	1-10	.100	29-35	.829	30	72	102	3.5	69	2	32	75	4	16	176	6.1
12	DUDLEY, Olivia	28-17	702	25.1	64-188	.340	26-83	.313	13-20	.650	9	44	53	1.9	57	1	65	57	6	17	167	6.0
24	SPAHN, Camerin	28-24	721	25.8	65-165	.394	11-38	.289	22-39	.564	39	67	106	3.8	65	1	43	42	14	23	163	5.8
22	TORRES, Tatianna	24-1	294	12.3	38-110	.345	2-9	.222	16-24	.667	19	40	59	2.5	32	0	17	22	1	11	94	3.9
21	RUBAN, Maria	26-2	295	11.3	24-63	.381	0-0	.000	14-20	.700	20	63	83	3.2	30	1	9	21	12	3	62	2.4
25	PICARD, Bianca	18-1	247	13.7	17-53	.321	10-32	.313	3-4	.750	0	22	22	1.2	8	0	15	14	1	11	47	2.6
00	DIAZ, Kayla	21-0	200	9.5	14-51	.275	11-42	.262	4-4	1.000	0	16	16	0.8	8	0	13	29	0	9	43	2.0
14	VETRA, Ruta	19-5	373	19.6	14-60	.233	0-7	.000	8-13	.615	14	59	73	3.8	33	1	14	27	8	5	36	1.9
11	IRELAND, Jordan	25-0	206	8.2	8-39	.205	6-20	.300	6-8	.750	5	11	16	0.6	8	0	9	14	0	9	28	1.1
03	CARTER, Ciani	3-0	5	1.7	1-5	.200	1-3	.333	0-0	.000	0	0	0	0.0	1	0	1	0	0	0	3	1.0
	Team										58	76	134		1			17				
	Total	30	6050		561-1590	.353	152-497	.306	219-313	.700	247	701	948	31.6	485	8	350	493	72	188	1493	49.8
	Opponents	30	6050		700-1730	.405	207-691	.300	316-454	.696	384	813	1197	39.9	401	-	431	432	110	258	1923	64.1

TEAM STATISTICS			NJ	IT	C	PP			Date	Opponent		Score	Att.
SCORING			149	93	1	923			11-16-15	at Binghamton	L	50-54	1374
Points per game			49	.8	6	64.1			11/19/15	LEHIGH	L	47-75	606
Scoring margin			-14	.3					11/22/15	at Marshall	L	50-63	384
FIELD GOALS-ATT		5	61-159	90	700-1	730			11/24/15	ST. JOSEPH'S BK	W	78-41	355
Field goal pct			.35	53		405			11/28/15	COLLEGE OF ST. JOSEPH'S (VT)	W	71-50	300
3 POINT FG-ATT			152-49	97	207-	691			12/2/15	at Wagner	L	53-76	0
3-point FG pct			.30	)6		300			12/05/15	at Virginia	L	54-81	3268
3-pt FG made per game	9		5	.1		6.9			12/9/15	at LIU Brooklyn	W	53-44	150
FREE THROWS-ATT			219-31	13	316-	454			12/11/15	ARMY WEST POINT	L	35-71	423
Free throw pct			.70	00		696			12/20/15	VERMONT	L	46-54	0
F-Throws made per gar	ne		7	.3	1	10.5			12/22/15	NORTH DAKOTA STATE	L	59-64	332
REBOUNDS			94	18	1	197			12/28/15	at Minnesota	L	50-83	2772
Rebounds per game			31	.6	3	39.9			12/31/15	DARTMOUTH	L	39-46	400
Rebounding margin			-8	.3					1/4/16	BROWN	L	49-74	202
ASSISTS			35	50		431		*	1/9/16	USC UPSTATE	L	41-58	200
Assists per game			11	.7	1	14.4			1/11/16	at Columbia	L	52-72	236
TURNOVERS			49	93	-	432		*	1/16/16	at Stetson	L	55-60	316
Turnovers per game			16	.4	1	14.4		*	1/18/16	at FGCU	L	37-70	1482
Turnover margin			-2	.0					1/22/16	NORTH FLORIDA	Ĺ	51-68	222
Assist/turnover ratio			0.7		1.0			*	1/26/16	JACKSONVILLE	L	36-65	335
STEALS			18	38	3	258		*	1/30/16	at Kennesaw State	Ĺ	48-64	755
Steals per game			6	.3		8.6		*	2/4/16	LIPSCOMB	w	61-51	355
BLOCKS			7	72		110		*	2/6/16	KENNESAW STATE	Lo2	77-82	275
Blocks per game			2	.4		3.7		*	02/10/16	at Lipscomb	L	49-63	44
ATTENDANCE			490	)5	12	666		*	2/13/16	FGCU	1	32-53	500
Home games-Avg/Game			15-32	27	15-	844		*	2/15/16	STETSON	ī	56-74	400
Neutral site-Avg/Game		12.70			0-0				2/20/16	at Jacksonville	L	37-68	152
								*	02/22/16	at North Florida	ī	49-72	281
Score by Periods	1st	2nd	3rd	4th	OT	OT2	Totals	*	02/27/16	at USC Upstate	ī	47-67	168
NJIT	338	369	388	375	13	10	1493		3/4/16	at FGCU	ī	31-60	1284
Opponents	494	449	496	456	13	15	1923		A.C		-		

<sup>\* -</sup> Conference game



# **ALANA DUDLEY**

1

SR | G | 5-9 | Whippany, NJ | Whippany Park

2015-16: Started every contest but one (29). ...averaging 7.3 ppg (3rd on the team; 30th in A-Sun) and 34.1 minutes (4th in A-Sun)....The junior has 90 assists (1st on team; 4th in the A-Sun) on the season, which ranks fourth all-time at NJIT in the Division I era (first season 2006-07) and has at least one assist in 28 of NJIT's 30 games. ...Career-best 9 assists vs. Lipscomb in NJIT's first A-Sun victory. ... defensively, Alana has combined for one steal in 21 out of 28 contests, including season-high 4 at LIU Brooklyn. ...Dudley has 36 steals on the season, ranking t-12th in the A-Sun ... The juniors assist/turnover ratio is 5th in the A-Sun (29 G, 90A, 78TO, 1.2 ratio).

**2014–15:** True point guard with a good vision of the court to go along with her quick speed and ball handling skills. ...one of four players to play in every game (29), including 12 starts. ... averaged 7.2ppg and ranked third on the team in three-pointers made (27). ... scored in double-figure eight times with a career-high 16 points vs. North Dakota State on November 29 in the Florida Atlantic Thanksgiving Tournament.

**2013-14:** Played in all 29 games, with 3 starts, the first at South Dakota State (December 2. ... Averaged 5.7ppg. ... Scored season-high 14 at Howard - 6-for-9 from the field and 2-for-2 from downtown. ... Scored the game-winning basket at LIU-Brooklyn with :00.2 remaining on the clock. ... Sank 30 3-pointers to rank second on the team (recorded career-high 3 three-pointers vs. VCU December 28).

**Prior to NJIT:** Point guard, was a 1,000-point scorer at Whippany Park High School and led the Wildcats to an 18-9 overall record, earning All-Daily Record first-team honors, All-Morris and All-Group 1 second-team accolades in her senior year. ... As a senior, she averaged 18.6ppg, 2.2rpg, 2.5apg and 2.2spg while registering 503 points. She finished with 1,096 career points, becoming the 11th player at Whippany Park HS to reach the 1,000-point milestone.

**Personal:** Alana Elizabeth Dudley. ... daughter of Moss and Gina Dudley. ... a member of the National Honor Society, Alana is enrolled in NJIT's Albert Dorman Honors College as a mathematical sciences major. Her older sister, Olivia, was Alana's teammate for three seasons, before graduating in 2016. ... born 9/7/95 in Englewood, NJ.

# CAREER HIGHS POINTS

24 vs. Kennesaw State—2.6.16 **REBOUNDS** 

8 at Minnesota—12.28.15

ASSISTS

9 vs. Kennesaw State—2.6.16

STEALS

4 at LIU Brooklyn-12.9.15



				DUDI	LEY CAR	EER STATI	STICS			
SEASON	GP/GS	FG/FGA	PCT	3FG/A	PCT	FT/FTA	PCT	REB/AVG	AST-BLK-STL	PTS/AVG
2013-14	29/3	58/152	.383	30/78	.385	18/29	.621	39-1.3	40-3-14	164-5.7
2014-15	29/12	76/222	.342	27/88	.307	29/45	.644	62-2.1	48-1-14	208-7.2
2015-16	29/29	78/218	.358	22/78	.282	35/46	.761	73-2.5	90-8-38	213-7.3
TOTAL	87/44	212/592	.358	79/244	.324	82/120	.683	174-2.0	178-12-66	585-6.7



# **RUTA VETRA**

14

### SR | G | 6-0 | Jurmala, Latvia | Our Lady of Mercy Academy

2015-16: Played in 19 games, including five starts. ... averaged 19.6 minutes per game, 1.9 ppg and 3.8 rpg. ... played in the first 9 games of the season before suffering a wrist injury. .. in that stretch of games, Vetra scored a season-best 7 points, 7 rebounds vs. St. Joseph's Brooklyn (11/28/15). ... Vetra missed 11 games (wrist) and returned back to the court at Kennesaw State (1/30/16) grabbing 7 rebounds. ... scored a season-best 8 points vs. Lipscomb (2/4/16) in the Highlanders first all-time A-Sun victory.

2014-15: Multi-faceted player who can play multiple positions from point guard to power forward. ...appeared in 23 games. ..scored career-high 11 points vs. St. Joseph's (VT) (2/7/15).

2013-14: Played in 23 out of 29 games as a freshman. ... Scored a season-high 10 points with 5 rebounds vs. Harvard (1/15/14).

**Prior to NJIT:** Ruta Vetra came to the United States from Latvia and enrolled at Our Lady of Mercy Academy in 2011-12. At the school in Newfield, NJ, she was a teammate of fellow Highlander newcomer Maria Ruban. ... Vetra, who overcame a season-ending knee injury in 2011-12, returned to the Villagers the following

season shooting 80 percent from the free throw line, averaging nine rebounds a game and less than 10 points a game. ... She played for the Latvian national u16 team, which captured the regular season title while earning MVP playoff honors. Her team placed third in the European Championship Division B.

**Personal:** Ruta Vetra. ... daughter of Gundars and Argita Vetra. ... A member of the National Honor Society, Vetra majors in communications at NJIT. ... Father, Gundars, played professionally in Europe and was the first Latvian to play in the NBA when he spent the 1992-93 season as a reserve guard and forward for the Minnesota Timberwolves. Her sister, Laura, played basketball for Fairfield (2009-13) after attending Forth Worth Christian School in Texas. ... born 3/2/95 in Riga, Latvia.

### **CAREER HIGHS**

### POINTS

11 vs. CSJ (VT)-2.7.15

### REBOUNDS

7 at Kennesaw State—1.30.16

7 vs. FGCU-2.13.16

### ASSISTS

3 vs. St. Joseph's Brooklyn-11.24.15

### STEALS

2 vs. St. Joseph's Brooklyn-11.24.15

### **BLOCKS**

3 vs. St. Joseph's Brooklyn-11.24.15



				VET	RA CARI	EER STATIS	TICS			
SEASON	GP/GS	FG/FGA	PCT	3FG/A	PCT	FT/FTA	PCT	REB/AVG	AST-BLK-STL	PTS/AVG
2013-14	29/3	58/152	.383	30/78	.385	18/29	.621	39-1.3	40-3-14	164-5.7
2014-15	29/12	76/222	.342	27/88	.307	29/45	.644	62-2.1	48-1-14	208-7.2
2015-16	29/29	78/218	.358	22/78	.282	35/46	.761	73-2.5	90-8-38	213-7.3
TOTAL	87/44	212/592	.358	79/244	.324	82/120	.683	174-2.0	178-12-66	585-6.7



# **CAMERIN SPAHN**

24

SR | G | 6-0 | Freehold, NJ | Freehold

2015-16: Co-captain. ... played in 28 games, including 24 starts. ... averaged 25.8 minutes, 5.8 ppg and 3.8 rpg. ... scored in double-figures in seven games, including one double-double (10pts, 10rebs) vs. Stetson (2/15/16).

2014-15: Versatile forward who has the ability to score inside as well as outside. ...played in every game 28 but one, including four starts. .. averaged 3.8 ppg and 3.3 rpg. ... scored career-best 14 points vs. St. Joseph's (VT) (2/7/15).

2013-14: Played in all 29 contests off the bench for the Highlanders. ... Scored in every game but eight. ... season-high 8 pts vs. VCU (December 29).

**Prior to NJIT:** Four-year starter at Freehold High School, led her senior team to its first NJSIAA Central Jersey Group III Sectional Championship in a double overtime victory over Neptune High School. Spahn made the two biggest free throws of her high school career, hitting the game-winner in the final 10 seconds against Neptune. She also helped guide the Colonials to a 23-6 mark and Central Jersey Group III crown in 2012-13. ...An All-B North Division first-team and All-Shore third-team honoree in her senior season, Spahn averaged 13.3ppg, 8.2rpg and 3.5apg while closing out her Colonial career scoring 1,046 points.

Personal: Camerin M. Spahn. ... daughter of Ken and Karen Spahn. ... a three-year member of the National Honor Society and Student Council Class President, she is enrolled in NJIT's Albert Dorman Honors College and majors in civil engineering. ... Spahn was recognized by New Jersey Association of Intercollegiate Athletics for Women "Woman of the Year" award. The NJAIAW presents the award to one outstanding athlete from each school in the state, based on athletic excellence, academic success and community service. ... Her father, Ken, received a Master of Science and Management Engineering from NJIT in 1992. ... born 4/15/95 in New Brunswick, NJ.

### **CAREER HIGHS**

**POINTS** 

14 at Binghamton—11.16.15

### REBOUNDS

10 vs. Stetson-2.15.16

### **ASSISTS**

5 vs. Dartmouth—12.31.15

### STEALS

4-4 different games

### BLOCKS

4-two times

#### DOUBLE-DOUBLE

1 vs. Stetson-2.16.16



	SPAHN CAREER STATISTICS									
SEASON	GP/GS	FG/FGA	PCT	3FG/A	PCT	FT/FTA	PCT	REB/AVG	AST-BLK-STL	PTS/AVG
2013-14	29/0	30/87	.345	4-19	.211	10-18	.556	57-2.0	12-3-6	74-2.6
2014-15	28/4	42-110	.382	5-20	.250	16-28	.571	91-3.3	23-3-14	105-3.8
2015-16	28/24	65/165	.394	11-38	.289	22-39	.564	106-3.8	43-14-23	163-5.8
TOTAL	85/28	137/362	.378	20-77	.260	48-85	.565	254-3.0	78-20-43	342-4.0



# LEAH HORTON

34

SR | F | 6-1 | Macungie, PA | Emmaus (Temple)

2015-16: Played in 21 games, including 16 starts, before being sidelined due to injury (miniscus). ...set a program-record 20 rebounds in the Highlanders first all-time win in Atlantic Sun Conference play, defeating Lipscomb, 61-51. ... Horton, NJIT's junior center, had 18 rebounds through three quarters, which matched the program Division I single-game record set by Rayven Johnson (Class of 2013) when the Highlanders won the championship game of the old Great West Conference on March 16, 2013. ...With her 15 points, Horton notched her second double-double of the season. ...scored in double-figures 14 times, including career-best 18 points at LIU-Brooklyn (12/9/15).

**2014-15:** Talented post player who is eligible after redshirting at NJIT under NCAA transfer rules. ...led the Highlanders in scoring (10.1 ppg) and rebounding (6.6 rpg). ...scored in double-figures in 17 games, including four double-doubles.

2013-14: Practiced, but could not compete for NJIT under NCAA transfer rules.

**Prior to NJIT:** Played one season as a Temple University Owl in 2012-13. ...Horton earned Lehigh Valley first-team all-conference accolades as a junior and senior at Emmaus High School, which is a few miles from Allentown. She averaged 14.4ppg as a junior and 12.2ppg in her senior season.

**Personal:** Leah Vanette Horton. ... daughter of Brian and Etta Horton. ... majors in Law, Technology, and Culture at NJIT. ... born 3/30/94 in Reading, PA.

### **CAREER HIGHS**

### **POINTS**

18 at LIU Brooklyn—12.9.15 18 vs. Binghamton—12.6.14

### REBOUNDS

20 vs. Lipscomb-2.4.16\*

### **ASSISTS**

3 vs. College of St. Joseph (VT)-11.28.15

### STEALS

4 vs. St. Joseph's Brooklyn-11.24.15

### **BLOCKS**

3 at LIU Brooklyn-12,9.15

3 vs. Jacksonville-1.26.16

### **DOUBLE DOUBLES**

Career: 6 (two-year career at NJIT)

\*Program record



	HORTON CAREER STATISTICS									
SEASON	GP/GS	FG/FGA	PCT	3FG/A	PCT	FT/FTA	PCT	REB/AVG	AST-BLK-STL	PTS/AVG
2012-13	3/0	2/5	.400	0-0	.000	2-5	.400	5-1.7	1-2-2	6-2.0
2014-15	29/28	121/272	.445	0-0	.000	50-76	.658	191-6.6	11-20-11	292-10.1
2015-16	21/16	87/201	.433	0-0	.000	50-74	.676	159-7.6	13-15-23	224-10.7
TOTAL	53/44	210-478 .4	139	0-0	.000	102-155	.658	355-6.7	25-37-36	522-9.8



# **MARIA RUBAN**

21

## JR | C | 6-5 | Kiev, Ukraine | Our Lady of Mercy Academy

2015-16: Played in 26 games, with two starts. ... averaged 11.3 minutes, 2.4 ppg and 3.2 rpg. ... scored season-best 10 points vs. St. Joseph's Brooklyn (11/24/15). ...pulled down a career-best 12 rebounds in the season opener at Binghamton (11/16/15).

2014-15: Will see her first college action after attending NJIT, but redshirting in 2013-14. ... Adds excellent height to the NJIT roster. ... appeared in 20 games. ... scored career-high 12 points vs. St. Joseph's (VT) (2/7/15). ... season-best 8 rebounds vs. Maryland Eastern Shore (2/24/15).

Summer 2014: Made the Ukraine U20 National Women's Team and represented her country in the European Championships in Italy from July 3 to July 13.

2013-14: Redshirted at NJIT, practicing with the Highlanders, but not appearing in a game.

Prior to NJIT: The 6-foot-5 center from Kiev, Ukraine, attended Our Lady of Mercy Academy in Newfield, NJ, where she was a teammate of fellow Highlander

Ruta Vetra. Ruban, who was 16 when she arrived to the United States, played her junior and senior season for the Villagers. She represented Ukraine on the u16 national team.

**Personal:** Maria Ruban. ... daughter of Oleg and Tatiana Ruban. ... Maria's dad, Oleg Ruban, was a long time professional player in Europe and he continues as one of the top coaches in Ukraine. He has coached age group youth national teams for both genders and is also a top club coach in Ukraine ... science, technology & society major, ... born 11/5/94 in Kiev, Ukraine.

### **CAREER HIGHS**

### POINTS

12 vs. CSJ (VT)—2.7.15

### REBOUNDS

12 at Binghamton—11.16.15

### ASSISTS

2 at Columbia—1.11.16

#### STEALS

1 at St. John's-12,14.14

### BLOCKS

2 vs. Kennesaw State—2.6.16



RUBAN CAREER STATISTICS										
SEASON	GP/GS	FG/FGA	PCT	3FG/A	PCT	FT/FTA	PCT	REB/AVG	AST-BLK-STL	PTS/AVG
2014-15	20/0	11-26	.423	0-0	.000	9-13	.692	41-2.1	2-5-2	31-1.6
2015-16	25/2	23/60	.383	0-0	.000	12-18	.667	78-3.1	8-12-3	58-2.3
TOTAL	45/2	34-86	.395	0-0	.000	21-31	.677	119-2.6	10-17-5	89-2.0



# **JORDAN IRELAND**

11

SO | G | 5-7 | Garnet Valley, PA | Garnet Valley

2015-16: Played in 25 games. ... scored personal-best 6 points at Stetson (1/16/16) and 4 rebounds vs. St. Joseph's Brooklyn (11/24/15).

Prior to NJIT: Jordan Ireland, a 5-foot-7 point guard at Garnet Valley High School, located about 20 miles southwest of Philadelphia. Earned all-Central League, Delaware County and Southeast PA recognition in 2015. ...Selected to play in the prestigious 2015 All-Star Labor Classic (Philadelphia), 2015 Hero Ball All-Star, and 2015 Philly University Play by Play MVP. ...Led her team to PA state playoffs in 2013 (20-9), PA. ... State playoffs in 2014 (26-3) 2015 PA State playoffs (24-5) ...led the 2013-14 undefeated Jaguars (17-0) to the Central League title and guided the team to the Pennsylvania Interscholastic Athletic Association (PIAA) Class AAAA Tournament. The 2013-14 Jaguars finished the season at 26-3, the best record in program history. ...Ireland was named to the 2014 second-team all-Central and third-team all-Delco (Delaware County) team and recipient of the Garnet Valley Coaches Award, 2013 Defensive Player of the Year, 2014 Defensive Player of the Year and 2015 Team MVP. She also plays AAU ball for the Philadelphia Comets. ...a two-sport athlete at Garnet Valley, Ireland was a three-year starter on the girls soccer team, where she earned 2013 all-Central and all-Delco Honorable Mention.

**Personal:** Jordan Amber Ireland. ... daughter of Erika and John Ireland. ... Ambassador Award Winner, Garnet Valley Outstanding Athletic Achievement Award Winner and Honor Roll Student ...major in business. ... born 9/16/96 in Media, PA.

### CAREER HIGHS

POINTS

5 vs. Jacksonville-1.26.16

REBOUNDS


4 vs. St. Joseph's Brooklyn-11.24.15

ASSISTS

2 vs. North Florida-1.22.16

STEALS

1 vs. North Florida—1.22.16



	IRELAND CAREER STATISTICS										
SEASON	GP/GS	FG/FGA	PCT	3FG/A	PCT	FT/FTA	PCT	REB/AVG	AST-BLK-STL	PTS/AVG	
2015-16	25/0	8/39	.205	6/20	.300	6/8	.750	11/0.6	9-0-9	28/1.1	
TOTAL	25/0	8/39	.205	6/20	.300	6/8	.750	11/0.6	9-0-9	28/1.1	



# **KELLY GUARINO**

13

R-SO | G | 5-7 | Thiells, NY | Albertus Magnus

2015-16: Atlantic Sun Conference All Freshman Team. ... making a long road back from her third major knee injury since Guarino began high school, she becomes the first NJIT women's basketball player to receive postseason honors since NJIT joined the Atlantic Sun Conference. ...she ranks second on the team in points (8.2 ppg). ...recorded three 20+ scoring performances, including a career-best 24 points after connecting on 7 of her 16 3-point field goal attempts and 8-for-17 from the floor overall against Virginia, from the highly-regarded Atlantic Coast Conference on December 5. ...She has connected on at least one three-pointer in 24 of NJIT's 30 contests (high of 7 at Virginia). ...ranks fourth in the A-Sun in three-point percentage (35.4) and three-point field goals made (total 62 | 2.2 per game). ...Guarino moves into third all-time in the Division I era at NJIT with 62 three-point baskets made in a single season.

2014-15: After suffering three ACL tears in high school, Guarino will redshirt the 2014-15 season at NJIT to rehabilitate her left knee.

**Before NJIT:** Guarino, who did not play in her junior season at Albertus Magnus High School in Rockland County, NY, due to injury, earned New York State Sportswriters Association All-State, All-League and All-Section during her sophomore and senior seasons. ...In her final season, Guarino was selected all-Hudson Valley/Westchester and on the All-Metro team. ... played AAU for the Hudson Valley Elite.

Personal: Kelly Elizabeth Guarino. ... daughter of Deborah McGovern ... business major. ... born 4/4/96 in Nyack, NY.

### **CAREER HIGHS**

### **POINTS**

24 at Virginia—12.5.15

### REBOUNDS

5 at Wagner—12.4.15

### **ASSISTS**

3 vs. St. Joseph's Brooklyn-11.24.15

### STEALS

3 at LIU Brooklyn—12.5.15

### **3-POINT BASKETS**

7 at Virginia—12.5.15 | 7 vs. CSJ—11.28.15



	GUARINO CAREER STATISTICS										
SEASON	GP/GS	FG/FGA	PCT	3FG/A	PCT	FT/FTA	PCT	REB/AVG	AST-BLK-STL	PTS/AVG	
2015-16	29/29	78/222	.351	62/175	.354	19/26	.731	52-1.8	29-3-23	237-8.2	
TOTAL	29/29	78/222	.351	62/175	.354	19/26	.731	52-1.8	29-3-23	237-8.2	



# **TATIANNA TORRES**

22

R-SO | G | 5-10 | Arlington, VA | Thomas A. Edison

**2015-16:** Played in 24 games (one start vs Brown 1/4/16). ... career-best 9 pts at FGCU (3/4/16). ... scored at least 7 pts in the final four games of the season. ... grabbed a personal-best 6 rebounds vs. Dartmouth (12/31/15).

Torres enrolled at NJIT for the Spring 2015 semester, is majoring in Law, Technology and Culture. She practiced with the Highlanders, but did not compete until 2015-16, thus retaining four full seasons of competition.

**Prior to NJIT:** The 5-foot-10 guard attended Washington-Lee High School in Arlington, VA, through her junior year season and capped off her high school career at Thomas A. Edison High School, in Alexandria, Virginia. ...Torres was recognized on the all-Rookie team in 2011-12 chosen by the Mount Vernon (VA) Patch and as a junior was selected to the all-Region first-team. ...In her senior season at Thomas A. Edison School, Torres guided the Eagles to the 2013-14 State Tournament and finished the season with a 25-4 mark. Torres was selected to the Virginia High School Coaches Association 5A all-state girls first-team, Class 5A

all-State and North region teams. She also earned a spot on the all-star team on the US Junior National u16 team.

**Personal:** Tatianna Alyssa Torres. ... daughter of Roxana Torres. ... law, technology and culture major. ... born 8/9/96 in Washington, DC.

### **CAREER HIGHS**

### POINTS

8 — three times

### REBOUNDS


6 vs. Dartmouth—12.31.15

### ASSISTS

2 vs. Army—12.11.15

### STEALS

1 vs. Lehigh—11.19.15



	TORRES CAREER STATISTICS										
SEASON	GP/GS	FG/FGA	PCT	3FG/A	PCT	FT/FTA	PCT	REB/AVG	AST-BLK-STL	PTS/AVG	
2015-16	24/1	38/110	.345	2/9	.222	16/24	.667	59-2.5	17-1-11	94-3.9	
TOTAL	24/1	38/110	.345	2/9	.222	16/24	.667	59-2.5	17-1-11	94-3.9	



# **JILLIAN LIBBY**

23

R-FR | G | 5-11 | South Portland, ME | Cheverus

**2015-16:** Redshirt ... a multi-faceted player who has the ability to score from both inside and outside. She has a great sense of the game and plays with great enthusiasm and passion.

**Prior to NJIT:** Libby, a four-year letterwinner and captain during her senior season at Cheverus High School in Portland, Maine, guided her team to the 2013-14 Western Maine A Semifinals and advanced to the Western Maine A Finals as a sophomore. She played AAU for her father (Rick) on the Maine Wave, where the team was named as the 2014 Gym Rats Challenge team.

**Personal:** Jillian Victoria Libby. ... daughter of Rick and Kirsten Libby. ... majors in Communications. Her brother Matt was a three-year starter in goal for the men's soccer team at University of Cincinnati (2006-2010) and sister Kylie is a sophomore on the Binghamton women's basketball team. ...born 6/18/97 in Portland, ME.





# TAJ LEWIS

12

JR | F/G | 6-10 | Springfield, MA | Longmeadow (Roxbury CC)

**Prior to NJIT:** Massachusetts native, Taj Lewis, a transfer from Roxbury Community College, is a two-time first-team All-American (2014-15; 2015-16). Lewis guided the Lady Tigers to the 2015-16 National Junior College Athletic Association (NJCAA) Division III National title, the first-ever national championship win for the Roxbury women's basketball program. Lewis, who led the Lady Tigers in scoring with 18 points against Northland Community and Technical College (Minn.), was named Tournament Most Valuable Player. ...Lewis, a 1000-point scorer in two seasons at Roxbury Community College (1,166 career points), ranked fourth in the NJCAA Division III in scoring (23.4ppg) as a sophomore. ...During her freshman campaign, Lewis averaged 22.3 points per game, 8.9 rebounds, and shot 58 percent from the floor, helping the Lady Tigers to a Division III title game appearance in 2014-15, where Lewis was named NJCAA Division III Women's Basketball Player of the Year. ... A 5-foot-10 wing, Lewis played at the power forward as a senior for Longmeadow High School, where she won the Vi Goodnow Award in 2014 as the top player in Western Massachusetts. ... Lewis plays AAU for the Lady Ballers.

Personal: Taj Lewis. ... daughter of Tara Johnson. ... undecided major. .. born 3/12/96.



		LEWIS CARE	ER STAT	ISTICS (RO	OXBURY (	CC)				
SEASON	GP/GS	FG/FGA	PCT	3FG/A	PCT	FT/FTA	PCT	REB/AVG	AST-BLK-STL	PTS/AVG
2014-15	25/16	236/407	58.0	0-19	.000	85-117	72.2	223-8.9	37-20-70	557-22.3
2015-16	26/22	253/485	52.2	1-1	100.0	102-136	75.0	273-10.5	27-34-58	609-23.4
TOTAL	51/38	489/892	54.8	1-20	0.05	187-253	74.0	496-9.7	64-54-128	1166-22.9



# **AMBER MORGAN**

0

FR | PG | 5-5 | Indianapolis, IN | Lawrence North

Coach Lanpher on Amber Morgan: "Amber Morgan graduated from North Lawrence High School in Indianapolis which has been a highly successful program. Amber is a very accomplished point guard with the mentality and ability to be a successful addition to our program. She is a quick athletic player who possesses great range and a great sense of the game. I feel she has the potential to make an immediate and positive impact at the guard position."

**Prior to NJIT:** A point guard from Lawrence North HS in Indianapolis, Amber Morgan was selected to the second-team All-Marion County and honorable mention All-State. ...Morgan guided Lawrence North High School to a championship title defeating Roncalli, 62-59, at the 2014 Marion County Girls Basketball Tournament in 2014. ...She played AAU for the Indy Gym Rats.

**Personal:** Amber Lauryn Morgan. ...daughter of Starla Officer and Corey Morgan. ... intends to major in chemical engineering. ... born 9/28/97.






# **AMARRI TRUEHART**

3

R-FR | PG | 5-3 | Cheltenham, PA | Cheltenham (UAlbany)

Coach Lanpher on Amarri Truehart: "We are excited to have Amarri join our NJIT women's basketball family. She had an outstanding high school career and is someone we pursed then, but she committed early to UAlbany. She has a great handle and will give us a point guard to push the ball up the court and put constant pressure on the defense."

**Prior to NJIT:** Trueheart is a 2015 graduate of Cheltenham High School in Pennsylvania, about 10 miles north of Philadelphia, where she was both an accomplished student and an outstanding basketball player. ...Having spent a semester at UAlbany, she is not immediately eligible to compete for NJIT under NCAA rules governing transfers within Division I. ...Instead, she will be allowed to practice with the Highlanders throughout the Spring 2016 and Fall 2016 semesters before becoming eligible for intercollegiate competition after the Fall 2016 semester is complete. ...a four-year letter winner at Cheltenham High in Wyncote, Pennsylvania, Trueheart guided the Panthers to the Suburban One American Conference Championship in 2011-12 and District AAAA playoffs in 2014-15. ...a two-time All-League Suburban One and first-team honoree as a senior, the 5-foot-3 Trueheart averaged 14.0 ppg in her final season at Cheltenham.



**Personal:** Amarri Alexandria Trueheart. ... daughter of Cindy Greene and Gregory Trueheart. ... Off the court, she was a member of the National Honor Society and president of her high school class. She will major in biology at NJIT.



# TRACY BRERETON

**32** 

FR | G | 5-9 | Aberdeen, NJ | Matawan Regional

**Coach Lanpher on Tracey Brereton:** "Tracey Brereton is a walk-on player who understands the game and plays out all the time. She has the ability to knock down shots from the perimeter and will add depth to our wing positions."

**Prior to NJIT:** A New Jersey native, Tracey Brereton a four-year letter winner from Matawan Regional High School, was selected Class B North first-team All-Division (2015), second-team All-Division (2016), third-team All-Group 2 and third-team All-Monmouth County (2015). ... Brereton plays AAU for the Jersey Shore Rebels.

Personal: Tracey Alexandra Brerton. ... daughter of Helen and Joe Brereton. ... intends to major in biology. ... born 9/24/98.




# DANIELLE TUNSTALL 2

FR | G | 5-11 | Willingboro, NJ | Life Center Academy (Burlington, NJ)

**Coach Lanpher on Danielle Tunstall:** "Danielle Tunstall is an athletic player who should prosper in the open floor/transition game for us. Her length and athleticism will serve her well. She will be impactful and provide depth at the wing/forward positon."

**Prior to NJIT:** Danielle Tunstall, a forward and graduate of Life Center Academy in Burlington, NJ, was a recipient of the Presidential Excellence Award in 2014 and 2016.

**Personal:** Danielle Elizabeth Tunstall. .. daughter of Lisa and Dennis Tunstall. ... mother (Lisa) is a member of the Adelphi Women's Basketball Hall of Fame. ...intends to major in biology. ... born 7/28/98.





# **HAKILAH HUDSON**


25

FR | G/F | 5-9 | Richmond, VA | Henrico

**Coach Lanpher on Hakilah Hudson:** "Hakilah Hudson is a very athletic player who can play multiple positions and score in a variety of ways. She has been an accomplished high school player who brings us instant athleticism, speed and strength at the wing position. She will be look upon to provide additional strength at the wing position."

**Prior to NJIT:** Hakilah Hudson, a forward from Virginia, was selected first-team All-Conference 11 for her play on the court as a senior at Henrico High School. A 1000-point scorer at Henrico, Hudson earned team MVP honors as a sophomore, junior and senior. ...Off the court, Hudson was a recipient of the US Army Reserve National Scholar and Athlete Award.

**Personal:** Hakilah Monique Hudson. ... daughter of Leroy and Alfreda Hudson. ... intends to major in Law, Technology and Culture. ... born 2/11/98.



## **Individual Single Game Records**

#### **Points**

37, Jessica Gerald vs. CSU Bakersfield, 1/11/08

36, Rayven Johnson at Texas-Pan American, 2/2/13

35, Sharon Kukal vs. Queens, 1/28/98

34, Jessica Gerald at Chicago State, 1/17/09

34, SchrKya Massey vs. Nyack, 1/23/02

34, Nevea Van Wright vs. Mount St. Vincent, 12/10/93

### Rebounds

25, Dion McMillian vs. Bloomfield, 1/30/87

25, Wendy Gruenewald vs. St. Elizabeth, 12/3/92

23, Dion McMillian vs. Drew, 11/22/86

20, Leah Horton vs. Lipscomb, 2/4/16

### Assists

13, Alyssa Albanese vs. St. Joseph's (VT), 2/27/15

13, Jackie McCaffrey vs. Nyack, 2/25/05

12, Nicole Ballou vs. Felician, 1/15/02

11, Tamara McNair vs. St. Elizabeth, 2/5/97

11, Lauren Battista vs. Old Westbury, 1/28/95

9, Alana Dudley vs. Lipscomb, 2/4/16

#### **Blocks**

9, Nicole Maticka vs. Longwood, 2/26/12

9, Nicole Maticka vs. Colgate, 2/5/13

8, Nicole Maticka vs. Fairleigh Dickinson, 11/16/11

### Steals

10, Tamika Fogg vs. Yeshiva, 2/24/96

10, Kristie Simpson vs. St. Joseph's, 2/19/96

10, Nevea Van Wright vs. Medgar Evers, 2/16/94

### **Field Goals**

13, Nevea Van Wright vs. Mount St. Vincent, 12/10/93

12, Jessica Gerald at Chicago State, 1/17/09

11, Rayven Johnson at Texas-Pan American, 2/2/13

### **Field Goal-Attempts**

29, SchrKya Massey vs. Holy Family, 2/2/02

29, Nevea Van Wright vs. St. Elizabeth, 1/29/94

27, Jessica Gerald at Chicago State, 1/17/09

23, Rayven Johnson at Texas-Pan American, 2/2/13

### **Three-Pointers**

9, Rayven Johnson vs. Houston Baptist, 1/15/11

7, Kelly Guarino at Virginia, 12/5/15

### **Three-Point Attempts**

19, Jackie O'Connor vs. Goldey-Beacom, 2/3/01

16, Kelly Guarino at Virginia, 12/5/15

### Most 3FGs without missing

5-5, Nevea Van Wright vs. Mount St. Mary (NY),

12/4/93

#### Free-Throws Made

16, Tamika Fogg vs. John Jay, 12/7/96 14, Jessica Gerald at Maine, 11/29/08

### Free-Throw Attempts

27, Tamika Fogg vs. John Jay, 12/7/96

### Most FTs without missing

12-12, Odelia Pyron vs. Queens (NY), 12/11/99

#### Minutes

48, Kelly Crowe at Teikyo Post, 2/4/04

#### **Triple Doubles**

\* Lauren Battista vs. Old Westbury, 1/28/95 (10 points, 11 rebounds, 11 assists)

\* Kristie Simpson vs. St. Joseph's, 2/19/96 (22 points, 11 rebounds, 10 steals)

### **Team Single Game Records**

Most Points: 97 at Teikyo Post (94) (2 OT), 2/4/04 Most Points, Regulation: 92 vs. Yeshiva (12),

2/24/96

Most Points Allowed: 122 vs. Saint Rose (27), 11/15/97

**Least Points Allowed:** 12 vs. Yeshiva, 2/24/96; 12 vs. New York Maritime, 2/19/94

Highest Victory Margin: 80 vs. Yeshiva (92-12),

Most Field Goals: 41 vs. Baruch, 2/12/96
Most Field-Goal Attempts: 92 vs. York (NY),

1/10/96

Most Three-Pointers: 17 (of 31) vs. Houston

Baptist, 1/15/11

Most Three-Point Attempts: 45 vs. Goldey-

Beacom, 2/3/01

Best Perfect Game (3FG): 6-6 vs. Mount St.

Mary (NY), 12/4/93

Most Free-Throws Made: 37 vs. Norfolk State

(37-47) 11/18/08

**Most Free-Throw Attempts:** 51 at Lafayette (35-51), 12/28/06

**Best Perfect Game (FT):** 12-12 vs. University of the Sciences in Philadelphia, 12/22/01

Most Rebounds: 71 vs. John Jay, 12/7/96 Most Assists: 29 vs. NYIT, 1/22/00 Most Steals: 37 vs. Bard. 2/18/96

Most Blocked Shots: 14 vs. Baruch, 2/12/96 Most Turnovers Forced: 48 vs. Bard, 2/19/96



## **All-Time Career Records**

Points			Assists	(min. 200)	
1,504	Jessica Gerald	2007-11	396	Nicole Ballou	1999-2003
1,497	Kelly Crowe	2003-07	361	Alyssa Albanese	2011-15
1,322	Nevea Van Wright	1991-94, 95-96	342	Jackie McCaffrey	2004-09
1,248	Rayven Johnson	2009-12	307	Kelly Crowe	2003-07
1,165	Lindsey Reggo	2000-04	296	Aine O'Dwyer	2003-07
1,132	Jackie O'Connor	1997-2001	283	Erika Velez	2003-08
1,072	Selena Kershaw	2001-06	275	Ivana Seric	2007-11
1,006	Wendy Gruenewald	1992-96	256	Nevea Van Wright	1991-94, 95-96
983	Nicole Ballou	1999-2003	243	Jackie O'Connor	1997-2001
978	SchrKya Massey#	2001-2003	226	Kimberly Dweck	2009-12
922	Sharon Kukal	1997-99	213	SchrKya Massey	2001-2003
	174				
	y scored 71 points in two seasor	ns at Loyola (Md.) College			2271.72
	eer total of 1,049.		238	Nicole Maticka	2011-15
	Robinson scored 330 points in		179	Uju Nwanwko	2010-14
679 poir	nts in three seasons at UMass fo	r a career total of 1,009.	102	Liliana Alvarez	1990-94
			100	Selena Kershaw	2001-2006
	Average (min. 35 games)	200000000000000000000000000000000000000	89	Wendy Gruenewald	1992-96
18.5	SchrKya Massey (978/53)	2001-03	80	Lauren Daley	1998-2000
18.1	Sharon Kukal (922/51)	1997-99	69	Ivana Seric	2007-11
16.3	Nevea Van Wright (1322/81)	1991-94, 95-96			
14.9	Kristie Simpson (553/37)	1995-97		(min. 160)	
14.7	Jessica Gerald (1504/102)	2007-11	282	Kelly Crowe	2003-07
13.2	Kelly Crowe (1497/113)	2003-07	203	Jackie McCaffrey	2004-09
			193	Nicole Ballou	1999-2003
Rebound			190	Erika Velez	2003-08
1,060	Wendy Gruenewald	1992-96	171	Nevea Van Wright	1991-94, 95-96
852	Rayven Johnson	2009-12	168	Jackie O'Connor	1997-2001
780	Selena Kershaw	2001-06	160	SchrKya Massey	2001-03
737	Uju Nwankwo	2010-14			
696	Liliana Alvarez	1990-94		Played	
582	Taiwo Oyelola	2006-10	118	Kimberly Dweck	2009-12
573	Kate Duncan	2000-04	117	Alyssa Albanese	2011-15
572	Dion McMillian	1986-88	116	Rayven Johnson	2009-12
560	Ivana Seric	2007-11	115	Jackie McCaffrey	2004-09
542	Sharon Kukal	1997-99	113	Kelly Crowe	2003-07
508	Lauren Daley	1998-2000		Aine O'Dwyer	2003-07
489	Kehinde Oyelola	2006-10	112	Selena Kershaw	2001-06
			111	Uju Nwankwo	2010-14
Rebound	d Average (min. 35 games)			Taiwo Oyelola	2006-10
15.9	Dion McMillian (572/36 G)	1986-88		Jill Dickinson	2005-09
12.5	Wendy Gruenewald (1060/85 G)	1992-96	110	Kehinde Oyelola	2006-10
10.6	Sharon Kukal (542/51 G)	1997-99	109	Nicole Ballou	1999-2003
9.5	Kristie Simpson (350/37 G)	1995-97		Kate Duncan	2000-04
9.4	Lauren Daley (508/54 G)	1998-2000		Lindsey Reggo	2000-04
			Field G	Goals	
			460	Kelly Crowe	2003-07
			458	Nevea Van Wright	1991-94, 95-96
			443	Rayven Johnson	2009-12
			431	Jessica Gerald	2007-10
			429	Selena Kershaw	2001-06
			427	Wendy Gruenewald	1992-96
			121	Trendy Gracilewald	1332 30

## **All-Time Career Records**

Field-Go	oal Attempts		
1,310	Jessica Gerald	2007-10	
1,269	Nevea Van Wright	1991-94, 95-96	
1,265	Lindsey Reggo	2000-04	
1,211	Rayven Johnson	2009-12	
1,132	Kelly Crowe	2003-07	
1,121	Jackie O'Connor	1997-2001	
Field-Go	oal Percentage (min. 150 made	)	
.490	Kristie Simpson (217/443)	1995-97	
.456	Selena Kershaw (429/940)	2001-06	
.449	Sharon Kukal (335/746)	1997-99	
.424	Uju Nwankwo (306/722)	2010-14	
.395	Lauren Daley (178/451)	1998-2000	
.393	Ivana Seric (271/689)	2007-11	
Three-Poin	nt Field Goals (min. 120)		
222	Jackie O'Connor	1997-2001	
192	Jessica Gerald	2007-11	
171	Jill Dickinson	2005-09	
164	Lindsey Reggo	2000-04	
139	Nevea Van Wright	1991-94, 95-96	
134	Kelly Crowe	2003-07	
129	Denisa Domiterova	2011-14	
123	Nicole Ballou	1999-03	
Three-P	oint Attempts		
720	Jackie O'Connor	1997-2001	
660	Jessica Gerald	2007-11	
539	Lindsey Reggo	200-04	
430	Nicole Ballou	1999-03	
411	Nevea Van Wright	1991-94, 95-96	
Three-P	oint Percentage (min. 50 made	<u>e)</u>	
.361	Nevea Van Wright (139-411)	1991-94, 95-96	
.348	Sarah Olson (103/296)	2011-12	
	Jackie Lupo (72-207)	2002-05	
.337	Denisa Domiterova (129/383)	2011-14	
.336	Kehinde Oyelola (83-247)	2006-10	
.308	Jackie O'Connor (222-720)	1997-2001	
.304	Lindsey Reggo (164-539)	2000-04	
Free-Th	rows Made		
450	Jessica Gerald	2007-11	
443	Kelly Crowe	2003-07	
217	Davaran Jahasan	2000 12	

Rayven Johnson

SchrKya Massey

Sharon Kukal


Nevea Van Wright

317 269

267

252

Free-Tl	nrow Attempts	
659	Kelly Crowe	2003-07
595	Jessica Gerald	2007-11
436	Rayven Johnson	2009-12
406	Nevea Van Wright	1991-94, 95-96
388	Selena Kershaw	2001-06
365	Sharon Kukal	1997-99
364	SchrKya Massey	2001-03
Free-Tl	nrow Percentage (min. 100 ma	de, .700)
.758	Taiow Oyelola (244-322)	2006-10
.756	Jessica Gerald (450-595)	2007-11
.739	SchrKya Massey (269-364)	2001-03
.727	Rayven Johnson (317-436)	2009-12
.703	Jill Dickinson (142-202)	2005-09
.702	Jackie O'Connor (174-248)	1997-2001



Alana Dudley

2009-12

2001-03

1997-99

1991-94, 95-96

## **Division I Career Records**

### (competition began in 2006-07)

1594   Jessica Gerald   2007-11   137   Alyssa Albanese   2011-15   248   Raywen Johnson   2009-12   131   Talwo Oyelola   2006-10   160   Nana Seric   2007-11   20	Points			Steals			
1248         Rayven Johnson         2009-12         131         Taiwo Oyelola         2006-10         2007-11           865         Taiwo Oyelola         2006-10         112         Jessica Gerald         2007-11           806         Uju Nwankwo         2010-14         114         Jill Dickinson         2006-09           747         Jill Dickinson         2006-09         109         Kehinde Oyelola         2007-10           672         Alyssa Albanese         2011-15         6         Hill         Kehinde Oyelola         2008-10           8 Nama Seric         2007-11         118         Kimberly Dweck         2009-12           10.8         Rayven Johnson (1248/116 g)         2009-12         117         Alyssa Albanese         2011-15           14.7         Jassica Gerald (1504/102 g)         2006-10         110         Rayven Johnson (1248/116 g)         2006-10         110         Kehinde Oyelola         2006-10           8.3         JII Dickinson (1226/8) g)         2006-10         110         Kehinde Oyelola         2006-10           6.7         Kehinde Oyelola (745/110 g)         2006-10         103         Nicole Maticka         2011-15           6.4         Martina Matejektowa (262/98g)         2011-15         102		Jessica Gerald	2007-11		Alvssa Albanese	2011-15	
865   Jaiwo Oyelola   2006-10   116   Index Seric   2007-11   2006-09   200							
806         Uju Nwankwo         2010-14         114         Jill Oktionson         2006-10           745         Kehinde Oyelola         2006-10         112         Jessica Gerald         2007-11           672         Alyssa Albanese         2011-15         648         Mana Seric         2007-11         118         Kimberly Dweck         2009-12           Scoring Average (min. 50 games)         117         Alyssa Albanese         2011-15         117         Alyssa Albanese         2011-15           14.7         Jessica Gerald (1504/102 g)         2007-11         116         Rayven Johnson         2009-12           11.8         Rayven Johnson (1248/116 g)         2009-12         111         Uju Nwankwo         2011-15           8.3         Jill Dickinson (17286 g)         2006-10         110         Kehinde Oyelola         2006-10           7.8         Talwo Oyelola (865/111 g)         2006-10         110         Kehinde Oyelola         2006-10           7.3         Uju Nwankwo (80611 g/15/11 g)         2006-10         103         Nicole Maticka         2011-15           6.4         Martina Matejckova (62798g)         2011-15         102         Jessica Gerald         2007-11           852         Rayven Johnson         2009-12							
745         Kehinde Oyelola         2006-10         112         Jessica Gerald         2007-11           672         Alysas Albanses         2011-15         Comman Seric         2007-11         Comman Seric         2007-11         Comman Seric         2009-12         118         Kimberly Dweck         2009-12         2009-12         118         Kimberly Dweck         2009-12         2011-15         119         Keshinde Oyelola (856111)         2006-10         110         Keshinde Oyelola         2006-10         110         Keshinde Oyelola         2006-10         103         Nicole Matrica         2001-14         2007-11         2007-11         2007-11         2007-11         2007-11         2007-11							
1712         Jill Dickinson         2006-09         109         Kehinde Oyelola         2007-10           672         Alyssa Albanese         2011-15         118         Kimberly Dweck         2009-12           674         Ivana Seric         2007-11         118         Kimberly Dweck         2009-12           Scoring Average (min. 50 games)         117         Alyssa Albanese         2011-15           14,7         Jessica Gerald (1504/102 g)         2007-11         116         Raywen Johnson (2008-10           1,8         Raywen Johnson (124861)         2006-10         110         Kehinde Oyelola         2006-10           7,8         Täiwo Oyelola (855/111 g)         2010-201         110         Kehinde Oyelola         2006-10           6,7         Kehinde Oyelola (745/110 g)         2010-15         102         Rayer Lohnson (2009-11         2006-10         103         Nicole Maticka         2011-15           6,4         Martina Matejcikova (627/98g)         2011-15         102         Jessica Gerald         2007-11           852         Rayer Johnson         2009-12         443         Rayer Johnson         2009-12           373         Uji Wannkwa         2011-15         431         Jessica Gerald         2007-11							
648         Nana Seric         2011-15           648         Nana Seric         2007-11         Games           Scoring Average (min. 50 games)         118         Kimberly Dweck         2009-12           14.7         Jessica Gerald (1504/102 g)         2009-12         117         Alysas Albanese         2011-15           14.7         Jessica Gerald (1504/102 g)         2009-12         111         Uju Nwankwo         2010-14           8.3         Jill Dickinson (1712/86 g)         2006-09         110         Kehinde Oyelola         2006-10           7.8         Taiwo Oyelola (865/111 g)         2010-2014         107         Kate Piekiekiki         2006-10           6.7         Kehinde Oyelola (745/11 g)         2010-2014         107         Kate Piekiekiki         2006-10           6.7         Kehinde Oyelola (745/11 g)         2007-11         101         kana Seric         2011-15           6.4         Martina Matejcikova (627/98g)         2011-15         102         Jessica Gerald         2007-11           8.2         Rayeen Johnson         2009-12         433         Rayeen Johnson         2009-12           7.3         Uju Nwankwo         2011-15         431         Jessica Gerald         2007-11           822<							
648         Ivana Seric         2007-11         Games           Scoring Average (min. 50 games)         117         Alyssa Albanese         2011-15           14.7         Jessica Gerald (1504/102 g)         2007-11         116         Raywen Johnson (2009-12         2009-12           18.8         Raywen Johnson (12/86 g)         2009-12         111         Maysa Albanese         2011-14           8.3         Jill Dickinson (712/86 g)         2006-09         1 aiwo Oyelola         2006-10           7.8         Taiwo Oyelola (855/111 g)         2010-2014         107         Katle Piekiekiski         2006-10           6.7         Kehinde Oyelola (745/110 g)         2010-2014         107         Katle Piekiekiski         2006-10           6.4         Martina Matejcikova (627/98g)         2011-15         102         Jessica Gerald         2007-11           6.4         Martina Matejcikova (627/98g)         2001-11         101         Ivana Seric         2007-11           852         Raywen Johnson         2001-12         443         Rayven Johnson         2009-12           737         Uju Nwankwo         2010-14         431         Jessica Gerald         2007-11           852         Raywen Johnson         2009-12         432         Ta				103	Kerimae Oyelola	2000 10	
Scoring Average (min. 50 games)				Games			
Scoring Average (min. 50 games)	010	Walla Serie	2007 11		Kimberly Dweck	2009-12	
14.7 Jessica Gerald (1504/102 g) 2007-11 116 Raywen Johnson 2009-12 10.8 Raywen Johnson (1248/116 g) 2009-12 111 UJI Nwankwo 2010-14 8.3 Jilli Dickinson (712/86 g) 2006-09 Taiwo Oyelola (2006-10 7.3 UJIU Nwankwo (2006/111 g) 2010-2014 107 Katie Piekielski 2006-10 6.7 Kehinde Oyelola (745/110 g) 2010-2014 107 Katie Piekielski 2006-10 6.7 Kehinde Oyelola (745/110 g) 2006-10 103 Nicole Maticka 2011-15 6.4 Martina Matejcikova (627/98g) 2011-15 102 Jessica Gerald 2007-11 Ivan Seric (648/101 g) 2007-11 101 Ivana Seric (648/101 g) 2009-12 1000-10 101 Ivana Seric (648/101 g) 2009-12 101-14 101 Ivana Seric (648/101 g) 2009-12 101-15 101 Ivana Seric (650/101) 2007-11 101 Ivana Seric (650/101) 2007-11 101 101 Ivana Seric (650/101) 2006-10 101 Ivana Seric (650/101) 2006	Scoring	Average (min. 50 games)					
0.0.8         Raywen Johnson (12/86/1 fi.g)         2009-12         111         Uju Nwankwo         2010-14           8.3         Jill Dickinson (712/86 g)         2006-99         Taiwo Oyelola         2006-10           7.8         Taiwo Oyelola (865/111 g)         2006-10         110         Kehinde Oyelola         2006-10           6.7         Kehinde Oyelola (745/110 g)         2006-10         103         Nicole Maticka         2011-15           6.4         Martina Matejickova (62/798g)         2011-15         102         Jessica Gerald         2007-11           Rebounds           Field God           Field God <td col<="" td=""><td></td><td></td><td>2007-11</td><td></td><td></td><td></td></td>	<td></td> <td></td> <td>2007-11</td> <td></td> <td></td> <td></td>			2007-11			
8.3         Jill Dickinson (712/86 g)         2006-09         Taiwo Oyelola (865/111 g)         2006-10           7.8         Taiwo Oyelola (865/111 g)         2006-10         110         Kehinde Oyelola (2006-10         2006-10           6.7         Kehinde Oyelola (745/110 g)         2006-10         103         Nicole Maticka         2011-15           6.4         Martina Matejcikova (627/98g)         2011-15         102         Jessica Gerald         2007-11           6.4         Martina Matejcikova (627/98g)         2007-11         101         Ivana Seric         2007-11           Rebounts           Field Goals           852         Rayven Johnson         2009-12         443         Rayven Johnson         2009-12           737         Uju Nwankwo         2010-14         431         Jessica Gerald         2007-11           582         Taiwo Oyelola         2006-10         306         Uju Nwankwo         2010-14           489         Kehinde Oyelola         2006-10         306         Uju Nwankwo         2010-14           489         Kehinde Oyelola         2006-10         249         Kehinde Oyelola         2006-10           489         Kehinde Oyelola         2007-11         232							
7.8         Taiwo Oyelola (865/111 g)         2006-10         110         Kehinde Oyelola         2006-10           7.3         Uju Nwankwo (806/111 g)         2010-2014         107         Katie Plekleiski         2006-10           6.7         Kehinde Oyelola (745/110 g)         2007-11         103         Nicole Maticka         2011-15           6.4         Martina Matejcikova (627/98g)         2011-15         102         Jessica Gerald         2007-11           8-2         Rayen Johnson         2007-11         443         Rayen Johnson         2009-12           737         Uju Nwankwo         2010-14         431         Jessica Gerald         2007-11           560         Ivana Seric         2007-11         282         Taiwo Oyelola         2006-10           489         Kehinde Oyelola         2006-10         306         Uju Nwanwko         2010-14           489         Kehinde Oyelola         2006-10         249         Kehinde Oyelola         2006-10           7.3         Rayven Johnson (852/116 g)         2009-12         232         Nicole Maticka         2011-15           7.0         Leah Horton (350/50)         2014-pres.         226         Martina Matejcikova         2011-15           5.5         Ivana							
7.3         Uju Nwankwo (806/111 g)         2010-2014         107         Katie Piekielski         2006-10           6.7         Kehinde Oyelola (745/11 g)         2006-10         103         Nicole Maticka         2011-15           6.4         Martina Matejcikova (627/98g)         2011-15         102         Jesica Gerald         2007-11           Rebounds           Field Goals           Nicole Marios Mar				110			
6.7 Kehinde Oyelola (745/110 g) 2006-10 103 Nicole Matticka 2011-15 6.4 Martina Matejcikova (627798g) 2011-15 102 Jessica Gerald 2007-11 101 Nan Seric (648/101 g) 2007-11 101 Ivan Seric 2007-11 2007-1							
6.4         Martina Matejcikova (627/98g) kan Seric (648/101 g)         2011-15 2007-11         102 1 Jessica Gerald kana Seric         2007-11 2007-11           Feled Gals*           Field Gals*           Field Gals*           Field Gals*           Sayen Johnson         2009-12         443         Rayven Johnson         2009-12           737         Uju Nwankwo         2010-14         431         Jessica Gerald         2007-11           582         Taiwo Oyelola         2006-10         306         Uju Nwanwko         2010-14           560         kana Seric         2007-11         282         Taiwo Oyelola         2006-10           489         Kehinde Oyelola         2006-10         249         Kehinde Oyelola         2006-10           489         Kehinde Oyelola         2006-10         29         Kehinde Oyelola         2006-10           7.3         Rayven Johnson (852/116 g)         2009-12         232         Nicole Matcia         2011-15           7.0         Leah Horton (350/50)         2014-pres.         226         Martina Matejcikova         2011-15           6.6         Uju Nwankwa (237/111)         2007-11         196         Ivana Seric         2007-11							
Nan Seric (648/101 g)   2007-11   101   Nana Seric   2007-11							
Rebounds         Field Goals           852         Rayven Johnson         2009-12         443         Rayven Johnson         2009-12           737         Uju Nwankwo         2010-14         431         Jessica Gerald         2007-11           582         Taiwo Oyelola         2006-10         306         Uju Nwanwko         2010-14           560         Ivana Seric         2007-11         282         Taiwo Oyelola         2006-10           489         Kehinde Oyelola         2006-10         249         Kehinde Oyelola         2006-10           Rebound Average (min. 50 games)         233         Alyssa Albanese         2011-15           7.3         Rayven Johnson (852/116 g)         2009-12         232         Nicole Maticka         2011-15           7.0         Leah Horton (350/50)         2014-pres.         226         Martina Matejcikova         2011-15           5.5         Ivana Seric (560/101)         2007-11         196         Ivana Seric (2007-11         2007-11           5.5         Ivana Seric (560/101)         2007-11         196         Ivana Seric (2007-11         2007-11           4.4         Kehinde Oyelola (489/110)         2006-10         Field-Goal Attempts         2007-11	0. 1						
852         Rayven Johnson         2009-12         443         Rayven Johnson         2009-12           737         Uju Nwankwo         2010-14         431         Jessica Gerald         2007-11           582         Taiwo Oyelola         2006-10         306         Uju Nwanwko         2010-14           560         Ivana Seric         2007-11         282         Taiwo Oyelola         2006-10           489         Kehinde Oyelola         2006-10         249         Kehinde Oyelola         2006-10           489         Kehinde Oyelola         2006-10         249         Kehinde Oyelola         2006-10           8 Kehinde Oyelola         2006-10         233         Alyssa Albanese         2011-15           7.3         Rayven Johnson (852/116 g)         2009-12         232         Nicole Maticka         2011-15           7.0         Leah Horton (350/50)         2014-pres.         226         Martina Matejcikova         2011-15           6.6         Uju Nwanwko (737/111)         2010-14         212         Alana Dudley         2014-pres.           5.5         Nana Seric (560/101)         2006-10         Prield-Goal Attempts         2007-11           5.5         Nara Seric (560/101)         2006-10         Prield-Goal		wan selle (040/101 g/		101	Ivana Sene	2007 11	
137	Rebour	nds		Field G	oals		
737         Uju Nwankwo         2010-14         431         Jessica Gerald         2007-11           582         Taiwo Oyelola         2006-10         306         Uju Nwanwko         2010-14           560         Ivana Seric         2007-11         282         Taiwo Oyelola         2006-10           489         Kehinde Oyelola         2006-10         249         Kehinde Oyelola         2006-10           Rebourd Average (min. 50 games)         236         Jill Dickinson         2006-09           7.3         Rayven Johnson (852/116 g)         2009-12         232         Nicole Maticka         2011-15           7.0         Leah Horton (350/50)         2014-pres.         226         Martina Matejcikova         2011-15           6.6         Uju Nwanwko (737/111)         2010-11         196         Ivana Seric         2007-11           5.5         Ivana Seric (560/101)         2006-10         Field-Goal Attempts         2007-11           4.4         Kehinde Oyelola (489/110)         2006-10         Field-Goal Attempts           25         Taiwo Oyelola (582/111)         2006-10         Pield-Goal Attempts           26         Kimberly Dweck         2001-15         780         Taiwo Oyelola         2006-10           275<	852	Rayven Johnson	2009-12	443	Rayven Johnson	2009-12	
582         Taiwo Oyelola         2006-10         306         Uju Nwanwko         2010-14           560         Ivana Seric         2007-11         282         Taiwo Oyelola         2006-10           489         Kehinde Oyelola         2006-10         249         Kehinde Oyelola         2006-10           489         Kehinde Oyelola         2006-10         249         Kehinde Oyelola         2006-10           7.3         Rayven Johnson (852/116 g)         2009-12         232         Nicole Maticka         2011-15           7.0         Leah Horton (350/50)         2014-pres.         226         Martina Matejcikova         2011-15           6.6         Uju Nwanwko (737/111)         2010-14         212         Alana Dudley         2014-pres.           5.5         Ivana Seric (560/101)         2007-11         196         Ivana Seric         2007-11           4.4         Kehinde Oyelola (489/110)         2006-10         Pield-Gal Attempts         2007-11           Assists         1310         Jessica Gerald         2007-11           Assists         1211         Rayven Johnson         2007-12           26         Kimberly Dweck         2007-11         725         Alyssa Albanese         2011-15 <t< td=""><td>737</td><td></td><td>2010-14</td><td>431</td><td>Jessica Gerald</td><td>2007-11</td></t<>	737		2010-14	431	Jessica Gerald	2007-11	
560         Ivana Seric         2007-11         282         Taiwo Oyelola         2006-10           489         Kehinde Oyelola         2006-10         249         Kehinde Oyelola         2006-10           Rebound Average (min. 50 games)         233         Jill Dickinson         2006-09           7.3         Rayven Johnson (852/116 g)         2009-12         232         Nicole Maticka         2011-15           7.0         Leah Horton (350/50)         2014-pres.         226         Martina Matejcikova         2011-15           6.6         Uju Nwansko (737/111)         2010-14         212         Alana Dudley         2014-pres.           5.5         Ivana Seric (560/101)         2007-11         196         Ivana Seric         2007-11           5.2         Taiwo Oyelola (582/111)         2006-10         Field Goal Attempts         2007-11           4.4         Kehinde Oyelola (489/110)         2006-10         Field Goal Attempts         2007-11           4.5         Ivana Seric         2007-11         780         Taiwo Oyelola         2007-11           4.5         Ivana Seric         2007-11         725         Alyssa Albanese         2011-15           206         Ivana Seric         2009-12         725         Alyssa Alban	582	Taiwo Oyelola	2006-10	306	Uju Nwanwko	2010-14	
A89         Kehinde Oyelola         2006-10         249         Kehinde Oyelola         2006-10           Rebound Average (min. 50 games)         233         Allysos Albanese         2011-15           7.3         Rayven Johnson (852/116 g)         2009-12         232         Nicole Maticka         2011-15           7.0         Leah Horton (350/50)         2014-pres.         226         Martina Matejcikova         2011-15           6.6         Uju Nwanwko (737/111)         2010-14         212         Alana Dudley         2014-pres.           5.5         Ivana Seric (560/101)         2007-11         196         Ivana Seric         2007-11           5.2         Taiwo Oyelola (489/110)         2006-10         Field-Goal Attempts         2007-11           4.4         Kehinde Oyelola (489/110)         2006-10         Field-Goal Attempts         2007-11           Assists         1310         Jessica Gerald         2007-11           Assists         1211         Rayven Johnson         2009-12           275         Ivana Seric         2007-11         725         Alyssa Albanese         2011-15           275         Ivana Seric         2007-11         725         Alyssa Albanese         2011-15           276         Kimberly	560		2007-11	282	Taiwo Oyelola	2006-10	
Rebound Average (min. 50 games)         236         Jill Dickinson         2006-09           7.3         Rayven Johnson (852/116 g)         2009-12         233         Alyssa Albanese         2011-15           7.0         Leah Horton (350/50)         2014-pres.         226         Martina Matejcikova         2011-15           6.6         Uju Nwanwko (737/111)         2010-14         212         Alana Dudley         2014-pres.           5.5         Ivana Seric (560/101)         2007-11         196         Ivana Seric         2007-11           5.2         Taiwo Oyelola (582/111)         2006-10         Field-Goal Attempts         2007-11           4.4         Kehinde Oyelola (489/110)         2006-10         Field-Goal Attempts         2007-11           4.4         Kehinde Oyelola (489/110)         2006-10         Field-Goal Attempts         2007-11           Assists         1310         Jessica Gerald         2007-11           Assists         1311         Rayven Johnson         2009-12           275         Ivana Seric         2011-15         780         Taiwo Oyelola         2006-10           275         Ivana Seric         2007-11         725         Alyssa Albanese         2011-15           276         Kimberly Dweck <td>489</td> <td>Kehinde Oyelola</td> <td>2006-10</td> <td>249</td> <td></td> <td>2006-10</td>	489	Kehinde Oyelola	2006-10	249		2006-10	
7.3         Rayven Johnson (852/116 g)         2009-12         232         Nicole Maticka         2011-15           7.0         Leah Horton (350/50)         2014-pres.         226         Martina Matejcikova         2011-15           6.6         Uju Nwanwko (737/111)         2010-14         212         Alana Dudley         2014-pres.           5.5         Ivana Seric (560/101)         2006-10         Hora Seric         2007-11           4.4         Kehinde Oyelola (582/111)         2006-10         Field-Goal Attempts           4.4         Kehinde Oyelola (489/110)         2006-10         Field-Goal Attempts           Assists         1310         Jessica Gerald         2007-11           Assists         1211         Rayven Johnson         2009-12           361         Alyssa Albanese         2011-15         780         Taiwo Oyelola         2006-10           275         Ivana Seric         2007-11         725         Alyssa Albanese         2011-15           226         Kimberly Dweck         2009-12         722         Uju Nwankwo         2011-15           205         Melanie Griffin         2008-12         677         Kehinde Oyelola         2006-10           178         Alana Dudley         2014-pres.		Action of the second		236	Jill Dickinson	2006-09	
7.0         Leah Horton (350/50)         2014-pres.         226         Martina Matejcikova         2011-15           6.6         Uju Nwanwko (737/111)         2010-14         212         Alana Dudley         2014-pres.           5.5         Ivana Seric (560/101)         2007-11         196         Ivana Seric         2007-11           4.4         Kehinde Oyelola (489/110)         2006-10         Field-Goal Attempts         1310         Jessica Gerald         2007-11           4.4         Aksists         1310         Jessica Gerald         2007-11         2009-12         3110         Jessica Gerald         2007-11           Assists         1211         Rayven Johnson         2009-12         2009-12         320         Alyssa Albanese         2011-15         780         Taiwo Oyelola         2006-10	Rebour	nd Average (min. 50 games)		233	Alyssa Albanese	2011-15	
6.6         Uju Nwanwko (737/111)         2010-14         212 Alana Dudley         2014-pres.           5.5         Ivana Seric (560/101)         2007-11         196 Ivana Seric         2007-11           5.2         Taiwo Oyelola (582/111)         2006-10         Field-Goal Attempts           4.4         Kehinde Oyelola (489/110)         2006-10         Field-Goal Attempts           Assists         1310 Jessica Gerald         2007-11           361 Alyssa Albanese         2011-15         780 Taiwo Oyelola         2009-12           275 Ivana Seric         2007-11         725 Alyssa Albanese         2011-15           226 Kimberly Dweck         2009-12         722 Uju Nwankwo         2010-14           205 Melanie Griffin         2008-12         677 Kehinde Oyelola         2006-10           178 Alana Dudley         2014-pres.         664 Jill Dickinson         2006-09           140 Jackie McCaffrey         2007-09         636 Martina Matejcikova         2011-15           129 Martina Matejcikova         2011-15         599 Katie Piekielski         2006-10           109 Jill Dickinson         2006-10         Field-Goal Percentage (min. 2.5 made per game and 50 games played)         2006-10           238 Nicole Maticka         2011-15         .424         Uju N	7.3	Rayven Johnson (852/116 g)	2009-12	232	Nicole Maticka	2011-15	
196	7.0	Leah Horton (350/50)	2014-pres.	226	Martina Matejcikova	2011-15	
5.2         Taiwo Oyelola (582/111)         2006-10         Field-Goal Attempts           4.4         Kehinde Oyelola (489/110)         2006-10         Field-Goal Attempts           1310         Jessica Gerald         2007-11           Assists         1211         Rayven Johnson         2009-12           361         Alyssa Albanese         2011-15         780         Taiwo Oyelola         2006-10           275         Ivana Seric         2007-11         725         Alyssa Albanese         2011-15           226         Kimberly Dweck         2009-12         722         Uju Nwankwo         2010-14           205         Melanie Griffin         2008-12         677         Kehinde Oyelola         2006-10           178         Alana Dudley         2014-pres.         664         Jill Dickinson         2006-09           140         Jackie McCaffrey         2007-09         636         Martina Matejcikova         2011-15           129         Martina Matejcikova         2011-15         599         Katie Piekielski         2006-10           109         Jill Dickinson         2006-09         Field-Goal Percentage         (min. 2.5 made per game and 50 games played)           238         Nicole Maticka         2011-15	6.6	Uju Nwanwko (737/111)	2010-14	212	Alana Dudley	2014-pres.	
Rehinde Oyelola (489/110)   2006-10   Field-Goal Attempts   1310   Jessica Gerald   2007-11   2009-12   2009-12   2009-12   2009-12   2009-12   2009-12   2006-10   275   Ivana Seric   2007-11   725   Alyssa Albanese   2011-15   226   Kimberly Dweck   2009-12   722   Uju Nwankwo   2010-14   205   Melanie Griffin   2008-12   677   Kehinde Oyelola   2006-10   2006-10   2006-10   2008-12   677   Kehinde Oyelola   2006-10   2	5.5	Ivana Seric (560/101)	2007-11	196	Ivana Seric	2007-11	
Assists         1310         Jessica Gerald         2007-11           361         Alyssa Albanese         2011-15         780         Taiwo Oyelola         2006-10           275         Ivana Seric         2007-11         725         Alyssa Albanese         2011-15           226         Kimberly Dweck         2009-12         722         Uju Nwankwo         2010-14           205         Melanie Griffin         2008-12         677         Kehinde Oyelola         2006-10           178         Alana Dudley         2014-pres.         664         Jill Dickinson         2006-09           140         Jackie McCaffrey         2007-09         636         Martina Matejcikova         2011-15           129         Martina Matejcikova         2011-15         599         Katie Piekielski         2006-10           109         Jill Dickinson         2006-09         Field-Goal Percentage           (min. 2.5 made per game and 50 games played)           238         Nicole Maticka         2011-15         424         Uju Nwanwko (111G/306-722)         2010-14           179         Uju Nwankwo         2010-14         .393         Ivana Seric (101 G/271-689)         2007-11           260         Ivana Seric         2007-11 <td>5.2</td> <td>Taiwo Oyelola (582/111)</td> <td>2006-10</td> <td></td> <td></td> <td></td>	5.2	Taiwo Oyelola (582/111)	2006-10				
Assists         1211         Rayven Johnson         2009-12           361         Alyssa Albanese         2011-15         780         Taiwo Oyelola         2006-10           275         Ivana Seric         2007-11         725         Alyssa Albanese         2011-15           226         Kimberly Dweck         2009-12         722         Uju Nwankwo         2010-14           205         Melanie Griffin         2008-12         677         Kehinde Oyelola         2006-10           178         Alana Dudley         2014-pres.         664         Jill Dickinson         2006-09           140         Jackie McCaffrey         2007-09         636         Martina Matejcikova         2011-15           129         Martina Matejcikova         2011-15         599         Katie Piekielski         2006-10           114         Katie Piekielski         2006-10         Field-Goal Percentage (min. 2.5 made per game and 50 games played)           109         Jill Dickinson         2006-09         Field-Goal Percentage (min. 2.5 made per game and 50 games played)           238         Nicole Maticka         2011-15         .424         Uju Nwanwko (111G/306-722)         2010-14           179         Uju Nwankwo         2011-15         .424	4.4	Kehinde Oyelola (489/110)	2006-10	Field-G	oal Attempts		
361         Alyssa Albanese         2011-15         780         Taiwo Oyelola         2006-10           275         Ivana Seric         2007-11         725         Alyssa Albanese         2011-15           226         Kimberly Dweck         2009-12         722         Uju Nwankwo         2010-14           205         Melanie Griffin         2008-12         677         Kehinde Oyelola         2006-10           178         Alana Dudley         2014-pres.         664         Jill Dickinson         2006-09           140         Jackie McCaffrey         2007-09         636         Martina Matejcikova         2011-15           129         Martina Matejcikova         2011-15         599         Katie Piekielski         2006-10           109         Jill Dickinson         2006-09         Field-Goal Percentage (min. 2.5 made per game and 50 games played)           109         Jill Dickinson         2006-09         Field-Goal Percentage (min. 2.5 made per game and 50 games played)           238         Nicole Maticka         2011-15         .424         Uju Nwanwko (111G/306-722)         2011-15           238         Nicole Maticka         2011-15         .424         Uju Nwanwko (111G/306-722)         2010-14           179         Uju				1310	Jessica Gerald	2007-11	
275         Ivana Seric         2007-11         725         Alyssa Albanese         2011-15           226         Kimberly Dweck         2009-12         722         Uju Nwankwo         2010-14           205         Melanie Griffin         2008-12         677         Kehinde Oyelola         2006-10           178         Alana Dudley         2014-pres.         664         Jill Dickinson         2006-09           140         Jackie McCaffrey         2007-09         636         Martina Matejcikova         2011-15           129         Martina Matejcikova         2011-15         599         Katie Piekielski         2006-10           109         Jill Dickinson         2006-09         Field-Goal Percentage           (min. 2.5 made per game and 50 games played)           238         Nicole Maticka         2011-15         .424         Uju Nwanwko (111G/306-722)         2010-14           179         Uju Nwankwo         2010-14         .393         Ivana Seric         2007-11         .367         Kehinde Oyelola (110 G/249-677)         2006-10           36         Taiwo Oyelola         2006-10         .366         Rayven Johnson (116G/443-1211)         2009-10           33         Katie Piekielski         2006-10         .362	Assists			1211	Rayven Johnson	2009-12	
226         Kimberly Dweck         2009-12         722         Uju Nwankwo         2010-14           205         Melanie Griffin         2008-12         677         Kehinde Oyelola         2006-10           178         Alana Dudley         2014-pres.         664         Jill Dickinson         2006-09           140         Jackie McCaffrey         2007-09         636         Martina Matejcikova         2011-15           129         Martina Matejcikova         2011-15         599         Katie Piekielski         2006-10           114         Katie Piekielski         2006-10         Field-Goal Percentage           (min. 2.5 made per game and 50 games played)           238         Nicole Maticka         2011-15         .424         Uju Nwanwko (111G/306-722)         2011-15           238         Nicole Maticka         2011-15         .424         Uju Nwanwko (111G/306-722)         2010-14           179         Uju Nwankwo         2010-14         .393         Ivana Seric (101 G/271-689)         2007-11           69         Ivana Seric         2007-11         .367         Kehinde Oyelola (110 G/249-677)         2006-10           36         Taiwo Oyelola         2006-10         .362         Taiwo Oyelola (111 G/282-780)         2006-10	361	Alyssa Albanese	2011-15	780	Taiwo Oyelola	2006-10	
205         Melanie Griffin         2008-12         677         Kehinde Oyelola         2006-10           178         Alana Dudley         2014-pres.         664         Jill Dickinson         2006-09           140         Jackie McCaffrey         2007-09         636         Martina Matejcikova         2011-15           129         Martina Matejcikova         2011-15         599         Katie Piekielski         2006-10           114         Katie Piekielski         2006-10         Field-Goal Percentage (min. 2.5 made per game and 50 games played)         Company (min. 2.5 made per game and 50 games played)           Blocks         .433         Nicole Maticka (103G/232-536)         2011-15           238         Nicole Maticka         2011-15         .424         Uju Nwanwko (111G/306-722)         2010-14           179         Uju Nwankwo         2010-14         .393         Ivana Seric (101 G/271-689)         2007-11           69         Ivana Seric         2007-11         .367         Kehinde Oyelola (110 G/249-677)         2006-10           36         Taiwo Oyelola         2006-10         .362         Taiwo Oyelola (111 G/282-780)         2006-10           39         Kehinde Oyelola         2006-10         .355         Martina Matejcikova (98G/226-636)2011-15			2007-11	725		2011-15	
178         Alana Dudley         2014-pres.         664         Jill Dickinson         2006-09           140         Jackie McCaffrey         2007-09         636         Martina Matejcikova         2011-15           129         Martina Matejcikova         2011-15         599         Katie Piekielski         2006-10           114         Katie Piekielski         2006-10         Field-Goal Percentage           109         Jill Dickinson         2006-09         Field-Goal Percentage           (min. 2.5 made per game and 50 games played)           238         Nicole Maticka         2011-15         .424         Uju Nwanwko (111G/306-722)         2010-14           179         Uju Nwankwo         2010-14         .393         Ivana Seric (101 G/271-689)         2007-11           69         Ivana Seric         2007-11         .367         Kehinde Oyelola (110 G/249-677)         2006-10           36         Taiwo Oyelola         2006-10         .366         Rayven Johnson (116G/443-1211)         2009-12           33         Katie Piekielski         2006-10         .362         Taiwo Oyelola (111 G/282-780)         2006-10           29         Kehinde Oyelola         2006-10         .355         Martina Matejcikova (98G/226-636)2011-15	226	Kimberly Dweck	2009-12	722	Uju Nwankwo	2010-14	
140       Jackie McCaffrey       2007-09       636       Martina Matejcikova       2011-15         129       Martina Matejcikova       2011-15       599       Katie Piekielski       2006-10         114       Katie Piekielski       2006-10       Field-Goal Percentage         Field-Goal Percentage         (min. 2.5 made per game and 50 games played)         238       Nicole Maticka       2011-15       .424       Uju Nwanwko (111G/306-722)       2010-14         179       Uju Nwankwo       2010-14       .393       Ivana Seric (101 G/271-689)       2007-11         69       Ivana Seric       2007-11       .367       Kehinde Oyelola (110 G/249-677)       2006-10         36       Taiwo Oyelola       2006-10       .366       Rayven Johnson (116G/443-1211)       2009-12         33       Katie Piekielski       2006-10       .362       Taiwo Oyelola (111 G/282-780)       2006-10         29       Kehinde Oyelola       2006-10       .355       Martina Matejcikova (98G/226-636)2011-15	205	Melanie Griffin	2008-12	677	Kehinde Oyelola	2006-10	
129       Martina Matejcikova       2011-15       599       Katie Piekielski       2006-10         114       Katie Piekielski       2006-10       Field-Goal Percentage         109       Jill Dickinson       Pield-Goal Percentage         Blocks       .433       Nicole Maticka (103G/232-536)       2011-15         238       Nicole Maticka       2011-15       .424       Uju Nwanwko (111G/306-722)       2010-14         179       Uju Nwankwo       2010-14       .393       Ivana Seric (101 G/271-689)       2007-11         69       Ivana Seric       2007-11       .367       Kehinde Oyelola (110 G/249-677)       2006-10         36       Taiwo Oyelola       2006-10       .366       Rayven Johnson (116G/443-1211)       2009-12         33       Kehinde Oyelola       2006-10       .355       Martina Matejcikova (98G/226-636)2011-15	178	Alana Dudley	2014-pres.	664	Jill Dickinson	2006-09	
114 Katie Piekielski       2006-10         109 Jill Dickinson       2006-09       Field-Goal Percentage (min. 2.5 made per game and 50 games played)         Blocks       .433 Nicole Maticka (103G/232-536)       2011-15         238 Nicole Maticka       2011-15       .424 Uju Nwanwko (111G/306-722)       2010-14         179 Uju Nwankwo       2010-14       .393 Ivana Seric (101 G/271-689)       2007-11         69 Ivana Seric       2007-11       .367 Kehinde Oyelola (110 G/249-677)       2006-10         36 Taiwo Oyelola       2006-10       .366 Rayven Johnson (116G/443-1211)       2009-12         33 Katie Piekielski       2006-10       .362 Taiwo Oyelola (111 G/282-780)       2006-10         29 Kehinde Oyelola       2006-10       .355 Martina Matejcikova (98G/226-636)2011-15	140	Jackie McCaffrey	2007-09	636	Martina Matejcikova	2011-15	
Dill Dickinson   Dill	129	Martina Matejcikova	2011-15	599	Katie Piekielski	2006-10	
Micole Maticka (103G/232-536)   2011-15   238   Nicole Maticka (2011-15   238   Nicole Maticka (2011-15   239   239   239   Nicole Maticka (2011-15   239	114	Katie Piekielski	2006-10				
Blocks         .433         Nicole Maticka (103G/232-536)         2011-15           238         Nicole Maticka         2011-15         .424         Uju Nwanwko (111G/306-722)         2010-14           179         Uju Nwankwo         2010-14         .393         Ivana Seric (101 G/271-689)         2007-11           69         Ivana Seric         2007-11         .367         Kehinde Oyelola (110 G/249-677)         2006-10           36         Taiwo Oyelola         2006-10         .366         Rayven Johnson (116G/443-1211)         2009-12           33         Katie Piekielski         2006-10         .362         Taiwo Oyelola (111 G/282-780)         2006-10           29         Kehinde Oyelola         2006-10         .355         Martina Matejcikova (98G/226-636)2011-15	109	Jill Dickinson	2006-09				
238         Nicole Maticka         2011-15         .424         Uju Nwanwko (111G/306-722)         2010-14           179         Uju Nwankwo         2010-14         .393         Ivana Seric (101 G/271-689)         2007-11           69         Ivana Seric         2007-11         .367         Kehinde Oyelola (110 G/249-677)         2006-10           36         Taiwo Oyelola         2006-10         .366         Rayven Johnson (116G/443-1211)         2009-12           33         Katie Piekielski         2006-10         .362         Taiwo Oyelola (111 G/282-780)         2006-10           29         Kehinde Oyelola         2006-10         .355         Martina Matejcikova (98G/226-636)2011-15							
179         Uju Nwankwo         2010-14         .393         Ivana Seric (101 G/271-689)         2007-11           69         Ivana Seric         2007-11         .367         Kehinde Oyelola (110 G/249-677)         2006-10           36         Taiwo Oyelola         2006-10         .366         Rayven Johnson (116G/443-1211)         2009-12           33         Katie Piekielski         2006-10         .362         Taiwo Oyelola (111 G/282-780)         2006-10           29         Kehinde Oyelola         2006-10         .355         Martina Matejcikova (98G/226-636)2011-15			2.00.12				
69         Ivana Seric         2007-11         .367         Kehinde Oyelola (110 G/249-677)         2006-10           36         Taiwo Oyelola         2006-10         .366         Rayven Johnson (116G/443-1211)         2009-12           33         Katie Piekielski         2006-10         .362         Taiwo Oyelola (111 G/282-780)         2006-10           29         Kehinde Oyelola         2006-10         .355         Martina Matejcikova (98G/226-636)2011-15							
36       Taiwo Oyelola       2006-10       .366       Rayven Johnson (116G/443-1211)       2009-12         33       Katie Piekielski       2006-10       .362       Taiwo Oyelola (111 G/282-780)       2006-10         29       Kehinde Oyelola       2006-10       .355       Martina Matejcikova (98G/226-636)2011-15							
33 Katie Piekielski 2006-10 .362 Taiwo Oyelola (111 G/282-780) 2006-10 29 Kehinde Oyelola 2006-10 .355 Martina Matejcikova (98G/226-636)2011-15							
29 Kehinde Oyelola 2006-10 .355 Martina Matejcikova (98G/226-636)2011-15							
25 Maya Al-Shingieti 2007-09 Jill Dickinson (86 G/236-664) 2006-09				.355	그리는 그 그는 그 경기에서 이번 경기를 가지 않는 것이 되는 것이 없어야 한다고 있다면 하셨다면 하다		
	25	Maya Al-Shingieti	2007-09		JIII DICKINSON (86 G/236-664)	2006-09	

## **Division I Career Records**

### (competition began in 2006-07)

Three-Point	Field	Goals
-------------	-------	-------

62	Kelly Guarino	2015-pres.
75	Martina Matejcikova	2011-15
83	Kehinde Oyelola	2006-10
103	Sarah Olson	2011-13
129	Denisa Domiterova	2011-14
135	Jill Dickinson	2006-09
192	Jessica Gerald	2007-11

### **Three-Point Attempts**

THILL	i omit rittempts		
660	Jessica Gerald	W	2007-11
431	Jill Dickinson		2006-09
383	Denisa Domiterova		2011-14
296	Sarah Olson		2011-12
247	Kehinde Oyelola		2006-10
230	Martina Matejcikova		2011-15
231	Taiwo Oyelola		2006-10

### Three-Point Percentage (min. 20 made)

.354	Kelly Guarino (62-175)	2015-pres.
.348	Sarah Olson (103-296)	2011-12
.337	Denisa Domiterova (129-383)	2011-14
.336	Kehinde Oyelola (83-247)	2006-10
.333	Colleen Vogel (30-90)	2006-08
.291	Jessica Gerald (192-660)	2007-11
.247	Taiwo Oyelola (57-231)	2006-10

### Free-Throws Made

450	Jessica Gerald	2007-11
317	Rayven Johnson	2009-12
244	Taiwo Oyelola	2006-10
194	Uju Nwankwo	2010-14
164	Kehinde Oyelola	2006-10
153	Alyssa Albanese	2011-15
140	Katie Piekielski	2006-10
105	Jill Dickinson	2006-09
100	Leah Horton	2014-pres

### Free-Throw Attempts

595	Jessica Gerald	2007-11
436	Rayven Johnson	2009-12
322	Taiwo Oyelola	2006-10
299	Uju Nwankwo	2010-14
238	Kehinde Oyelola	2006-10
229	Alyssa Albanese	2011-15
206	Ivana Seric	2007-11
194	Katie Piekielski	2006-10

### Free-Throw Percentage (min. 90 made)

.758	Taiwo Oyelola (244-322)	2006-10
.756	Jessica Gerald (450-595)	2007-11
.755	Jill Dickinson (105-139)	2006-09
.742	Jackie McCaffrey (98-132)	2007-09
.727	Rayven Johnson (317-436)	2009-12

### **Division I Firsts**

### 11/13/06 vs. Morgan State

First basket - Aine O'Dwyer, layup (19:11)

First rebound – Ali Baumlin (17:25 first half, defensive)

First assist – Ali Baumlin (16:18 first half, assisted Kelly Crowe)

First steal – Kelly Crowe (19:40 first half)

First blocked shot – Lesley Hendricks (2:42 first half, blocked Dominisha Britton)

First three-point basket - Katie Piekielski (14:47 second half)

First lead – 2-1 (on O'Dwyer's layup 1:07 into the game)

First player to reach double-figure scoring — Katie Piekielski (jumper with 15:31 remaining)

**First player to reach double-figure rebounding** – Ali Baumlin (1:04 remaining)

# **Single Season Records**

Points			Blocks	s (min. 40)	
1,504	Jessica Gerald	2007-11	83	Nicole Maticka	2011-12
539	Schrkya Massey	2001-02	75	Nicole Maticka	2014-15
509	Sharon Kukal	1997-98	66	Liliana Alvarez	1992-93
493	Rayven Johnson	2012-13	61	Uju Nwankwo	2012-13
482	Kelly Crowe	2004-05	54	Nicole Maticka	2012-13
446	Jessica Gerald	2009-10	50	Uju Nwankwo	2011-12
439	SchrKya Massey	2002-03	49	Lauren Daley	1999-2000
413	Sharon Kukal	1998-99	45	Uju Nwankwo	2013-14
409	Nevea Van Wright	1993-94		-,	
405	Kelly Crowe	2005-06	Steals	(min. 70)	
379	Nevea Van Wright	1992-93	94	Kelly Crowe	2003-04
375	Lindsey Reggo	2002-03	88	SchrKya Massey	2001-02
5,5	Emissey megge	2002 03	76	Nevea Van Wright	1993-94
Scoring	Average (min. 20 games)		72	SchrKya Massey	2002-03
21.2	Sharon Kukal (509/24 G)	1997-98	71	Brenda Rodriguez	1994-95
20.7	SchrKya Massey (539/26 G)	2001-02	70	Kelly Crowe	2004-05
19.5	Nevea Van Wright (409/21 G)	1994-95		nelly crows	200,00
17.2	Nevea Van Wright (379/22 G)	1993-94	Three	-Point Field Goals	
16.7	Jessica Gerald (318/19 G)	2008-09	77	Denisa Domiterova	2011-12
10.7	3633164 GETATA (3 16/13 G)	2000 05	68	Jackie O'Connor	2000-01
Rebour	nds		64	Jill Dickinson	2008-09
326	Rayven Johnson	2012-13	62	Jessica Gerald	2010-11
316	Dion McMillian	1986-87	58	Jessica Gerald	2009-10
314	Wendy Gruenewald	1992-93	50	Lindsey Reggo	2002-03
309	Sharon Kukal	1998-99		Jackie O'Connor	1999-2000
284	Lauren Daley	1999-2000	57	Sarah Olson	2012-13
270	Wendy Gruenewald	1994-95	37	Nevea Van Wright	1993-94
256	Dion McMillian	1987-88	56	Jackie O'Connor	1998-99
246	Wendy Gruenewald	1993-94	47	Nicole Ballou	2001-02
245	Uju Nwankow	2013-14	45	Kelly Crowe	2004-05
241	Kristine Simpson	1994-95		Jill Dickinson	2007-08
236	Uju Nwankwo	2012-13		JIII DICKIIISSII	2007 00
230	Merna Maloon	1997-98	Game	S	
232	Rayven Johnson	2011-12	31	Rayven Johnson	2012-13
230	Wendy Gruenewald	1995-96		Sarah Olson	2012-13
250	Tremay dischartals	1555 50		Uju Nwankwo	2012-13
Rebour	nd Average (min. 14 games)			Melanie Griffin	2012-13
16.6	Dion McMillian (316/19 G)	1986-87		Martina Matejcikova	2012-13
15.1	Dion McMillian (256/17 G)	1987-88		Alyssa Albanese	2012-13
14.3	Wendy Gruenewald (314/22 G)	1992-93		Kimberly Dweck	2012-13
12.9	Wendy Gruenewald (246/19 G)	1993-94	30	Nicole Maticka	2012-13
11.7	Wendy Gruenewald (270/23 G)	1994-95		Sarah Olson	2011-12
11	Wellay Gracilewala (270/23 d)	1554 55		Uju Nwankwo	2011-12
Assists	(min. 100)			Nicole Maticka	2011-12
127	Alyssa Albanese	2014-15		Kimberly Dweck	2011-12
120	Nicole Ballou	2002-03		Melanie Griffin	2011-12
115	Alyssa Albanese	2013-14		Kelly Crowe	2004-05
113	SchrKya Massey	2001-02		Selena Kershaw	2004-05
111	Nancy Belbo	1993-94		Aine O'Dwyer	2004-05
110	Jackie McCaffrey	2004-05		Jackie McCaffrey	2004-05
102	Nicole Ballou	2001-02		Lisa Neria	2004-05
101	Nicole Ballou	2000-01		Jackie Lupo	2004-05
100	SchrKya Massey	2002-03		Jackie Lupo	2004-03
100	Jennya Massey	2002 03			

## **Single Season Records**

Field G	oals	
200	SchrKya Massey	2001-02
184	Sharon Kukal	1997-98
175	Rayven Johnson	2012-13
154	SchrKya Massey	2002-03
Field-G	oal Attempts	
506	SchrKya Massey	2001-02
455	Rayven Johnson	2012-13
446	SchrKya Massey	2002-03
414	Sharon Kukal	1997-98
Field-G	oal Percentage (min. 2.5 made per	game)
.586	Shakia Robinson (29G/146-249)	2013-14
.537	Emese Gyuricza (26 G/73-136)	2005-06
.480	Selena Kershaw (26 G/109-227)	2001-02
.476	Kristie Simpson (23 G/139-292)	1994-95
Three-	Point Attempts	
230	Jackie O'Connor	2000-01
205	Denisa Domiterova	2011-12
203	Jessica Gerald	2010-11
197	Jessica Gerald	2009-10
175	Lindsey Reggo	2002-03
173	Jackie O'Connor	1999-2000
Three-	Point Percentage (min. 20 made)	
.535	Veronica Mullen (23/43)	1999-2000
.393	Nevea Van Wright (57/145)	1993-94
.390	Sarah Olson (57/146)	2012-13
.385	Alana Dudley (30/78)	2013-14
.376	Denisa Domiterova (77/205)	2011-12
.371	Nicole Ballou (36/97)	1999-2000
Free-Tl	nrows Made	
144	Jessica Gerald	2009-10
141	Kelly Crowe	2004-05
	Sharon Kukal	1997-98
138	SchrKya Massey	2001-02
137	Rayven Johnson	2012-13
Free-Tl	hrow Attempts	
204	Sharon Kukal	1997-98
199	Kelly Crowe	2005-06
198	Jessica Gerald	2009-10
195	Kelly Crowe	2004-05
189	SchrKya Massey	2001-02
184	Rayven Johnson	2012-13
Free-Tl	nrow Percentage (min. 50 made)	
.806	Jessica Gerald (100/124)	2010-11
.794	Jackie McCaffrey (50/63)	2007-08
.765	Taiwo Oyelola (78/102)	2008-09
.757	Jessica Gerald (106/140)	2007-08

Taiwo Oyelola (52/69)

.754

### **TEAM SINGLE SEASON RECORDS**

**Most Games:** 31, 2012-13 **Most Wins:** 18, 2004-05

Best Winning Percentage: .762, 1994-95 (16-5)

Most Consecutive Wins: 7, 1995-96

Most Points: 2,013, 2002-03

Highest Scoring Average: 67.9, 2001-02 Fewest Points Allowed: 1,054, 1987-88 Lowest Scoring Defense: 52.3, 1992-93 Highest Scoring Margin: +4.5, 2005-06

**Most Rebounds:** 1,251, 2002-03

Highest Rebound Average: 52.2, 1992-93 Highest Rebounding Margin: +9.3, 1994-95

Most Field Goals: 744, 2004-05

Most Field-Goal Attempts: 1855, 2002-03 Highest Field-Goal Percentage: .408, 2004-05

Most Three-Pointers: 184, 2011-12 Most Three-Point Attempts: 562, 2000-01 Highest Three-Point Percentage: .370, 1993-94

Most Free-Throws Made: 419, 2004-05 Most Free-Throw Attempts: 674, 2005-06

Highest Free-Throw Percentage: .709, 2006-07 (366-516)

Most Assists: 388, 2013-14 Most Steals: 337, 2004-05

Most Blocked Shots: 164, 2011-12 Most Turnovers Forced: 637, 2004-05

2007-08

# **Division I Single Season Records**

## (competition began in 2006-07)

Points			Assists		
493	Rayven Johnson	2012-13	127	Alyssa Albanese	2014-15
446	Jessica Gerald	2009-10	115	Alyssa Albanese	2013-14
368	Jessica Gerald	2007-08	90	Alana Dudley	2015-16
335	Rayven Johnson	2011-12		Ivana Seric	2009-10
330	Shakia Robinson	2013-14	77	Alyssa Albanese	2012-13
318	Jessica Gerald	2008-09	76	Jackie McCaffrey	2007-08
292	Leah Horton	2014-15	75	Melanie Griffin	2009-10
285	Kehinde Oyelola	2008-09	73	Kimberly Dweck	2012-13
279	Taiwo Oyelola	2009-10	71	Kimberly Dweck	2011-12
	C-2000 - Vanie			Aine O'Dwyer	2006-07
Scoring	g Average (min. 20 games)		70	Ivana Seric	2008-09
15.9	Rayven Johnson (31G/493pts)	2012-13			
15.4	Jessica Gerald (29 G/446 pts)	2009-10	Blocks		
12.7	Jessica Gerald (29 G/368 pts)	2007-08	83	Nicole Maticka	2011-12
11.5	Rayven Johnson (29G/334pts)	2011-12	75	Nicole Maticka	2014-15
11.4	Shakia Robinson (29G/330pts)	2013-14	61	Uju Nwankwo	2012-13
10.1	Leah Horton (29G/292pts)	2014-15	54	Nicole Maticka	2012-13
9.8	Kehinde Oyelola (29 G/285 pts)	2008-09	50	Uju Nwankwo	2011-12
9.7	Alyssa Albanese (28G/272pts)	2014-15	45	Uju Nwankwo	2013-14
9.6	Taiwo Oyelola (29 G/279 pts)	2009-10	35	Martina Matejcikova	2013-14
Note: Je	essica Gerald averaged 16.7ppg in 1	9 games in 2008-09	26	Nicole Maticka	2013-14
before i	being injuried)				
			Steals		
Reboui			61	Erika Velez	2007-08
326	Rayven Johnson	2012-13	52	Taiwo Oyelola	2009-10
236	Uju Nwankwo	2012-13	50	Jackie McCaffrey	2008-09
232	Rayven Johnson	2011-12	49	Melanie Griffin	2009-10
283	Uju Nwankwo	2011-12	48	Kelly Crowe	2006-07
245	Uju Nwankwo	2013-14	La contra	213 - 22 44 45 45	
190	Shakia Robinson	2013-14		Point Field Goals	
182	Taiwo Oyelola	2009-10	77	Denisa Domiterova (77-205)	2011-12
169	Ivana Seric	2009-10	64	Jill Dickinson (64-169)	2008-09
164	Taiwo Oyelola	2008-09	62	Kelly Guarino (62-175)	2015-16
162	Kehinde Oyelola	2008-09	58	Jessica Gerald (58-197)	2009-10
158	Taiwo Oyelola	2007-08	57	Sarah Olson (57-146)	2012-13
	2,000 000 000		46	Sarah Olson (46-150)	2011-12
	nd Average (min. 20 games)	2010.10	45	Jill Dickinson (45-154)	2007-08
10.5	Rayven Johnson (31G/326 rebs)	2012-13	40	Kehinde Oyelola (40-112)	2008-09
8.4	Uju Nwankwo (29G/245 rebs)	2013-14	38	Jessica Gerald (38-144)	2007-08
8.0	Rayven Johnson (29G/232 rebs)	2011-12			
7.6	Uju Nwanwko (31G/236 rebs)	2012-13		Played	1000
6.6	Leah Horton (29G/191rebs)	2014-15	31	Rayven Johnson	2012-13
	Shakia Robinson (29G/190 rebs)	2013-14		SarahOlson	2012-13
6.3	Taiwo Oyelola (29 G/182 rebs)	2009-10		Uju Nwankwo	2012-13
6.1	Uju Nwankwo (30G/183 rebs)	2011-12		Melanie Griffin	2012-13
5.8	Ivana Seric (29 G/169 rebs)	2009-10		Martina Matejcikova	2012-13
5.7	Taiwo Oyelola (29 G/165 rebs)	2008-09		Alyssa Albanese	2012-13
5.6	Kehinde Oyelola (29 G/162 rebs)	2008-09	20	Kimberly Dweck	2012-13
5.6	Taiwo Oyelola (28 G/158 rebs)	2007-08	30	Done by 6 different players	201-15
			29	3 players	2015-16
				4 players	2014-15

## **Division I Single Season Records**

### (competition began in 2006-07)

Done 16 times, twice each by:

	Done 16 times, twice each by:	
	Jill Dickinson	(07-08; 08-09)
	Jackie McCaffrey	(07-08; 08-09)
Field G	oals	
175	Rayven Johnson	2012-13
146	Shakia Robinson	2013-14
127	Rayven Johnson	2011-12
122	Jessica Gerald	2009-10
121	Leah Horton	2014-15
112	Jessica Gerald	2007-08
99	Uju Nwankwo	2013-14
	Kehinde Oyelola	2008-09
97	Martina Matejcikova	2013-14
95	Taiwo Oyelola	2009-10
93	Alyssa Albanese	2014-15
	Denisa Domiterova	2011-12
92	Jessica Gerald	2008-09
Field-G	Goal Attempts	4
455	Rayven Johnson	2012-13
376	Jessica Gerald	2009-10
330	Jessica Gerald	2007-08
325	Rayven Johnson	2011-12
294	Alyssa Albanese	2014-15
274	Jessica Gerald	2008-09
	Kelly Crowe	2006-07
272	Leah Horton	2014-15
265	Denisa Domiterova	2011-12
259	Kehinde Oyelola	2008-09
Field-G	Goal Percentage (min. 2.5 mag	de per game)
.586	Shakia Robinson (29 GP; 146-	249) 2013-14
.497	Uju Nwankwo (30 GP; 91-183	3) 2011-12
.455	Ivana Seric * (15 GP; 45-99)	2007-08
.445	Leah Horton (29GPS; 121-272	2) 2014-15
.438	Nicole Maticka (30 GP; 81-18	5) 2011-12
.419	Ivana Seric (29 GP; 78-186)	2008-09
*Serio	entered NJIT in the 2nd seme	ester of 2007-08
Three-	Point Attempts	
205	Denisa Domiterova	2011-12
175	Kelly Guarino	2015-16
169	Jill Dickinson	2008-09
154	Jill Dickinson	2007-08
150	c 1 01	2011 12

150

146

144

116

112

Sarah Olson

Sarah Olson

Jessica Gerald

Jessica Gerald

Alyssa Albanese

Kehinde Oyelola

Three-	Point Percentage (min. 25 made a	nd .300)
.437	Nicole Maticka (31-71)	2014-15
.425	Jackie McCaffrey (34-80)	2008-09
.390	Sarah Olson (57-146)	2012-13
.379	Jill Dickinson (64-169)	2008-09
.376	Denisa Domiterova (77-205)	2011-12
.357	Kehinde Oyelola (40-112)	2008-09
.329	Colleen Vogel (27-82)	2006-07
Free-Tl	hrows Made (min. 75)	
144	Jessica Gerald (144-198)	2009-10
137	Rayven Johnson (137-184)	2012-13
106	Jessica Gerald (106-140)	2007-08
100	Jessica Gerald (100-133)	2008-09
78	Taiwo Oyelola (78-102)	2007-08
78	Kelly Crowe	2006-07
Free-T	hrow Attempts (min. 100 attempts	s)
184	Rayven Johnson (144-198)	2012-13
140	Jessica Gerald (106-140)	2007-08
133	Jessica Gerald (100-133)	2008-09
114	Uju Nwankwo (73-114)	2013-14
107	Kelly Crowe (78-107)	2006-07
105	Rayven Johnson (71-105)	2011-12
102	Taiwo Oyelola (78-102)	2008-09
Free-T	hrow Percentage (min. 50 made)	
.794	Jackie McCaffrey (50-63)	2007-08
.765	Taiwo Oyelola (78-102)	2008-09
.757	Jessica Gerald (106-140)	2007-08
.754	Taiwo Oyelola (52-69)	2007-08
.745	Rayven Johnson (144-198)	2012-13
.744	Jill Dickinson (64-86)	2006-07

2011-12

2012-13

2007-08

2014-15

2008-09

2008-09

# **Division I Superlatives**

vs. Division I Oppon	ents only
NJIT TEAM	Opponents
91 vs. Norfolk State (11/18/06)	96, South Dakota State (2/8/07)
34 vs. Fairleigh Dickinson (12/19/13) Field Goals Made	38, Utah Valley (2/28/09)
76 at Texas-Pan American (2/2/13)	88, Minnesota (12/28/15)
.569 (29-51) vs. Utah Valley (1/30/10)	633 (38-60), Utah Valley (2/28/09)
17 (17-31) vs. Houston Baptist (1/15/11)	
43(10-43) vs. North Dakota (2/10/11)	시의하다 내용하다 아무리가, 내용자 아이로 있는데 없는데 얼마를 하는데 하다.
.733 (11-15) vs. Chicago State (3/2/13) 3 pt. FG Percentage (min. 10 att.)	
37 vs. Norfolk State (11/18/06)	
51 vs. Lafayette (12/28/06)	
1.000 (19-19) vs. St. Francis (11/20/12) Free Throw Percentage (min. 10 at	
67 vs. Houston Baptist (2/16/13)	
26 vs. Longwood (2/14/09)	
18, three different times	
79, 4400 441044 44104	21, Fairleigh Dickinson (12/12/06)
13 vs. Chicago State (3/3/12)	
13 V3. Circugo State (3/3/12)	11, Hofstra (12/29/08)
	11, South Dakota (2/12/11)
	11, 30dti Dakota (2/12/11)
INDIVIDUAL	S
NJIT TEAM	Opponents
37, Jessica Gerald vs. CSU Bakersfield (1/11/08)	
13, Jessica Gerald vs. CSU Bakersfield (1/11/08) Field Goals Made	
27, Jessica Gerald at Chicago State (1/17/09) Field Goal Attempts	
.833 (10-12) Shakia Robinson at Lehigh (11/11/13)	
9, Rayven Johnson vs. Houston Baptist (1/15/11)	8, Takisha Cranberry, West Virginia (11/26/08)
16, Kelly Guarino at Virginia (12/5/15)	14 Mikayla Railey Minnesota (12/28/15)
10, Keny Guainio at Virginia (1213/13)	14, Courtney Waldon, Chicago State (1/26/08)
	14, Courtney Waldon, Chicago State (2/7/09)
.818 (9-11), Rayven Johnson vs. Houston Baptist (1/15/11) 3 pt. FG Pct (min 5 att.)	1.000 (6-6), Alexis Yackley, South Dakota (2/12/11)
14 (of 16), Jessica Gerald at Maine (11/29/08)	17 (of 22), Becky Fernandes, Longwood (1/4/09)
14 (of 19), Rayven Johnson at Texas-Pan Am (2/2/13)	
19 (14-19), Rayven Johnson at Texas-Pan Am (2/2/13) Free Throw Attempts	
1.000 (10-10), Jessica Gerald vs. Savannah State (2/16/08) <b>FT Pct (min 10)</b>	
20, Leah Horton vs. Lipscomb (2/4/16)	1,000 (10-10), Jasmin Dixon, Chicago State (2/8/08)
18, Rayven Johnson vs. Utah Valley (3/16/13)	23, Lext Martins, Leigh (11/19/13)
10, Alyssa Albanese vs. UMass Lowell (3/4/14)	13 Johnell Burts Saint Peter's (11/14/07)
10, Alyssa Albanese vs. Fairleigh Dickinson (12/19/13)	13, 75 men barta, same recers (17, 17, 17, 17, 17)
9, Alana Dudley vs. Lipscomb (2/4/16)	
7, Kelly Crowe vs. Monmouth (1/23/07)	8, Alex Bentley, Penn State (12/23/12)
7, Taiwo Oyelola vs. Houston Baptist (2/18/10)	8, MaHogany Daniel, Texas-Pan American (2/3/07)
	8, Ivy Smith, Savannah State (2/25/08)
9, Nicole Maticka vs. Colgate (2/5/13)	10, Ali Ridge, Wagner (1/18/07)
9, Nicole Maticka vs. Longwood (2/26/12)	

## **Year-by-Year**

NOTE: the NCAA recognizes only games against varsity teams from 4-year degree granting institutions as official contests; games against JV teams, club teams and others are listed for the historical record, but are not included in official won-lost records.

2/16 at Mt. St. Mary (NY) 2/17 at Upsala 2/20 at St. Elizabeth Coach: Bill Avant

<b>63%</b>	f	× /	(0-	1 -

11/22	at Drew	L	32-65
11/23	vs. Johns Hopkins	L	37-80
12/2	ST. ELIZABETH	L	40-73
12/4	at Upsala	L	47-57
12/10	at FDU-Madison	L	21-86
12/12	at St. Thomas Aquinas	L	24-76
12/13	vs. Old Westbury	L	36-71
12/18	OLD WESTBURY	L	51-64
1/7	at William Paterson	L	24-73
1/30	at Bloomfield	L	48-66
1/27	at Old Westbury	L	23-75
	at Georgian Court	L	18-81
2/3	RUTGERS-NEWARK	L	36-103
2/9	DOMINICAN (NY)	L	47-76
2/11	at St. Elizabeth	L	45-71
WIAC	(0-3)		

### 1987-88 (2-11)

	1701 00 (2 11)		
	Greensboro	L	33-62
	St. Elizabeth	L	32-53
	Bloomfield	L	29-85
	FDU-Madison	L	31-70
	Vassar	L	52-54
	Upsala	L	56-79
	Nazareth	L	43-103
	Notre Dame College	L	36-52
1/30	at Caldwell	L	70-81
	Drew		L 34-53
2/10	NY MARITIME	W	47-31
	Bloomfield	L	37-85
	VASSAR	W	62-59
Coach:	Dave DeNure		

### 1988-89

No Team

Coach: John Speiss

### 1989-90 (0-12)

	1989-90 (0
1/8	at FDU-Madison
1/13	FDU-MADISON
1/20	at Mt. St. Vincent
1/23	at MT. ST. MARY (NY)
1/27	ST. ELIZABETH
1/29	at Bloomfield
2/5	at Caldwell
2/7	at Drew
2/8	RI OOMEIELD

### 1990-91 (3-17)

Yeshiva	W	40-23
Mt. St. Vincent	L	24-68
St. Elizabeth	L	25-68
Drew		L 17-55
Caldwell	L	20-77
Centenary (NJ)	L	33-66
FDU-Madison	L	30-64
Mt. St. Mary (NY)	L	22-65
Upsala	L	24-70
Hunter	L	27-77
Caldwell	L	21-74
NY Maritime	W	39-24
St. Elizabeth	L	20-67
Mt. St. Mary (NY)	L	28-76
NY Maritime	L	61-69
FDU-Madison	L	38-71
Upsala	L	43-90
Yeshiva	W	54-32
Centenary *	L	40-60

### Coach: Brenda Zabriskie

### 1991-92 (8-14)

11/22	vs. Medgar Evers	W	39-37
11/23	vs. Mt. St. Vincent	L	39-64
11/26	MT. ST. VINCENT	L	27-38
12/5	ST. ELIZABETH*	L	52-86
12/9	at FDU-Madison*	L	35-83
12/11	YESHIVA	W	63-24
12/12	HUNTER	L	53-76
1/13	MT. ST. MARY (NY)*	L	54-79
1/22	N.Y. MARITIME	W	80-18
1/24	at St. Elizabeth*	L	59-71
1/30	NEW ROCHELLE	W	71-40
1/31	YORK (NY)	W	62-51
2/3	UPSALA*	L	62-95
2/4	FDU-MADISON*	L	38-72
2/10	at York (NY)	W	67-58
2/13	at Upsala*	L	54-84
2/15	CENTENARY	L	64-66
2/17	at Yeshiva	W	69-35
2/19	Centenary (NJ) *	L	55-81
2/22	at Drew	L	50-66
	at NY Maritime	W	53-25
2/26	at Mt. St. Mary (NY) *	L	35-64
* WIAC	(0-8)		

Coach: Brenda Zabriskie



Maria Ruban

### 1992-93 (8-14)

	1992-93 (8-14)		
11/21	YORK (NY)	W	52-50
11/24	at Upsala*	L	49-81
11/30	OLD WESTBURY	L	56-65
12/3	ST. ELIZABETH*	L	43-53
12/5	DREW	L	59-67
12/7	FDU-MADISON*	L	46-71
12/8	at New Rochelle	W	79-37
1/11	CCNY	W	62-43
1/13	at York (NY)	L	37-39
1/16	MT. ST. VINCENT**	W	71-45
1/18	at Centenary (NJ) *	L	52-74
1/22	at St. Elizabeth*	Lot	57-64
1/23	at Mt. St. Mary (NY)*	L	41-67
1/26	at Stevens Tech**	W	57-28
1/30	at NY Maritime**	W	64-16
2/1	UPSALA*	L	57-62
2/2	at FDU-Madison*	L	45-77
2/9	STEVENS TECH**	W	71-25
2/6	at Mt. St. Vincent**	L	37-39
2/15	at Yeshiva**	W	62-17
2/17	CENTENARY*	L	38-65
2/23	MT. ST. MARY (NY) *	L	47-63
* WIAC	C (0-10)		
** 110	/F 1\		

\*\* IAC (5-1)

Coach: Brenda Zabriskie

	1993-94 (13-8)			1995	-96 (16-5)			12/7	vs. John Jay	W	53-49
11/23	UPSALA*	L	51-93	11/21	DREW	L	62-71	12/11	ST. JOSEPH'S (NY)*	W	75-53
11/29	DREW	W	63-62	11/29	at St. Elizabeth	W	63-36	1/7	at Richard Stockton	L	42-84
12/1	at St. Elizabeth*	L	53-59	12/2	vs CCNY	W	57-55	1/13	at Centenary (NJ) *	L	56-75
12/4	at Mt. St. Mary (NY)*	L	58-76	12/3	at Manhattanville	L	55-61	1/15	at York (NY)	W	58-34
12/6	at FDU-Madison*	L	48-60	12/5	MT. ST. VINCENT	W	82-48	1/21	QUEENS (NY)	L	46-70
12/10	vs. Medgar Evers	W	68-48	12/7	at Staten Island	W	52-45	1/23	MT, ST. VINCENT	L	43-65
12/11	vs. Baruch	W	62-54	1/6	STOCKTON	L	50-57	1/27	ST. JOSEPH'S(BkIn)*	W	73-55
1/10	at CCNY	W	53-52	1/10	at York (NY)	W	80-37	1/30	FDU-MADISON	L	47-64
1/15	MT. ST. VINCENT	W	58-56	1/13	at Mt. St. Vincent	W	70-52	2/1	at Caldwell	L	
1/22	at Staten Island	W	67-55	1/15	at Centenary (NJ)	W	73-66	2/3	at CENTENARY (NJ) *	L	51-82
1/25	BARUCH	W	57-53	1/25	at FDU-Madison	L	43-49	2/5	ST. ELIZABETH	W	52-42
1/27	FDU-MADISON*	L	57-68	1/30	ST. ELIZABETH	W	59-42	2/7	STATEN ISLAND	L	51-62
1/29	ST. ELIZABETH*	W	65-56	2/5	CENTENARY (NJ)	W	76-72	2/13	BARD		W
2/7	CENTENARY (NJ)*	W	84-59	2/7	at. Mt. St. Mary (NY)	L	41-59	58-46			
2/14	at Upsala*	L	53-71	2/9	HUNTER	W	62-42	2/17	ST. JOSEPH'S (NY)*	L	52-53
2/16	at Medgar Evers	L	73-86	2/12	at Baruch	W	91-37	2/20	at St. Elizabeth*	L	39-65
2/19	NY MARITIME	W	40-12	2/14	NY MARITIME	W	88-15	2/22	at Mt. St. Mary (NY)	L	44-81
2/22	at Manhattanville	L	45-48	2/18	at Bard	W	74-35	* WIA	(3-4)		
2/25	NY MARITIME+	W	67-12	2/19	ST. JOSEPH'S (NY)	W	73-24	Coach:	Bill McColl		
2/26	MT. ST. VINCENT+	W	60-49	2/24	YESHIVA	W	92-12				
2/28	at Centenary (NJ)*	W	61-36	2/25	MT. ST. VINCENT	W	60-43		1997-98 (5-21)		
* WIAC				* WIAC					First year Division II		
	ournament				Maureen O'Neil				at St. Rose*	L	27-122
	renda Zabriskie-DeNure				•			11/17	CALDWELL	L	60-77
					1996-97 (7-15)			11/23	at Bridgeport	L	44-81
	1994-95 (12-11)			11/22	at Rutgers-Newark	L	33-74	11/28	vs. Bloomfield	W	59-53
	at Drew	W	59-58	11/23	vs. Manhattanville	L	36-68	11/29	at Molloy*	L	54-63
11/30	ST. ELIZABETH*	L	48-53	12/2	GEORGIAN COURT	L	21-74	12/3	DOWLING*	L	65-76
12/7	STATEN ISLAND	L	68-72	12/4	at Mt. St. Vincent	W	60-50	12/6	at Mercy*	L	67-76
1/5	at Warner Southern	L	48-65	12/5	at Montclair State	L	38-85	12/8	at Concordia (NY)*	L	65-77
1/6	vs. Bethel	L	55-77	100				12/10	at Adelphi*	L	52-76
1/7	vs Houten	L	39-58		1 100				SOUTHAMPTON*	L	56-87
1/9	CCNY	W	68-66					1/5	at Dist, Of Columbia	L	50-59
1/11	at York (NY)	L	33-34	( )				1/7	CW POST*	L	47-70
1/14	at Mt. St. Vincent*	L	52-53					1/10	at Dowling*	L	57-88
1/16	at Centenary (NJ) *	W	69-57					1/14	QUEENS (NY)*	W	50-48
1/18	at St. Elizabeth*	Lot	69-73		ALL VALUE			1/17	PHILADELPHIA TEXTILE*	L	64-93
1/21	BARUCH	W	54-45	10	NUIT			1/19	at C.W. Post*	L	45-63
1/24	ST. JOSEPH'S (NY)	W	74-29	2	"EN ANDERS			1/21	at Molloy*	L	38-61
1/26	FDU-MADISON*	L	40-69					1/24	MERCY*	L	59-67
1/28	OLD WESTBURY	W	68-37	-		100	<b>2</b>	1/28	at Queens (NY)*	W	66-57
2/2	at Richard Stockton	L	46-65		Alex 🎍		7	1/31	MOLLOY	L	53-66
2/6	CENTENARY (NJ) *	W	62-59					2/4	at Philadelphia Textile*	L	54-83
2/8	MT. ST. MARY (NY) *	L	57-75					2/7	CONCORDIA (NY)*	W	70-65
2/10	at Lehman	W	89-42					2/11	at Southampton*	L	52-79
	MEDGAR EVERS	W	76-63					2/14	DIST. OF COLUMBIA	W	62-51
2/15						H		2/18	ADELPHI*	1	48-59
	MANHATTANVILLE	\//									
2/15 2/20 2/23	MANHATTANVILLE	W	70-50 77-26							1	
	vs. Yeshiva + vs. Mt. St. Vincent+	W W	77-26 53-46					2/21	ST. ROSE* York Collegiate Athletic Conference	L e (3-17	30-63

Jordan Ireland

+ IAC Tournament

Coach: Brenda Zabriskie-DeNure


## Year-by-Year

	1998-99 (11-16)			
11/27	at District of Columbia	L	75-87	
11/28	vs. Elizabeth City	L	55-80	
12/2	ADELPHI*	1	65-69	
12/5	MOLLOY*	W	62-56	
12/9	at Philadelphia Textile*	L	49-86	
12/12	ST. ROSE*	L	64-98	
1/2	DOWLING*	1	62-75	
1/4	CONCORDIA (NY)*	L	56-66	
1/6	at Southampton*	L	48-72	
1/9	at New York Tech*	W	55-42	
1/13	QUEENS (NY)*	W	68-44	
1/16	at Mercy*	W	54-47	
1/18	CW POST*	W 3ot	62-59	
1/20	at Adelphi*	Lot	56-58	
1/23	at St. Augustine	L	43-74	
1/25	at Molloy*	W	65-57	
1/27	PHILADELPHIA TEXTILE*	L	45-71	
1/30	at St. Rose*	L	40-81	
2/1	DOWLING*	W	65-61	
2/3	at Concordia (NY)*	W	61-50	
2/6	SOUTHAMPTON*	L	52-63	
2/7	DIST. OF COLUMBIA	L	55-57	
2/10	NEW YORK TECH*	W	75-32	
2/13	at Queens (NY)*	W	53-49	
2/17	MERCY*	W	54-41	
2/20	at C.W. Post*	L	51-59	
2/23	at Southampton+	L	51-74	
		10 101		

\* New York Collegiate Athletic Conference (9-12)

+ NYCAC Tournament

Coach: Kim Barnes Arico



Leah Horton

#### 1999-2000 (11-16) 11/20 at College of New Jersey 53-77 11/21 vs. Lehman 74-56 11/23 ST. PAUL'S Lot 62-66 12/1 ADELPHI\* 58-75 L 74-61 12/4 at New York Tech\* W 12/8 PHILADELPHIA\* L 69-78 12/11 at Queens (NY)\* W 72-59 12/19 ST. ROSE\* 51-87 1/5 MOLLOY\* 61-68 1/8 at Mercy\* 46-77 1/12 DOWLING\* W 57-49 1/15 at C.W. Post\* 64-75 1/17 CONCORDIA (NY)\* 85-59 56-78 1/19 at Adelphi\* L 1/22 **NEW YORK TECH\*** W 77-51 1/26 at Philadelphia\* L 52-81 1/29 QUEENS (NY)\* 64-54 2/2 SOUTHAMPTON\* 58-80 L 2/5 at Molloy\* W 72-70 2/9 MERCY\* 52-64 L 2/12 at Dowling\* W 72-52 C.W. POST\* 64-51 2/18 ST. AUGUSTINE 56-58 L 2/20 at Concordia (NY)\* W 72-65 at Southampton\* 2/23 53-79

2/29 at Philadelphia+ L 65-80
\* New York Collegiate Athletic Conference (10-12)

+ NYCAC Tournament

2/26

Coach: Sharon Manning Beverly

at St. Rose\*

### 2000-01 (4-23)

42-94

	2000-01 (4-23)		
11/21	DOMINICAN (NY)*	L	44-67
11/27	KUTZTOWN	L	63-85
11/29	at Goldey-Beacom*	W	73-52
12/2	at USP*	L	46-61
12/4	SOUTHAMPTON	L	51-74
12/6	at Nyack*	L	49-67
12/9	at Wilmington (DE)*	L	52-74
12/15	HOLY FAMILY*	L	30-72
12/19	BLOOMFIELD*	L	48-65
1/2	at Eckerd	L	52-84
1/3	at St. Leo	L	49-80
1/9	GEORGIAN COURT*	L	53-65
1/11	at Teikyo Post*	L	67-78
1/13	at Felician*	L	54-74
1/17	at Dominican (NY)*	L	42-79
1/20	at Bloomfield*	L	58-62
1/27	USP*		L 56-79
1/30	CALDWELL*	L	56-78
2/1	at Georgian Court*	L	66-68
2/3	GOLDEY-BEACOM*	W	57-56
2/6	TEIKYO POST*	W	62-60

2/7 NYACK\* 68-83 2/10 FELICIAN\* 58-73 2/12 at Caldwell\* 52-72 WILMINGTON (DE)\* 2/14 62-47 2/17 at Holy Family\* 55-72 2/21 at New Haven 63-90

\* Central Atlantic Collegiate Conference (4-18) Coach: Sharon Manning Beverly

#### 11.00

	2001-02 (15-12)		
11/17	vs. Lynn	L	53-59
11/18	vs. Mercy	W	73-68
11/20	at Southampton	L	60-95
11/27	NYACK*	W	77-63
12/1	at Wilmington (DE)*	W	71-43
12/5	DOMINICAN (NY)*	L	65-78
12/8	at Felician*	L	69-77
12/10	at Caldwell*	L	60-80
12/15	GEORGIAN COURT*	W	64-51
12/22	USP*		W
64-51			
1/3	TEIKYO POST*	W	79-49
1/5	at Holy Family*	L	44-65
1/8	at Bloomfield*	L	62-75
1/10	at Dominican (NY)*	W	72-65
1/15	FELICIAN*	W	76-73
1/19	at Goldey-Beacom*	W	63-42
1/23	at Nyack*	W	91-84
1/26	CALDWELL*	W ot	74-70
2/2	HOLY FAMILY*	L	53-71
2/5	at Teikyo Post*	W	88-58
2/7	at Georgian Court*	W	76-53
2/9	GOLDEY-BEACOM*	W	76-45
2/12	at USP*	L	60-79
2/14	BLOOMFIELD*	L	62-67
2/16	WILMINGTON (DE)*	W	83-54
2/18	at Kutztown	L	59-69
2/23	NEW HAVEN	1	53-72
* Centra	al Atlantic Collegiate Conference	(14-8, 4	th/12)
Coach:	Sharon Manning Beverly		

Coach:	Sharon Manning Beverly		
	2002-03 (16-12)		
11/22	vs. Stonehill	L	64-80
11/23	vs. La Roche	W	85-52
11/26	NYACK*	W	63-56
12/1	KUTZTOWN	L	67-70
12/4	at Wilmington (DE)*	W	64-39
12/7	at Dominican (NY)*	W	77-69
12/10	at Goldey-Beacom*	W	67-35
12/14	at Felician*	W	76-67
12/21	at Georgian Court*	L	51-67
12/30	at Eckerd	L	56-66
1/2	at St. Leo	L	40-96
1/5	USP*		W

81-51			
1/7	at Caldwell*	L	57-68
1/9	TEIKYO POST*	W	74-38
1/14	at Bloomfield*	L	64-65
1/16	DOMINICAN (NY)*	W	60-56
1/18	at Holy Family*	L	69-79
1/21	FELICIAN*	W	82-77
1/25	GOLDEY-BEACOM*	W	73-60
1/28	at Nyack*	W	69-61
2/1	CALDWELL*	W	53-51
2/5	at Teikyo Post*	L	59-65
2/8	HOLY FAMILY*	L	50-61
2/11	at USP*	L	55-58
2/15	BLOOMFIELD*	W	59-56
2/19	GEORGIAN COURT*	W	77-54
2/22	WILMINGTON (DE)*	W	72-50
2/26	at Caldwell+	L	63-64
	al Atlantic Collegiate Conference Tournament	(15-7, 4	4th/12)

### 2003-04 (12-16)

Coach: Kim Bowen

11/21	at Assumption	L	43-66		
11/22	vs. Stonehill	L	56-73		
11/25	at Nyack*	W	79-61		
12/3	WILMINGTON (DE)*	W	62-50		
12/9	at Felician*	L	52-56		
12/12	at American International	L	52-86		
12/13	vs. Southern Connecticut	L	33-67		
12/20	GEORGIAN COURT*	W	68-49		
12/30	at Kutztown	W	67-59		
1/5	CALDWELL*	L	68-71		
1/8	TEIKYO POST*	L	56-68		
1/13	BLOOMFIELD*	W	73-64		
1/15	at Dominican (NY)*	L	58-73		
1/17	at Holy Family*	L	58-93		
1/24	at Goldey-Beacom*	W	67-60		
1/27	NYACK*	W	68-52		
1/29	at USP*	L	61-65		
1/31	at Caldwell*	W ot	91-89		
2/2	DOMINICAN (NY)*	L	61-67		
2/4	at Teikyo Post*	W 2 of	97-94		
2/7	HOLY FAMILY*	L	52-84		
2/10	USP*		L 71-74		
2/14	at Bloomfield*	L	73-75		
2/18	at Georgian Court*	L	75-76		
2/21	at Wilmington (DE)*	W	54-45		
2/24	FELICIAN*	W	78-40		
2/26	GOLDEY-BEACOM*	W	68-43		
3/2	at USP+	L	52-92		
	al Atlantic Collegiate Conference	(11-11,	T-6th/12)		
	Tournament				
Coach: Kim Bowen Lusk					



# **2004-05 (18-12)** 11/15 ASSUMPTION

L 48-54

1 11 13	713301111 11011	_	10 31	
11/19	vs. East Stroudsburg^	W	66-55	
11/20	at Kutztown^	Lot	68-69	
11/30	at Felician*	W	65-55	
12/2	GOLDEY-BEACOM*	W	98-72	
12/4	HOLY FAMILY*	L	53-73	
12/7	at Post (CT)*	W	62-49	
12/11	at USP*	L	55-70	
12/29	at Bryant#	L	59-70	
12/30	vs. American International	L	58-77	
1/5	WILMINGTON (DE)*	L	72-74	
1/11	at Caldwell*	W	70-52	
1/15	at Bloomfield *	L	68-84	
1/18	DOMINICAN (NY)*	W	47-35	
1/20	at Nyack*	W	73-46	
1/25	FELICIAN*	W	62-56	
1/27	at Goldey-Beacom*	W	83-54	
1/29	at Holy Family *	L	59-77	
2/1	POST (CT)*	W	77-49	
2/5	USP*		W	
61-44				
2/8	GEORGIAN COURT*	W	71-63	
2/12	at Wilmington (DE)*	L	69-78	
2/15	CALDWELL*	W	77-56	
2/19	BLOOMFIELD*	W	73-55	
2/22	at Dominican (NY)*	W	68-64	
2/25	NYACK*	W	73-40	
2/26	at Georgian Court*	W	82-52	
3/2	DOMINCAN (NY) \$	W	67-45	
3/4	vs. Holy Family \$	L	73-84	

3/11	at Philadelphia U. !	L	56-63
* Cent	ral Atlantic Collegiate Conference	(16-6.	4th/12)
^Kutzt	own University Classic		
#Comf	ort Suites Holiday Classic		
\$CAC	Tournament		
!ECAC	Tournament at Philadelphia (1st p	oostseas	on ap-
pearar	ce in program history)		
Coach	: Kim Bowen Lusk		

### 2005-06 (17-10)

11/22	KUTZTOWN	W	49-40
11/29	CALDWELL*	W	61-57
12/1	HOLY FAMILY*	L	46-58
12/3	at Goldey-Beacom*	W	76-69
12/6	at Bloomfield*	L	59-67
12/10	NYACK*	W	66-35
12/12	at Georgian Court*	W	74-57
12/28	vs. Nebraska-Kearney^	L	50-76
12/29	vs. Virginia-Wise^	W	79-63
1/7	at USP*	L	53-55
1/10	WILMINGTON (DE) *	W	70-46
1/12	FELICIAN*	W	51-33
1/19	at Post (CT)*	W	79-66
1/21	DOMINICAN (NY)*	L	60-65
1/24	at Wilmington DE)*	W	55-53
1/26	BLOOMFIELD*	L	60-67
1/28	GOLDEY-BEACOM*	W	68-55
1/31	at Nyack*	W	64-49
2/2	USP*		L 56-59
2/4	at Felician*	W	71-66
2/7	at Dominican (NY)*	W	77-72
2/11	PHILADELPHIA*	L	61-72
2/14	at Holy Family*	L	56-68
2/18	at Caldwell*	L	45-52
2/21	GEORGIAN COURT*	W	76-58
2/25	POST (CT) *	W	76-52
*CACC	(15-9, 6th/13)		
	Padre Island Shootout		
Coach:	Kim Bowen Lusk		

2006-07 (4-24)

	2006-07 (4-24)		
	First year Division I		
11/13	MORGAN STATE	L	55-63
11/17	vs. North Florida ^	L	46-52
11/18	vs. Norfolk State ^	W	91-70
11/21	WILMINGTON (DE)	W	86-54
11/26	at UMBC	L	51-78
11/28	SAINT PETER'S	L	61-67
12/2	at Winston-Salem State	L	41-72
12/6	at Princeton	L	51-75
12/9	LEHIGH	L	44-70
12/12	at Fairleigh Dickinson	L	69-78
12/22	ST. FRANCIS (NY)	L	36-59
12/28	at Lafayette	W	70-59
1/4	at Cornell	L	42-65

# **Year-by-Year**

1/6	at Long Island	L	51-60	11/28	vs. West Virginia +	L	42-76	
1/11	at Texas A&M Kingsville	L	57-66		at Maine +	W	68-60	
1/13	at Texas-Pan American	L	44-55	12/5	at Lafayette	L	49-70	
1/18	at Wagner	L	41-61	12/9	at Albany (NY)	W	58-47	
1/23	MONMOUTH	L	54-58	12/18	LEHIGH	L	54-65	
1/27	IPFW		L 70-81		vs. Hofstra #	L	54-65	
2/1	UTAH VALLEY STATE	L	48-79		vs. William & Mary #	L	46-58	
2/3	TEXAS-PAN AMERICAN	L	57-70	1/4	at Longwood	Lot	80-84	
2/8	at South Dakota State	L	30-96	1/7	at UMass	L	50-63	
2/10	at North Dakota State	L	49-81	1/9	at Yale	L	66-74	
2/17	LONGWOOD	W	50-38	1/11	at Savannah State	W	65-56	
2/20	at IPFW	L	43-58	1/15	at Fairleigh Dickinson	W	79-69	
2/24	at Utah Valley State	L	40-71	1/17	at Chicago State	L	60-71	
3/1	NORTH DAKOTA STATE	L	54-73	1/21	at Boston College	1	50-78	
3/3	SOUTH DAKOTA STATE	L	47-72	1/24	TEXAS-PAN AMERICAN	W	69-54	
	wood Tournament	-	7	1/28	at Bryant	L	62-66	
	Kim Bowen Lusk			2/7	CHICAGO STATE	L	64-66	
				2/12	UTAH VALLEY	L	58-70	
	2007-08 (10-19)			2/14	LONGWOOD	W	83-67	
11/11	at St. Francis (NY)	L	54-58	2/18	BRYANT	L	47-48	
3.45.33	at Saint Peter's	L	52-68	2/21	at Texas-Pan American	Ĺ	56-68	
11/28	UMBC	W	58-44	2/24	SAVANNAH STATE	W	68-41	
12/1	LAFAYETTE	L	53-61	2/28	at Utah Valley	L	86-94	
12/5	PRINCETON	L	45-56	3/5	at Utah Valley^	Ĺ	66-75	
12/8	at Lehigh	L	58-73	3/6	vs. Savannah State^	Ĺ	56-64	
12/12	LONG ISLAND	L	63-67	3/7	vs. Texas-Pan American^	W	49-45	
12/21	WAGNER	W	55-54		River Company Classic, hosted by		73.73	
12/28	at Saint Joseph's (PA) +	L	59-68		Peter's Holiday Classic, hosted by		eter's	
12/29	vs. Davidson +	L	48-55		onal Division I Independent Tourn			
1/3	COLUMBIA	L	48-65		Margaret McKeon			
1/8	at Texas-Pan American	W	67-61					
1/11	vs. Cal State-Bakersfield	W	76-61		2009-10 (11-18)			
1/15	CORNELL	L	60-75	11/15	at Penn State	1	57-79	
1/19	LONGWOOD	L	55-62		WAGNER	W	68-56	
1/24	at Monmouth	L	62-79	11/19	ALBANY	L	49-52	
1/26	CHICAGO STATE	W	66-57	11/21	MAINE	W	63-50	
1/28	TEXAS-PAN AMERICAN	W	65-56	11/24	at American	L	57-65	
2/7	at Utah Valley	L	69-78		at Rhode Island	L	47-51	
2/9	at Chicago State	L	60-80	12/3	at Marquette	L	41-81	
2/14	MORGAN STATE	L	45-59	12/9		W	52-41	
2/16	UTAH VALLEY	W	82-72	12/18	at Lehigh	L	38-64	
2/25	at Savannah State	L	58-65	12/20	UMASS	L	59-70	
3/2	at Longwood	L	49-60	12/29	at Virginia Tech #	L	51-67	
3/6	vs. Florida Gulf Coast^	L	63-75	12/30	vs. Central Conn. State#	W	69-66	
3/7	at Texas-Pan American^	W	59-49	1/4	FAIRLEIGH DICKINSON	W	69-61	
3/8	vs. Utah Valley^	W	77-72	1/9	YALE		L 58-68	
+ Saint	Joseph's (PA) Hilton Philadelphia H	lawk (	Classic	1/12	HARVARD	L	53-69	
^ Natio	onal Division I Independent Tourna	ment		1/14	at Texas-Pan American*	L	54-62	
Coach:	Margaret McKeon			1/16	at Houston Baptist*	W	83-70	
	2000 00 10 001			1/23	CHICAGO STATE*	W	60-56	
4414	2008-09 (8-21)	4	62.70	1/30	UTAH VALLEY*	W	79-69	
	AMERICAN	L	63-70	2/6	at Savannah State	L ot	51-54	
	at Wagner	L	73-82	2/18	<b>HOUSTON BAPTIST*</b>	W	72-46	
11/25	at Fordham	L	45-57					

2/20	TEXAS-PAN AMERICAN*	W	70-66
2/23	at North Dakota*	L	44-69
2/25	SOUTH DAKOTA*	W	55-53
2/28	NORTH DAKOTA*	L	49-59
3/4	at Utah Valley*	L	61-70
3/6	at Chicago State*	L	51-69
3/7	at South Dakota*	L	48-59
3/11	vs. South Dakota^	L	49-57
*Great	West Conference games (6-6, t-4	th/7)	
^ Grea	t West Conference Tournament		
# Hilto	n Garden Classic, hosted by Virgir	ia Tech	
Coach:	Margaret McKeon		

### 2010-11(7-21)

11/14	NAVY	L	55-72
11/17	at Colgate	L	58-85
11/20	RHODE ISLAND	L	51-57
11/24	DELAWARE STATE	Lot	74-82
11/27	PENN	W	74-63
12/1	at Manhattan	L	48-62
12/7	at Wagner	L	55-71
12/9	LEHIGH	L	45-53
12/19	at Missouri	L	37-72
12/22	HOWARD	W	60-57
1/3	at Fairleigh Dickinson	L	41-59
1/6	at Brown	W	63-61
1/9	at Harvard	L	64-76
1/12	TEXAS-PAN AMERICAN*	W	68-60
1/15	<b>HOUSTON BAPTIST*</b>	W	82-55



Ruta Vetra



Cam	prin	\na	nn
Cum	Cilli	Jpu	

12/3 BUCKNELL

12/7 at Lehigh

12/18 COLGATE

12/11 RIDER

1/20	at DePaul	L	43-90
1/22	at Chicago State*	L	42-83
1/29	at Utah Valley*	W	52-52
2/3	SAVANNAH STATE	W	59-49
2/10	NORTH DAKOTA*	L	51-67
2/12	SOUTH DAKOTA*	L	40-76
2/17	at Houston Baptist*	L	66-71
2/19	at Texas-Pan American*	L	53-72
2/24	at South Dakota*	L	28-72
2/26	at North Dakota*	L	37-58
3/3	UTAH VALLEY*	L	50-67
3/5	CHICAGO STATE*	L	43-66
3/9	vs. North Dakota ^	L	56-83
* Great	West Conference games (3-9, 6	5th/7)	
^ Great	West Conference Tournament		
Coach:	Margaret McKeon		
	2011-12 (13-17	)	
11/13	BROWN	W	70-66
11/16	FAIRLEIGH DICKINSON	L	57-68
11/19	WAGNER	W	68-65
11/23	at Delaware State	W	65-49
11/27	MANHATTAN	L	66-75

W 54-53

L 37-61

L 50-60

L 44-54

12/21	SAINT PETER'S	W (ot	) 66-59		
12/29	vs. Buffalo\$	L	53-66		
12/30	vs. New Hampshire \$	L	71-79		
1/3	at Navy	L	51-67		
1/5	at Howard	L	31-58		
1/11	at Penn	W	52-48		
1/14	at Longwood	L	71-72		
1/19	at Houston Baptist*	W	69-52		
1/21	at Texas-Pan American*	W	41-40		
1/26	NORTH DAKOTA*	L	55-65		
1/28	UTAH VALLEY*	L	54-61		
2/4	at Chicago State*	L	70-86		
2/9	at Utah Valley*	W	48-46		
2/11	at North Dakota*	L	42-68		
2/16	TEXAS-PAN AMERICAN*	W	61-52		
2/18	HOUSTON BAPTIST*	W	88-28		
2/26	LONGWOOD	L	66-69		
3/3	CHICAGO STATE*	W	69-49		
3/8	vs. Houston Baptist^	W	61-42		
3/9	vs. Utah Valley^	L	52-63		
* Great	West Conference games (6-4, 3	rd/6)			
^ Great	West Conference Tournament				
	\$ Cyclone Challenge (at Iowa State)				
Coach:	Margaret McKeon				

### 2012-13 (16-15)

L 66-69

W 53-51

11/9 at Seton Hall

11/12 at Rider

11/12	at Muel	VV	22-21
11/15	CENTENARY (NJ)	W	72-37
11/18	<b>RUTGERS-NEWARK</b>	W	90-31
11/20	ST. FRANCIS (Brooklyn)	W	73-61
11/25	STONY BROOK	L	34-59
11/28	at UAlbany	L	41-76
12/1	NORTHEASTERN	L	45-59
12/5	at Fairleigh Dickinson	L	58-67
12/8	DELAWARE STATE	W	55-42
12/11	at Saint Peter's	W	62-35
12/21	at VCU	L	52-64
12/23	at Penn State	L	37-82
12/28	at St. John's	L	37-55
12/30	RHODE ISLAND	W	48-44
1/3	at Colgate	L	36-72
1/5	LEHIGH	L	45-46
1/8	at Bucknell	L	35-52
1/12	TEXAS-PAN AMERICAN*	W	60-55
1/15	at Brown	L	51-53
1/19	at Chicago State*	L	57-58
1/24	HOWARD	L	33-46
1/26	UTAH VALLEY*	W	49-46
2/2	at Texas-Pan American*	W ot	81-75
2/5	COLGATE	W	53-51
2/9	at Utah Valley*	L	47-64
2/16	<b>HOUSTON BAPTIST*</b>	W	77-48

3/2	CHICAGO STATE*	W	59-33
3/9	at Houston Baptist*	W	65-49
3/15	vs. #3 Chicago State^	W	52-42
3/16	vs. #1 Utah Valley^	W	52-42
* Grea	t West Conference games (6-2;	2nd out of	5 teams)
^ Grea	t West Conference Tournament		
NJIT w	ins Great West Conference Tourn	nament; Fi	rst
womer	n's basketball championship at a	ny level (N	ICAA Divi-
sion I,	Division II, or Division III, the firs	t season o	f which
was 19	986-87).		
Coach	: Steve Lanpher		

## **2013-14 (8-21)**11/8 at Stony Brook

11/11 at Lehigh

11/17 at Howard

11/20 at LIU Brooklyn 11/23 at Northeastern

11/13 NEW HAMPSHIRE

L 44-50

L 72-77

L 40-53

L 73-80 W 60-58

L 55-79

11/26	St. Francis Brooklyn	L	53-58
11/30	BUCKNELL	W	61-59
12/2	at South Dakota State	L	46-71
12/5	LAFAYETTE	1	45-61
12/7	at Rhode Island	L	42-57
12/10	UALBANY	L	64-75
12/19	FAIRLEIGH DICKINSON	W	84-71
12/21	at Seton Hall	L	48-74
12/28	VCU	L	72-77
12/30	WAGNER	W	58-52
1/2	CLEMSON	L	37-84
1/5	MARSHALL	L	56-57
1/7	at Delaware State	Lot	72-75
1/11	BROWN	W	48-43
1/15	HARVARD	L	56-75
1/18	DARTMOUTH	L	45-48
1/25	at Penn	L	48-84
1/29	at Maryland Eastern Shore	L	61-68
2/3	at Southern IIIEdwardsville	L	54-59
2/17	RUTGERS-NEWARK	W	71-42
2/22	at Incarnate Word	W	57-48
3/4	UMASS LOWELL	W	87-75
3/8	at Hofstra	L	68-77
Coach:	Steve Lanpher		

### 2014-15 (12-17)

	2014-15 (12-17)		
11/14	at New Hampshire	L	56-61
11/16	at Dartmouth	Lot	63-68
11/19	at Fairleigh Dickinson	W	68-64
11/21	LEHIGH	L	54-74
11/25	ST. FRANCIS BROOKLYN	W ot	57-50
11/28	at Florida Atlantic	W	65-57
11/29	vs. North Dakota State	L	48-60
12/2	WAGNER	W	60-54
12/6	BINGHAMTON	W	52-48

# **Year-by-Year**

12/9	HOFSTRA	L	47-62
12/11	LIU BROOKLYN	L	48-57
12/14	at St. John's	L	42-66
12/19	at Seton Hall	L	62-74
12/21	at Lafayette	L	50-66
12/29	at Clemson	L	47-64
1/2	at Wofford	W	76-50
1/4	CHICAGO STATE	W	59-48
1/7	TEXAS-PAN AMERICAN	W	59-54
1/12	COLUMBIA	L	38-45
1/18	at Harvard	L	54-66
1/20	at Brown	L	39-67
1/24	PENN	L	29-59
2/5	DELAWARE STATE	Lot	54-56
2/7	ST. JOSEPH'S (VT)	W	92-39
2/11	MORGAN STATE	W	52-49
2/16	at Texas-Pan American	L	53-54
2/24	MARYLAND EASTERN SHORE	W	70-41
2/27	ST. JOSEPH'S BROOKLYN	W	78-35
3/3	at UMass Lowell	L	51-60
Coach:	Steve Lanpher		

### 2015-16 (4-26)

11/16	at Binghamton	L	50-54
11/19	LEHIGH	L	47-75
11/22	at Marshall	L	50-63
11/24	ST. JOSEPH's BROOKLYN	W	78-41
11/28	COLLEGE OF ST. JOSEPH (VT)	W	71-50
12/2	at Wagner	L	53-76
12/5	at Virginia	L	54-81
12/9	at LIU Brooklyn	W	53-44
12/11	ARMY WEST POINT	L	35-71
12/20	VERMONT	L	46-54
12/22	NORTH DAKOTA STATE	L	59-64
12/28	at Minnesota	L	50-83
12/31	DARTMOUTH	L	39-46
1/4	BROWN	L	49-74
1/9	USC UPSTATE*	L	41-58
1/11	at Columbia	L	52-72
1/16	at Stetson*	L	55-60
1/18	at Florida Gulf Coast*	L	37-70
1/22	NORTH FLORIDA*	L	51-68
1/26	JACKSONVILLE*	L	36-65
1/30	at Kennesaw State*	L	48-64
2/4	LIPSCOMB*	W	61-51
2/6	KENNESAW STATE*	L (2ot)	77-82
2/10	at Lipscomb*	L	49-63
2/13	FLORIDA GULF COAST*	L	32-53
2/15	STETSON*	L	56-74
2/20	at Jacksonville*	L	37-68
2/22	at North Florida*	L	49-72
2/27	at USC Upstate*	L	47-67
Atlantic	Sun Conference Tournament		
3/4	at #1 Florida Gulf Coast	L	31-60
*Atlant	ic Sun Conference Games		
- 1 Km C			

Coach: Steve Lanpher



Tatianna Torres

## **All-Time Varsity Roster**

(First season: 1986-87; complete thru 2015-16)

### A

ALBANESE, Alyssa 12, 13, 14, 15 AL-SHINGIETI, Maya 08, 09 ALVAREZ, Jady 04 ALVAREZ, Liliana 91, 92, 93, 94 AUGUSTINE, Joann 95

### B

BALDWIN, Ayisha 97
BALLOU, Nicole 00, 01, 02, 03
BATTISTA, Laura 94, 95
BAUMLIN, Ali 06, 07
BEGASSE, Eileen 87
BELBO, Nancy 94
BERNARDO, Carolena 87
BROWN, Jessica 88
BURNEY, Teresa 93, 94

### C

CALWER, Heike 91 CORSARO, Denise 87 COURTNEY, Schevilla 96 CROWE, Kelly 04, 05, 06, 07 CRUZ, Iris 88, 90, 92

### D

DIAZ, Kayla 16 DALEY, Lauren 99, 00 DASH, Sharon 90 DAUMER, Kate 05, 06 DAVILA, Nidia 97 DAVIS, Nyasia 12 DAWSON, Marilyn 87 DICKINSON, Jill 06, 07, 08, 09 DIXON, Shonte 03 DOMITEROVA, Denisa 12, 13, 14 DOMONKOS, Eileen 92, 93 **DUDLEY, Alana 14, 15, 16** DUDLEY, Olivia 14, 15, 16 DUNCAN, Kate 01, 02, 03, 04 DWECK, Kimberly 10, 11, 12, 13 DYER, Quinda 94

### EBEWO, Eti 04, 05, 06 ENGLAND, Button 02



Jordan Ireland

### F

FELIZ, Tania 97,98 FOGG, Tamika 96, 97 FORTIER, Linda 88 FOSTER, Takiya 02 FUKAZAWA, Ursula 91 FUSCO, Elisa 88

### G

GARNER, Tywana 90
GAVIN, Kerri Ann 99
GERALD, Jessica 08, 09, 10, 11
GOLDRICK, Liz 87, 90
GRANDISON, Raonni 15, 16
GRANT, Natasha 91, 93
GRAY, Winsome 90
GRIFFIN, Melanie 09, 10, 11 (rs), 12, 13
GRUENEWALD, Wendy 93, 94, 95, 96
GUARDADO, Luisa 96, 97, 99
GUARINO, Kelly 16
GUY, Laquana 01
GYURICZA, Emese 05, 06

#### H

HEMINGWAY, Denaya 04, 05, 06 HENDRICKS, Lesley 07 HICKMAN, Jamie 92 HOBSON, Renee 88, 90, 92 **HORTON, Leah 15, 16** HRNCIAR, Kim 92 HUFNAGEL, Elaine 91

## IRELAND, Jordan 16

JENERSON, Elizabeth 02 JOHNSON, Rayven 10, 11, 12, 13 JOHNSON, Adriana 08 09 JOHNSON, Hanifa 95, 96 JORDAN, Tennille 99, 00, 01, 02 JOSEPH, Jennifer 91, 94

#### K

KERSHAW, Selena 02, 03, 04, 05 KUBIAK, Gretchen 99 KUKAL, Sharon 98,99

#### L

LUPO, Jackie 03, 04, 05

#### M

MACK, Alexis 93,95
MACK, Demesha 90
MALINOWSKI, Tracey 87
MALLORY, Colette 94
MALOON, Merna 98
MASSEY, SchrKya 02, 03
MATCIKA, Nicole 12, 13, 14, 15
MATEJCIKOVA, Martina 12, 13, 14, 15
MCCAFFREY, Jackie 05, 06, 08, 09
McMILLIAN, Dion 87,88
McNAIR, Tamara 96,97,98
MILLER, Alison 07, 08
MITROVIC, Sandy 93
MOSLEY, Kyrra 96
MULLEN, Veronica 99, 00

## **All-Time Varsity Roster**

(First season: 1986-87; complete thru 2015-16)

### **N** NWANKWO, Uju 11, 12, 13, 14

0

OCHS, Gina 91 O'CONNOR, Jackie 98,99,00,01 O'DWYER, Aine 04, 05, 06, 07 OLSON, Sarah 12, 13 OYELOLA, Kehinde 07, 08, 09, 10 OYELOLA, Taiwo 07, 08, 09, 10

P

PANTANO, Lisa 95 PARKER, Kristian 11 PATRIKIOS, Stephanie 01, 02 PICARD, Bianca 15, 16 PIEKIELSKI, Katie 07, 08, 09, 10 POLIMEDA, Joie 98 PRESENDIEU, Aulina 99, 00, 01 PYRON, Odelia 98, 99, 00, 01

### R

RAFF, Michele 94
REGGO, Lindsey 01, 02, 03, 04
RICHARDSON, Tiffany 95
ROBERTS, Deborah 92, 93, 94
ROBINSON, Erica 90
ROBINSON, Shakia 14
ROBINSON, Shakia 14
ROBINSON, Sharae 03
RODRIGUEZ, Brenda 95
RODRIGUEZ, Natalie 96, 97, 98
ROESSNER, Chrissa 98
RUBAN, Maria 15, 16

### S

SAMMS, Chevanese 01, 02, 03 SANCHEZ, Maria 10, 11 SCHARTNER, Emily 10, 11 SCHMIDT, Diane 95 SERIC, Ivana 08, 09, 10, 11 SIMPSON, Kristie 95, 96 SMITH, Ashley 09 SMITH, Darnella 88 SNEED, Brandy 02 SPAHN, Camerin 14, 15, 16



**Kelly Guarino** 

T
THIBEAUD, Lucie 91, 92, 93, 94
THOMSON, Deanra 92
TORRES, Tatianna 16
TRUKOWSKI, Tracy 94
TRYMAN, Naima 99
TUDOR, Lauren 00
TULLIS, Kim 12, 13, 14, 15
TURNBULL, Breanna 03, 04, 05, 06

## ULLOA, Alba 97

v

VAN WRIGHT, Nevea 92, 93, 94, 96 VELEZ, Erika 04, 05, 06, 08 VETRA, Ruta 14, 15, 16 VOGEL, Colleen 07, 08 VOGEL, Jessica 03, 04, 05, 06

#### W

WASHINGTON, Keri 08 WASHINGTON, Lisa 87

WEBER, Cynthia 95 WIGHTON, Kathryn 07, 08, 09, 10 WILLIAMS, Marcy 11 WINCHESTER, Melsha 98, 99, 00, 01 WOMACK, Racquel 93 WORLEY, Sandy 88,90

### ZAMBRANO, Claudia 97, 98 ZIEMBA, Melissa 96 ZORIC, Jelena 11, 12, 13

Only second year of playing season listed; i.e. 03 = 2002-03 season.

Some players may have appeared in more seasons than listed. Years listed are only from verified rosters

Corrections welcome - please contact Stephanie Pillari at pillari@njit.edu

Current players bold

## All-Time Awards and Honors

### **CONFERENCE CHAMPIONSHIPS**

Independent Athletic Conference 1996 (Tournament)

### ALL-CONFERENCE Women's Intercollegiate Athletic Conference

1987-88 Dion McMillian, Sandy Worley (2nd) 1989-90 Tywana Garner (2nd) 1990-91 Liliana Alvarez 1991-92 Nevea Van Wright (hm) 1992-93 Nevea Van Wright 1993-94 Kristie Simpson Lauren Battista (2nd) Wendy Gruenewald (2nd) 1995-96 Nevea Van Wright Wendy Gruenewald Kristie Simpson (2nd) 1996-97 Tamika Fogg

### **New York Collegiate Athletic Conference**

Tamara McNair (2nd)

1997-98 Sharon Kukal (2nd) 1998-99 Sharon Kukal

### **Central Atlantic Collegiate Conference**

2001-02 SchrKya Massey 2002-03 SchrKya Massey 2004-05 Kelly Crowe (2nd and All-Tourn) Selena Kershaw (3rd) 2005-06 Kelly Crowe (3rd) Selena Kershaw (3rd)

### **DIVISION I ERA**

### NCAA DIVISION I INDEPENDENT NEWCOMER OF THE YEAR

2007-08 Jessica Gerald

### ALL-NCAA DIVISION I INDEPENDENT

2007-08 Taiwo Oyelola (hm)

### ALL-GREAT WEST CONFERENCE

2009-10 Jessica Gerald (1st) Taiwo Oyelola (hm) 2010-11 Jessica Gerald (2nd) Rayven Johnson (hm) Ivana Seric (hm) 2011-12 Rayven Johnson (1st) Denisa Domiterova (2nd) Nicole Maticka (hm) 2012-13 Rayven Johnson (1st) Uju Nwankwo (2nd) Kimberly Dweck (hm)

### GREAT WEST CONFERENCE DEFENSIVE PLAYER OF THE YEAR

2012-13 Uju Nwankwo (Co-Defensive Player of the Year)

### GREAT WEST CONFERENCE NEWCOMER OF THE YEAR

2011-12 Denisa Domiterova

### GREAT WEST CONFERENCE ALL-NEWCOMER TEAM

2011-12 Denisa Domiterova

### NCAA DIVISION I INDEPENDENT ALL **ACADEMIC**

2006-07 Ali Baumlin, Kelly Crowe Aine O'Dwyer 2007-08 Katie Piekielski Jill Dickinson Kathryn Wighton 2008-09 Maya Al-Shingieti Jill Dickinson Katie Piekielski

Ivana Seric

### **GREAT WEST CONFERENCE** ALL-ACADEMIC

Katie Piekielski Ivana Seric 2010-11 Jessica Gerald Maria Sanchez **Emily Schartner** Ivana Seric

2009-10 Jessica Gerald,

### CONFERENCE ACADEMIC PLAYER OF THE YEAR

### New York Collegiate Athletic Conference

1999-2000 Lauren Daley

### **ALL-JERSEY 9 ASSOCIATION**

1992-93 Nevea Van Wright 1993-94 Wendy Gruenewald

### **ALL-NJCBCA**

1995-96 Wendy Gruenewald 1997-98 Sharon Kukal 1998-99 Sharon Kukal

### NJCBCA PLAYER OF THE YEAR

1998-99 Sharon Kukal

### ALL-MET WRITERS (Division II)

1998-99 Sharon Kukal 2002-03 SchrKya Massey (2nd) 2003-04 Kelly Crowe (2nd) 2004-05 Kelly Crowe (1st) 2005-06 Kelly Crowe (1st)

### ALL-MET WRITERS (Division I)

2012-13 Rayven Johnson

# **All-Time Awards and Honors**

ALL-TIN	ME TEAM MVPS	ALL-TI	ME CAPTAINS
1986-87		1986-87	Tracey Malinowski, Dion McMillian
1987-88	Dion McMillian	1987-88	Dion McMillian
1988-89	no team	1988-89	no team
1989-90	Tywana Garner	1989-90	
1990-91	Liliana Alvarez	1990-91	
1991-92	Nevea Van Wright	1991-92	
1992-93	Nevea Van Wright	1992-93	
1993-94	Nevea Van Wright	1993-94	
1994-95	Wendy Gruenewald	1994-95	Lauren Battista, Wendy Gruenewald
1995-96	Nevea Van Wright	1995-96	
1996-97	Tamika Fogg	1996-97	
1997-98	Sharon Kukal	1997-98	
1998-99	Sharon Kukal	1998-99	Sharon Kukal
1999-00	Lauren Daley	1999-00	Lauren Daley, Jackie O'Connor
2000-01	Jackie O'Connor	2000-01	Jackie O'Connor, Odelia Pyron
2001-02	SchrKya Massey	2001-02	Nicole Ballou, Chevanese Samms
2002-03	Nicole Ballou, SchrKya Massey	2002-03	Nicole Ballou, SchrKya Massey
2003-04	Kelly Crowe	2003-04	Kate Duncan, Lindsey Reggo
2004-05	Kelly Crowe	2004-05	Kelly Crowe, Selena Kershaw
2005-06	Kelly Crowe, Selena Kershaw	2005-06	Kelly Crowe, Selena Kershaw
2006-07	Jill Dickinson	2006-07	Kelly Crowe, Aine O'Dwyer
2007-08	Jessica Gerald	2007-08	Katie Piekielski
2008-09	Jessica Gerald	2008-09	Jackie McCaffrey
2009-10	Jessica Gerald	2009-10	Game captains
2010-11	N/A	2010-11	Game captains
2011-12	N/A	2011-12	Game captains
2012-13	Rayven Johnson	2012-13	Rayven Johnson
2013-14	Alyssa Albanese	2013-14	Shakia Robinson, Uju Nwanwko, Kim Tullis
2014-15	Alyssa Albanese	2014-15	Kim Tullis, Alyssa Albanese
2015-16	Kelly Guarino	2015-16	Alana Dudley, Ronni Grandison, Camerin Spahn

# **All-Time Records vs. Opponents**

Adelphi	Kutztown
Albany	Lafayette
American International0-2	La Roche
American	Lehigh
Assumption	Lehman
Army West Point0-1	Lipscomb
Bard2-0	Long Island Brooklyn
Baruch	Longwood
Bethel	Lynn
Binghamton	Maine
Bloomfield	Manhattan0-2
Boston College0-1	Manhattanville1-3
Bridgeport	Marshall0-2
Brown	Marguette
Bryant (Division II)	Maryland Eastern Shore
Bryant (Division I)0-2	Medgar Evers3-1
Bucknell2-1	Mercy
Buffalo0-1	Minnesota
CSU Bakersfield	Missouri0-1
Centenary (NJ)	Molloy
Central Connecticut State1-0	Monmouth
CCNY4-0	Montclair State
Chicago State5-8	Morgan State
Clemson0-2	Mount Saint Mary (NY)0-12
Colgate	Mount Saint Vincent8-7
Columbia	Navy0-2
Concordia (NY)	Nazareth
Cornell	Nebraska-Kearney
CW Post	New Hampshire
Dartmouth	New Haven
Davidson	New Jersey, College of
Delaware State2-3	New Rochelle2-0
DePaul	New York Maritime
District of Columbia	NYIT
Dominican (NY)	Norfolk State
Dowling	Northeastern 0-2
마스타일 경기를 통해 있는데 시간에 이번 시간에 가장 하는데 가장 하는데 하는데 하는데 가장 하는데 되었다. 그런 것은 사람이 되었다.	North Dakota
Drew         .2-7           East Stroudsburg         .1-0	North Dakota State0-4
[1]	
Eckerd         .0-2           Elizabeth City         .0-1	North Florida
FDU-Teaneck4-5	
	Nyack 10-2 Old Westbury 1-4
Felician         8-4           Florida Atlantic         1-0	
Florida Gulf Coast0-4	Penn
Fordham0-1	Philadelphia
Georgian Court8-6	Post (CT)
Goldey-Beacom         12-0           Greensboro         0-1	Princeton
	Queens (NY)
Harvard	Rhode Island
Holy Family	Richard Stockton
Hofstra0-3	Rider
Houghton	Rutgers-Newark
Houston Baptist	Saint Peter's
Howard	Saint Leo
Hunter1-2	Saint Rose
IPFW	Savannah State
Incarnate Word1-0	Seton Hall
lowa State	SIUE0-1
Jacksonville	St. Augustine
John Jay1-0	St. Elizabeth
Johns Hopkins	St. Francis (Brooklyn)
Kannasaw Stata 0-2	St John's 0-2

st. Joseph's (Brooklyn)
it. Joseph's (LI)
st. Joseph's (VT)
Saint Joseph's (PA)
it. Paul's
t. Thomas Aquinas
Southampton0-9
South Dakota1-
South Dakota State
Southern Connecticut0-
Staten Island
stetson
itevens
Stonehill
Stony Brook
Fexas-Pan American
Texas A&M Kingsville
JMass
JMass Lowell
JMBC
Jpsala
JSC Upstate
Jtah Valley
JSP
/assar
/ermont0-
/irginia Commonwealth
/irginia Tech
/irginia
/irginia-Wise
Wagner
Warner Southern
West Virginia
William Paterson
William & Mary
Wilmington (DE)10-
Vinston-Salem State
Nofford
/ale
Yeshiva

Total Division I era (includes 2 games vs. DII opponents, 1-1; includes 7 games vs. DIII opponents, 7-0) – 93-199 -- .318

Total Division II era – 109-138 -- .441 Total Division III era – 73-122 --.374 Total All-Time – 271-459-- .371

## **All-Time Records vs. Division I Opponents**

American	Lafayette
Army West Point0-1	Lehigh
Binghamton	Lipscomb
Boston College0-1	Long Island Brooklyn
Brown	Longwood
Bryant	Maine
Bucknell2-1	Manhattan0-2
Buffalo0-1	Marguette
CSU Bakersfield	Marshall0-2
Central Connecticut State1-0	Maryland-Eastern Shore
Chicago State5-8	Minnesota
Clemson0-2	Missouri0-1
Colgate	Monmouth0-2
Columbia0-3	Morgan State1-2
Cornell0-2	Navy
Davidson	Norfolk State
Delaware State2-3	New Hampshire
Dartmouth	North Dakota
DePaul0-1	North Dakota State0-4
FDU-Teaneck	North Florida
Florida Atlantic1-0	Northeastern
Florida Gulf Coast0-4	North Florida
Fordham	Penn
Harvard	Penn State
Hofstra0-3	Princeton
Houston Baptist	Rider
Howard	Rhode Island
IPFW	Savannah State
Incarnate Word	St. Francis Brooklyn
Iowa State	St. John's (NY)
Jacksonville	Saint Joseph's
Kennesaw State	Saint Peter's

Seton Hall	
South Dakota1-4	
South Dakota State0-3	
Southern Illinois Edwardsville	
Stetson	
Stony Brook	
Texas-Pan American	
UAlbany1-3	
USC Upstate0-2	
UMass	
UMass Lowell	
UMBC	
Utah Valley5-10	
Vermont	
Virginia Commonwealth	
Virginia	
Virginia Tech0-1	
Wagner	
West Virginia	
William & Mary	
Winston-Salem State	
Wofford	
Yale	

Total Division I era (since 2006-07) (includes 2 games vs. DII opponents, 1-1; includes 7 games vs. DIII opponents, 7-0) – 93-199 - .318

## **All-Time NJIT Coaching Records**

Name	WIN	LOSS	PCT.	SEASONS
(NCAA Division III era (10 seasons; 1	1986-87 to 1987-88; 1989	-90 to 1996-97)		
John Speiss	0	15	.000	1 (1986-87)
Dave DeNure	2	11	.154	1 (1987-88)
Bill Avant	0	12	.000	1 (1989-90)
Brenda Zabriskie-DeNure	44	64	.407	5 (1990-95)
Maureen O'Neil	16	5 .762		1 (1995-96)
Bill McColl	7	15	.318	1 (1996-97)
NCAA Division II era (9 seasons; 199	97-98 to 2005-06)			
Kim Barnes Arico	16	37	.302	2 (1997-99)
Sharon Manning Beverly	30	51	.370	3 (1999-02)
Kim Bowen Lusk	63	50	.558	4 (2002-06)
NCAA Division I era begins in 2006-	07			
Kim Bowen Lusk	4	24	.143	1 (2006-07)
Bowen Lusk total	67	74	.475	5 (2002-07)
Margaret McKeon	49	96	.338	5 (2007-12)
Steve Lanpher	40	79	.336	4 (2012-pres.)
All-Time Total	287	527	.353	29 (1986-present)

## **NJIT Hall of Fame**

	Grad.			Years	Year of		Grad.			Years	Year of
Name	Year	Contribution	Sport (s)	Active	Induction	Name	Year	Contribution	Sport (s)	Active	Induction
BAKUN, Andrew I.	1982	Athlete/Asst. Coach	M-Soccer	1978-81/	2005	IRIS, Herb	1951	Benefactor	-		2007
				90-91		KAMINSKY, Nicholas J.	1978	Athlete	Baseball	1975-78	2006
BAKUN, Myron	1967	Athlete	M-Soccer	1964-66	1991	KASBARIAN, Raymond P.	1966	Founder/Athlete	Judo	1962-66	1989
BARTH, Roland E.	1960	Athlete	M-Fencing	1957-59	2009	KETZNER, Robert Shelby	**	Coach	Rifle	1962-86	1987
			M-Soccer	1956-59		KHOWAYLO, Alex	1969	Athlete	M-Soccer	1960-63	1996
BAUDER, Fred "Coach"		Coach	M-Basketball	1932-61	1989	LUBETKIN, Charles "Tudy"	1953	Athlete	M-Basketball/	1949-52	1994
BLUM, Raymond E.	1950	Distinguished Alumnus	Speedskating/		1996				M-Track		
			Cycling			LYNCH, Robert K.	1984	Athlete/Coach	M-Fencing	1977-80/	1993
BORJA, Hernan "Chico"	1981	Athlete	M-Soccer	1977-80	1986					86-91	
BORNAKO, Gregory "Egor"	1970	Athlete	M-Fencing	1966-70	1987	MacDONALD, Dan	1984	Athlete	Baseball	1981-84	1992
BOWSER, Hamilton V.	1952	Athlete	M-Fencing	1948-52	1989	OLSEN, Richard J.	1969	Athlete	M-Basketball	1965-69	1988
BRADLEY, Thomas	1978	Athlete	M-Swimming	1974-78	1990	OLSON, George R.	1977	Athlete	Baseball	1974-77	1987
BROWN, Andrew D.	1963	Athlete	M-Soccer	1956-59	2006	PAULIUS, Raymond V.	1985	Athlete	M-Soccer	1980-83	2006
CRIMMINS, David	1952	Athlete	M-Fencing	1948-52	2007	RODGERS, Tarik	1996	Athlete	M-Volleyball	1992-95	2010
CRUZ, Edward	1963	Athlete	M-Soccer	1959-62	1995	ROGERS, Warren	1988	Athlete	M-Basketball	1983-87	1993
DAWSON, Marilyn E.	1986	Athlete	WVB/WBKB/SB	1982-86	1991	ROMULUS, Rudy	1991	Athlete	M-Volleyball	1988-91	1996
DeNICOLA, Carmine P.	1978	Athlete	Baseball	1975-78	2005	ROSS, Jonathan A.	1956	Athlete	M-Soccer	1953-55	2010
DeNURE, Dave		Coach	M-Volleyball	1982-98	2009	SARLO, Paul A.	1992	Athlete	Baseball	1989-91	2005
			W-Volleyball	1986-90		SCHMID, John "Gene"		Asst Coach/Coach	Baseball	1968-72/	2002
			W-Basketball	1987-88						73-97	
DeVITO, Louis	1960	Athlete	M-Soccer/	1956-60	1992	SIMON, J. Malcolm	77	Coach	M-Soccer	1955-83	1994
			M-Fencing					Director of Athletics		1983-94	
DIAS, Joe A.	1977	Athlete	M-Soccer	1973-76	1993	SKURLA, Peter J.	1941	Athlete	Bowling	1937-41	1992
DRURY, Eugene M.	1963	Athlete	M-Tennis	1960-63	1988	SORIANO, Gregory	1975	Athlete	M-Fencing	1968-72	2010
ENG, Katherine	1993	Athlete	W-Volleyball	1989-92	2007	SWANSON, Robert F.	-	Director of Athletics	-	1947-82	1986
ETIENNE, Yves	1979	Athlete	M-Volleyball	1976-78	1990	TAETZSCH, Robert	1952	Athlete	M-Fencing	1948-52	2007
FEHN, Gilbert F.	1940	Athlete	M-Basketball/	1936-40	11992	TAETZSCH, William	1952	Athlete	M-Fencing	1948-52	2007
			M-Tennis			TOSATO, Lawrence P.	1956	Athlete	M-Basketball/	1952-56	1987
FITZGERALD, Joseph M.		Coach/Asst. Coach	M-Basketball	1961-66/	1986				Baseball		
				52-61		TUBELLO, Jeffrey	1976	Athlete	Rifle	1972-76	1988
FLEISHER, Seymour "Zoom"	1951	Athlete	M-Basketball	1947-51	1992	VAN WRIGHT, Nevea	1997	Athlete	W-Basketball	1991-96	2005
GAGLIARDO, Salvatore A.	1985	Athlete	M-Basketball	1981-85	1995	WALSH, John J.	1966	Athlete	MSoc/MBKB/	1962-66	1986
GALLAGHER, Thomas G.	1985	Athlete	M-Basketball	1981-85	1991				Baseball		
GIOVANNOLI, Arnold L.	1953	Athlete	M-Basketball	1950-53	1993	WASNIEWSKI, Frank	1980	Athlete	M-Tennis	1977-80	1990
GOLDRICK PITT, Elizabeth M.	1990	Athlete	W-Volleyball/	1985-90	1995	WELGOS, Bob	1962	Athlete	M-Basketball/	1959-62	2005
			Softball/WBKB/WI	en					Bowling		
GRAZIANO, Jean M.	1989	Athlete	Softball	1986-89	2009	WOROBEC, Myron S.	1966	Athlete	M-Soccer	1962-65	1994
GRUENEWALD, Wendy A.	1997	Athlete	WBKB/Softball/	1992-96	2003	YONEZUKA, Yoshishada		Founder/Coach	Judo	1962-?	1991
			W-Volleyball/W-So	ccer		ZORN, Werner	1962	Athlete	M-Soccer	1958-61	1988
HAASE, Jay W.	1975	Athlete	M-Fencing	1971-75	1988						
HAMMOND, Kenneth W.	1979	Athlete	M-Soccer	1974-77	2003	Teams	Year	Accomplishments		Year o	f Induction
HANDWERKER, Andy	1963	Athlete	M-Soccer	1959-62	2002	Men's Soccer	1960	NAIA co-National Chan	npion		1988
HAUSSER, Paul C.		Administrator	-	1953-91	1990	Men's Basketball	1981-82	NJIT's first ECAC and IA			1990
		Coach	Fencing/Baseball	1954-88/5	3-72	Baseball	1982	NJIT's second ECAC and			1993
HUBEY, Ali	1972	Athlete	M-Soccer	1968-71	1990						
HURTADO, Fabian	1975	Athlete	M-Soccer	1970-74	1987						

### **Directions**

#### FOR GPS USERS

The address for Lubetkin Field at Mal Simon Stadium, the Estelle and Zoom Fleisher Athletic Center, and the Naimoli Family Athletic and Recreational Facility is 80 Lock Street, Newark, NJ, 07102.

#### BY CAR

New Jersey Turnpike: Driving North from South Jersey: Take NJ Turnpike to Exit 13A Newark Airport. After toll stay to left and follow signs to Rt. 1 & 9 North. You will merge onto Rt. 1 & 9 North. Airport will be on right, Follow signs for downtown Newark and Rt. 21 North-(left lane exit ramp). Downtown Newark will be in front of you. NYC will be off to your right. Follow Rt. 21North (McCarter Highway). Turn left on Raymond Blvd. Follow Raymond Blvd. past Warren Street traffic light and Fleisher Athletic Center, Naimoli Center, and Lubetkin Field at Mal Simon Stadium will be to your right (one soccer goal line runs along Warren Street and the soccer sideline parallels Lock Street).

New Jersey Turnpike: Driving South from North Jersey: Take exit 15W to Route 280 West, then follow Route 280 West directions.

Route 280 West: After drawbridge, take Exit 15A (Rt. 21 South - McCarter Highway). Follow Rt. 21 South to Raymond Blvd. Turn right on Raymond Blvd. Follow Raymond Blvd. pass Warren Street traffic light and Fleisher Athletic Center, Naimoli Center, and Lubetkin Field at Mal Simon Stadium will be to your right (one soccer goal line runs along Warren Street and the soccer sideline parallels Lock Street).

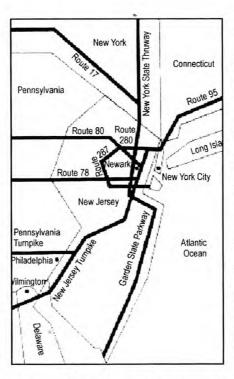
Route 280 East: Take Exit 15 (Rt. 21 South - McCarter Highway). Follow Rt. 21 South to Raymond Blvd. Turn right on Raymond Blvd. Follow Raymond Blvd. past Warren Street traffic light and Fleisher Athletic Center, Naimoli Center, and Lubetkin Field at Mal Simon Stadium will be to your right (one soccer goal line runs along Warren Street and the soccer sideline parallels Lock Street).

Garden State Parkway (North & South bound): Take exit 145 to Route 280 East, then follow Route 280 East directions.

Route 1 & 9 North & South: Take exit marked Newark, Rt. 21 North (McCarter Highway). Follow Rt. 21 North (McCarter Highway). Turn left on Raymond Blvd. Follow Raymond Blvd. past Warren Street traffic light and Fleisher Athletic Center, Naimoli Center, and Lubetkin Field at Mal Simon Stadium will be to your right (one soccer goal line runs along Warren Street and the soccer sideline parallels Lock Street).

Route 78 East: Take Route 78 East to Rt. 21 North, Turn left on Raymond Blvd, Follow Raymond Blvd, past Warren Street traffic light and Fleisher Athletic Center, Naimoli Center, and Lubetkin Field at Mal Simon Stadium will be to your right (one soccer goal line runs along Warren Street and the soccer sideline parallels Lock Street).

Route 22 East: Take Route 22 East to Route 21 North, Turn left on Raymond Blvd, Follow Raymond Blvd, past Warren Street traffic light and Fleisher Athletic Center, Naimoli Center, and Lubetkin Field at Mal Simon Stadium will be to



your right (one socce goal line runs along Warren Street and the soccer sideline parallels Lock Street).

Route 21 North: Follow Rt. 21 North to Raymond Blvd. Turn left onto Raymond Blvd. Follow Raymond Blvd. past Warren Street traffic light and Fleisher Athletic Center, Naimoli Center, and Lubetkin Field at Mal Simon Stadium will be to your right (one soccer goal line runs along Warren Street and the soccer sideline parallels Lock Street).

Route 21 South: Follow Rt. 21 South (McCarter Highway) to Raymond Blvd. Turn Right on Raymond Blvd. Follow Raymond Blvd. past Warren Street traffic light and Fleisher Athletic Center, Naimoli Center, and Lubetkin Field at Mal Simon Stadium will be to your right (one soccer goal line runs along Warren Street and the soccer sideline parallels Lock Street).

New York Thruway: Thruway to Exit 14A, Garden State Parkway. Follow Garden State Parkway directions above.

George Washington Bridge: NJ Turnpike South to Exit 15W. Follow Route 280 West directions above.

Lincoln Tunnel: West on Rt. 3 to Rt. 21 South. Turn right onto Raymond Blvd. Follow Raymond Blvd. past Warren Street traffic light and Fleisher Athletic Center, Naimoli Center, and Lubetkin Field at Mal Simon Stadium will be to your right (one soccer goal line runs along Warren Street and the soccer sideline parallels Lock Street).

From Brooklyn, Queens and Long Island: Take Verrazano-Narrows Bridge (Interstate 278) and follow 278 across Staten Island. Cross Goethels Bridge. Follow signs to New Jersey Turnpike North then follow New Jersey Turnpike directions above.

#### PARKING

Bus/Van Parking: Visiting buses and vans may usually park on Lock Street adjacent to the athletic center. Please be careful not to block the parking space reserved for the doctor.

Visitor Parking: Visitor parking may be reserved in advance through your host. Otherwise, visitor parking at NJIT is available in the NJIT parking deck. Turn right onto Warren Street. Turn right onto Colden Street and proceed around the block to Summit Street. Parking Deck entrance is located to your right before the intersection with Warren Street.

Parking for on-campus athletic contests: NJIT is offering free off-street parking for fans attending regular season home soccer and volleyball matches and basketball games. The parking entrance, marked by a yellow sign is located on New Street.

### OTHER TRANSPORTATION SYSTEMS

Newark Liberty International Airport: Minutes from the NJIT campus. A minibus (Newark Airlink) or taxi service connects the airport with Penn Station in Newark. Bus, Newark Light Rail, and taxi connections are available at the station.

Newark Penn Station: Located in downtown Newark, connections to the NJIT campus may be made by bus, Newark Light Rail, or taxi.

Morris & Essex Broad Street Station: A five-block walk to the NJIT campus via MLK Boulevard to Central Avenue. Taxi service is also available.

Newark Light Rail: From Penn Station in Newark, take the Warren Street stop for the NJIT campus. The Warren Street stop is on the sidewalk behind the press box for Lubetkin Field at J. Macolm Simon Stadium.

HOTELS DOWNTOWN
Hilton Newark Gateway
Gateway Center, Raymond Boulevard &
McCarter Highway
Newark, NJ, 973/622-5000

Robert Treat Hotel 50 Park Place, Newark, NJ, 973/622-1900

Hampton Inn & Suites Newark Riverwalk 100 Passaic Ave, Harrison, NJ, 973/483-1900

NEAR NEWARK LIBERTY INTERNATIONAL AIRPORT Best Western Newark Airport West 101 International Way, Newark, NJ, 973/621-6200

Hilton Newark Airport 1170 Spring Street, Elizabeth, NJ, 908/351-3900

Holiday Inn Newark Liberty International Airport 160 Frontage Road, Newark, NJ, 973/589-1000



### 2016-17 Highlanders Women's Basketball

Back Row (I-r): Assistant Coach Rayven Johnson, Assistant Coach Bob Dubina, Jordan Ireland, Taj Lewis, Hakilah Hudson, Head Coach Steve Lanpher, Danielle Tunstall, Amber Morgan, Amarri Trueheart, Team Manager Essence Jones, Assistant Coach Liz Flooks

Front Row (I-r): Tatianna Torres, Alana Dudley, Camerin Spahn, Ruta Vetra, Maria Ruban Leah Horton, Kelly Guarino, Jillian Libby, Tracey Brereton

# 2016-17 HIGHLANDERS BASKETBALL

NOVEMBER

10				
12	Sat.	WAGNER	2pm	
15	Tue.	ST. JOSEPH'S BROOKLYN	7pm	
17	Thu.	at Bucknell	7pm	100
21	Mon.	FAIRLEIGH DICKINSON	- F	
Vermont To	urnament		1.0	
25-26	FriSat.	Vermont	7pm	
Wisconsin M	Iilwaukee/1	LIU Brooklyn		\$ -m.
30	Wed.			A.
DECEMBI	ER			1
4	Sun.	at Harvard	12pm	
6	Tue.	BINGHAMTON (Pack the House)		1/32
11	4.	at Delaware State	-	
		at Saint Joseph's		
	And the last training to the last training tr			M In
		COLUMBIA (Education Day)	11:30am	111/2/1
	W171 1 200			The same
			The state of the s	
			1	
			. 150,000	
		LIFSCOMB	Tpin	
2	Thu.	at Kennesaw State*	7pm	n i
	Sat.	at Lipscomb*		
			C 92 54 G 2	
13				1
				/ //
		THE COUNTY OF THE PROPERTY OF	and the same of th	10
		(23.2.2.2.2.2.2.2.2.2.2.2.2.2.2.2.2.2.2.		
MARCH	ACTINI	Conference Transport (at Commun Sites)	3 10 3	
2				- N
12	Sun.	ASUN Finals	- 6 E	
		Head Coach: Steve Lanpher		
	Assistant	Coaches: Bob Dubina, Liz Flooks, Rayven Johns	son	
		*ASUN Conference Games  = Home game at the Estelle and Zoom Fleisher Athletic Co		
	21 Vermont To: 25-26 Wisconsin M. 30 DECEMBI 4 6 11 13 16 28 30 JANUARY 4 7 14 16 21 23 28 FEBRUAR 2 4 8 11	21	21 Mon. FAIRLEIGH DICKINSON  Vermont Tournament  25-26 FriSat. Vermont  Wisconsin Milwaukee/LIU Brooklyn  30 Wed. at Lehigh  DECEMBER  4 Sun. at Harvard  6 Tue. BINGHAMTON (Pack the House)  11 Sun. at Delaware State  13 Tue. at Saint Joseph's  16 Fri. HOWARD  28 Wed. RUTGERS-NEWARK  30 Fri. at Chicago State  JANUARY  4 Wed. COLUMBIA (Education Day)  7 Sat. at USC Upstate*  14 Sat. NORTH FLORIDA*  16 Mon. JACKSONVILLE*  21 Sat. at Florida Gulf Coast*  23 Mon. at Stetson* *  28 Sat. LIPSCOMB*  FEBRUARY  2 Thu. at Kennesaw State*  4 Sat. at Lipscomb*  8 Wed. KENNESAW STATE* (Play4Kay)  11 Sat. at Jacksonville*  13 Mon. at North Florida*  18 Sat. STETSON*  20 Mon. FLORIDA GULF COAST*  25 Sat. USC UPSTATE* (Senior Day)  MARCH  ASUN Conference Tournament (at Campus Sites)  3 Fri. ASUN Quarterfinals  8 Wed. ASUN Semifinals  12 Sun. ASUN Finals	Mon.   FAIRLEIGH DICKINSON   7pm   Vermont Tournament   25-26   FriSat.   Vermont   7pm   Wisconsin Milwaukee/LIU Brooklyn   5 or 7pm   30   Wed.   at Lehigh   7pm   DECEMBER   12pm   6   Tue.   BINGHAMTON (Pack the House)   7pm   11   Sun.   at Delaware State   1pm   13   Tue.   at Saint Joseph's   7pm   7pm   16   Fri.   HOWARD   7pm   7pm