

### NEW JERSEY INSTITUTE OF TECHNOLOGY

# BASKETBALL

NJIT

4

ELITE

2015-16 Media Guide

JB

NJIT

njithighlanders.com



### NEW JERSEY INSTITUTE OF TECHNOLOGY

# BASKETBALL

WOMEN'S BASKETBALL Head Coach: Jim Engles (Dickinson, '90) Phone/Email: 973-596-5727/engles@njit.edu NJIT Career Record: 91-124 (7) Assistant Coaches: Brian Kennedy (Monmouth, '90), Jesse Agel, (Vermont, '84), Kim Waiters (Robert Morris, '11) Director of Basketball Operations: Andrew McGlynn (Towson, '12, Detroit Mercy, '14) Captains: TBA Letterwinners returners/lost: 8/3 Starters returners/lost: 4/1 2014-15 record: 21-12

**Postseason:** 2015 CollegeInsider.com Tournament (3-1); lost semifinals to Northern Arizona (61-68)

#### QUICK FACTS

Location: University Heights, Newark, NJ Founded: 1881 Enrollment: 10,646 (total); 7,550 (undergraduate) NJIT website: www.njit.edu Nickname/Colors: Highlanders/ Red and White (Blue accent) Home Court: Estelle and Zoom Fleisher Athletic Center (1,500) Affiliations: NCAA Division 1, Atlantic Sun Conference University President: Dr. Joel Bloom, EdD Director of Athletics: Lenny Kaplan Athletic Department Phone: 973-596-3636

#### WHY HIGHLANDERS?

The home of NJIT, University Heights, was formerly known as the Newark Highlands and NJIT's mailing address used to be High Street, until the thoroughfare was renamed in memory of Dr. Martin Luther King, Jr.

In 2006-07, NJIT athletics, in keeping with its move to NCAA Division I, unveiled a new graphic identity, which included a new Highlanders logo. Developed by CN Foundry for NJIT, the logo depicts the traditional Highlander, whose ferocity and bravery against all odds are the stuff of legend.

#### MEDIA RELATIONS

NJIT Athletics website: www.njithighlanders.com Facebook, Twitter, Instagram & YouTube: @NJITHighlanders Men's basketball contact: Matt Provence 610-504-1037/Provence@njit.edu Assistant AD for Sports Information: Tim Camp, 973-596-8461/ timothy.camp@njit.edu Assistant SID: Stephanie Pillari, 973-596-8324/pillari@njit.edu Assistant SID: Courtney Caden, 973-596-8485/ caden@njit.edu

#### MEDIA INFORMATION

This guide is designed to assist in coverage of NJIT men's basketball. For home matches, the NJIT sports information office will provide an official box score following each game. Coach Jim Engels and requested players will be available for interviews on the court following a 10-minute cooling off period. Radio broadcast requests should be made at least 10 business days prior to the contest. Requests for coach and player interviews on nongame days should be made through the NJIT sports information office (973-596-8461).

#### **CREDITS**

The 2015-16 NJIT Men's Basketball Media Guide is a production of the NJIT Sports Information Office in cooperation with the Office of Strategic Communications. Written and edited by Tim Camp and Stephanie Pillari. Cover and interior design by Karyn Olsen. NJIT photographs and information courtesy of Office of Strategic Communications. All interior team and action photography by Larry Levanti. Red Bull Arena photo (p. 25) courtesy of Getty Images/RBNY.

#### TABLE OF CONTENTS

About NJIT	. 2-7
Jniversity Administration	8-11
Athletics Senior Staff	11
Sports Medicine	12-14
Strength & Conditioning	15-16
Academic Enrichment	16-17
Athletic Administration & Coaching Staff	. 18
NJIT in Division I	19-21
Athletics Facilities	22-27
Head Coach Jim Engels	28-31
Assistant Coaches	32-33
Roster	34
2014-15 Statistics	35
NJIT Stuns #17/#16 Michigan	38-41
ndividual Single Game Records	42
All-Time Career Records	43-44
Division I Career Records	45-46
Division I Firsts	46
Single Season Records	47-48
Division I Single Season Records	49-50
Division I Superlatives	51
Year-by-Year	52-65
All-Time Varsity Roster	66-68
۲he Highlanders in Post-Season	69
All-Time Records vs. Opponents	70-71
All-Time Records vs. Division I Opponent	s.71
Hall of Fame	72
Directions to NJIT	73


# About NJIT

NJIT is New Jersey's Science & Technology University. With roots going back to 1881, when it was founded as Newark Technical School, New Jersey Institute of Technology observed its 125th anniversary in 2006.

Located in University Heights, Newark, NJ, home to more than 30,000 college students, NJIT's campus is just 10 miles from New York City.

Playing a critical role in shaping New Jersey's future, NJIT, as a major public technological university, is an important pipeline for the flow of technology into society. The university's educational programs prepare students to be leaders in the technology-dependent economy of the 21st century. University researchers seek new knowledge to improve processes and products for industry. Through public and private partnerships and economic development efforts, the university helps to grow new business ventures that fuel the economy.

In recent years, NJIT has put tens of millions of dollars toward new and improved buildings and facilities on the 48-acre campus, including biomedical engineering labs and a campus center.



#### INSTRUCTIONAL PROGRAMS

NJIT offers an ever-expanding array of educational programs, with many new programs added in the last five years and more to come. In 2014 NJIT lists 125 undergraduate and graduate degree programs through six schools:

Newark College of Engineering College of Architecture and Design College of Science and Liberal Arts School of Management Albert Dorman Honors College College of Computing Sciences



NJIT has 277 tenured or tenure track faculty; 99 percent of whom hold doctoral degrees or the highest degree attainable in their field. The student-faculty ratio is 16:1, with over 7,000 undergraduate students and nearly 3,000 graduate students. Our students hail from 33 states and more than 100 countries to rank eighth in the nation for diversity.

Albert Dorman Honors College enrolls more than 500 students who take advantage of honors courses, research opportunities, advising and mentoring. Honors College students have SAT scores ranking in the top 10 percent nationally.

With nearly 50,000 alumni, NJIT is an acclaimed institution.

- BuzzFeed.com ranked NJIT as the #1 higher education value nationally when considering annual tuition cost and average starting salary of graduates.
- Top one percent for return on investment and eighth in alumni earning potential among public universities nationwide – PayScale.com
- Top 10 percent nationally for return on investment and one of four best buys in New Jersey higher education –Bloomberg Businessweek
- Third in nation among America's Most Underrated Colleges – BusinessInsider.com

- Top National University U.S. News and World Report
- 149th among national universities overall for its range of undergraduate majors and master's and doctoral degree programs and commitment to groundbreaking research - U.S. News and World Report
- An "America's Top College" Forbes.com
- A Princeton Review Best College
- Top 200 American research universities –The Center for Measuring University Performance at Arizona State
- Top 50 among colleges without a medical school for research expenditures and top 10 among universities whose main research is in engineering – National Science Foundation
- Top 10 among technological universities in faculty scholarly productivity Academic Analytics
- Top 100 producers of minority degrees, including fifth in the nation for bachelor's degrees in engineering technologies to all minority students – Diverse: Issues in Higher Education

### About NJIT

#### **RESEARCH**

NJIT's research expenditures totaled more than \$110 million in FY2014 and faculty members welcome student collaboration on research projects.

As of September 1, 2014, NJIT had 185 issued U.S. Patents and 133 pending U.S. patent applications.

#### ECONOMIC DEVELOPMENT

NJIT is committed to economic development for Newark and the region. The university operates several outreach centers that provide direct technical assistance to the state's businesses with the goal of helping small and medium-sized companies. NJIT is also the home of New Jersey's oldest and largest incubator facility, and was one of the first institutions in the nation to adopt economic development as a fourth mission element, together with instruction, research and community service.

The Enterprise Development Center (EDC) at NJIT is New Jersey's largest high technology and life science business incubator, and one of the largest in the nation. EDC resident companies have attracted more than \$80 million in third-party funding since entering the incubator, and generated revenues of \$50 million last year. The approximately 90 member companies employ roughly 500 people.

#### THE CAREER EDGE

- NJIT was named in the top 1 percent for return on investment and 8th in alumni earning potential among public universities nationwide by *Payscale. com*.
- Students get a head start on their careers through cooperative education, salaried internships that relate specifically to their field of study.
- The 10 fastest-growing occupations for college graduates include NJIT's newest program areas— physician assistant and physical therapy—as well as computer-related occupations.
- Among the CEOs of the S&P 500 companies, engineering is the single most common undergraduate degree (22 percent of the group). More than half of the CEOs have undergraduate degrees in engineering, business management, science, math, or computing.

#### THE GLOBAL EDGE

The diversity in NJIT's student body and faculty prepares graduates to understand and succeed in the global marketplace.

#### THE TECHNOLOGY EDGE

NJIT has been designated one of the nation's most technologically sophisticated universities by *Forbes. com* and a *Princeton Review* survey and the university has received major funding from the National Science Foundation and the National Security Agency in recent years.

#### THE ACADEMIC EDGE

- NJIT named a Most Wired College by *Princeton Review*.
- NJIT was the first recipient of the Excellence in Technology Education Award presented by New Jersey Technology Council (NJTC), which annually recognizes outstanding technology companies and individuals who contribute to "growth, achievement, and excellence in diverse technology sectors of New Jersey."
- Forbes.com and a Princeton Review survey designated NJIT as one of the nation's most technologically sophisticated universities based on factors such as the ratio of computers to students, campus-wide and wireless networks, and technology-enhanced learning.
- NJIT has received major National Science Foundation (NSF) funding to define the next generation of computing applications. Most notable is the creation of *SmartCampus*, a wireless peer-to-peer, location-aware community system that immerses students in a world of wearable computers.
- NJIT has been designated a Center of Academic Excellence in Information Assurance (Homeland Security) Education by the **National Security Agency**.
- NJIT partners with Iowa State University in the Center for Information Protection (Homeland Security), an NSF-supported cooperative research center in information assurance.



# About NJIT



#### THE REGIONAL EDGE

New Jersey, with America's highest concentration of pharmaceutical, hi-tech, biotech, and medical device companies is the place to study technology. It has the nation's highest per capita number of engineers and scientists as residents, while also leading in per capita rate of patents issued. Further, the Newark-New York region is a living laboratory for architecture and building sciences, environmental engineering and transportation.

#### THE RESEARCH EDGE

NJIT has been designated by the State of New Jersey as the Homeland Security Technology Systems Center and NJIT operates the world-renowned Big Bear Solar Observatory.

#### A HISTORY OF NJIT

From the Industrial Revolution to the Information Age, New Jersey Institute of Technology has a rich history with its beginnings developing from the industrial age.

In 1881, an act of the New Jersey State Legislature, recognizing an urgent need, sought a home for what would be the state's technical school. The efforts of Newark's public and private sectors resulted with the opening of Newark Technical School, addressing the state's need.



Over time, the university expanded its curriculum and mission. In 1919, the university established baccalaureate programs in three engineering fields. By the middle of the 20th century, Newark Technical School was transformed into the robust Newark College of Engineering.

The post-war period was one of enormous activity with regular expansion of the campus, as well as the introduction of doctoral level programs. In 1975, with the addition of the New Jersey School of Architecture, the institution had evolved into a technological university, emphasizing a broad range of degrees and dedication to significant research and public service. Newark College of Engineering, stronger than ever, remained intact, but a new university name -- New Jersey Institute of Technology

- reflected the institution's expanded mission.

A broadened mission called for the creation of a residential campus and the opening of NJIT's first dormitory in 1980 began a period of steady growth that continues. Two new schools were established during the 1980s--the College of Science and Liberal Arts (1982) and the School of Industrial Management (1988). The Albert Dorman Honors College was established in 1994, and the College of Computing Sciences, was created in 2001. Beginning in 2009 the College of Architecture and Design was created to house the New Jersey School of Architecture and the new school of Art and Design.

### Administration



Appointed President of New Jersey Institute of Technology on January 12, 2012 by unanimous vote of NJIT's Board of Trustees, Joel S. Bloom started his career in industry working as an economist.

He subsequently became an educator and administrator for the New York City public schools. Prior to coming to New Jersey, he worked as a research director and instructor at Teachers College, Columbia University.

In New Jersey, he managed state and federally-funded curriculum development and training centers for the state. From 1983 through 1990, Dr. Bloom served as assistant commissioner in the NJ Department of Education for the Division of General Academic Education. He was responsible for managing many of the education department's initiatives including competency testing, curriculum content standards, pre-school

#### **D R . J O E L B L O O M** President, New Jersey Institute of Technology

programs, establishment of 17 model effective schools, over 300 grants and contracts, and a \$24 million budget.

Immediately prior to his appointment as President, he served as Interim President from September 2011 until January 2012. Prior to that, he was NJIT's Vice President for Academic and Student Services, as well as founding dean of the Albert Dorman Honors College.

Indeed, since joining NJIT in July 1990, Dr. Bloom has served the university in many capacities.

Promoted in 1996 to Vice President for Academic and Student Services, he was responsible for nine divisions of the university, including precollege programs, enrollment management, continuing professional education, career development services, dean of student services, freshman studies, educational opportunity programs, library services, physical education and athletics.

Dr. Bloom was appointed as the first dean of the Albert Dorman Honors College in 1998, in addition to his vice president responsibilities. The Honors College enrolls over 650 students who come from 15 states and several foreign countries. The average SAT score is over 1340 and the majority of the incoming freshman class members graduated in the top 15 percent of their high school class. More than 50 percent of the Honors College students maintain a grade-point average higher than 3.5.

Dr. Bloom is chair of the Science Park Board, treasurer of the NJ President's Council, and treasurer of the NJEDge.Net Board. In addition, he serves as a member of the following boards: the Board for Communities and Schools, Newark Alliance, Philadelphia Alliance for Minority Participation, La Casa de Don Pedro, and the Association of Public and Landgrant Universities Presidents Council. Dr. Bloom has been the recipient of national and state education awards, as well as federal, foundation and corporate grant awards. He has published journal articles and presented papers on school improvement, curriculum development, college transition and student assessment.

Dr. Bloom holds a master's degree and a doctorate from Teachers College, Columbia University. He also earned master's and bachelor's degrees from Hunter College of the City University, New York City.



Dr. Fey joined NJIT in September 2012 with 39 years of leadership experience in student services as Vice President of Academic Support and Student Affairs.

At NJIT, he continues his commitment to creating a campus climate that promotes student achievement and student success. His personal philosophy of student engagement extends to the development of innovative programs that inspire challenging and engaging student experiences and encourage each student to reach for his/her dream and work until it is achieved.

Dr. Fey's strong record of accomplishments demonstrates his deep understanding of emerging issues and trends that affect metropolitan campuses and the students who attend them. In addition to his direct involvement with students, Fey

### CHARLES J. FEY

#### Vice President for Academic and Student Services

oversees numerous offices and departments at NJIT, including including Intercollegiate Athletics, Recreation and Intramurals, Physical Education.

Fey actively participates in student affairs business on a national level and holds or has held board positions in ACPA, NASPA, and APLU. He was the founding president of the Massachusetts College Personnel Association and was president of the Texas Association of College and University Personnel Association Fey has received numerous awards including the Esther Lloyd Jones Professional Service Award from ACPA; is a Diamond Honoree of ACPA's Foundation; twice received the Outstanding Service award from the Commission on Administrative Leadership of ACPA; and an exemplary service award from MCPA.

Fey earned his bachelor's degree in liberal arts and his masters of education degree in counselor education, college student personnel services, both from The Pennsylvania State University. He holds a doctorate in higher education administration from Texas A&M University.

Prior to NJIT, he was the Vice President for Student Affairs at The University of Akron; was Vice President for Student Affairs at University of Maryland, Baltimore County (UMBC); Dean of Students at the University of Texas at El Paso; served as Vice President and Dean of Student Life at Our Lady of the Lake University in San Antonio; Dean of Students at St. Mary's University, also in San Antonio; Associate Dean of Student Affairs at Keene (NH) State College; Director of Housing/Resident Life at Catholic University of America; and in numerous student affairs and other administrative posts at Newbury Junior College in Boston.

Married to Melba Ann Fey since 1985, Charlie and Melba have two daughters, Kelly Prestel, living in Boston, and Chelsea Fey, living in Arlington, VA and two sons, Lloyd Lopez and Matt Lopez, who live in San Antonio.



Since taking over as head of New Jersey Institute of Technology's division of physical education and athletics in August 2000, Lenny Kaplan has been instrumental in guiding the program's growth, first at the NCAA Division II level and, since late 2002, the successful reclassification to NCAA Division I.

The 2014-15 academic year saw momentous accomplishments and change for Highlander athletics.

In competition, two NJIT teams, men's soccer and men's basketball, scored victories over nationally-ranked opponents. Men's soccer defeated #22 Navy in late September 2014 and men's basketball became a national story when it upset #17/#16 Michigan in Ann Arbor on December 6. Later, the men's basketball team won its first three games in the national CollegeInsider.com postseason tournament, advancing to the semifinals.

Off the court, NJIT announced plans to build a new Wellness and Events Center, a \$100 million on-campus facility with an opening targeted for 2017. And finally, the Highlanders, who had been the only Division I

### LENNY KAPLAN

#### **Assistant Vice President/Director of Athletics**

Independent in the nation, accepted an opportunity to become the eighth full member of the multisport Atlantic Sun Conference, effective July 1, 2015.

Along the way, Kaplan was promoted in 2014-15 to his new title of Assistant Vice President/Director of Athletics.

He has been a member of the Division I-AAA Athletics Directors Association (DI-AAA ADA) Executive Committee since 2012-13.The Division I-AAA Athletics Directors Association's mission is to enhance initiatives common to its Division I-AAA membership (the Division I institutions that do not sponsor football).

In September 2015, Lenny Kaplan was lauded at the annual Eastern College Athletic Conference (ECAC) Honors Luncheon. In a program that recognized student-athletes, administrators, institutions and officials, he was one of two named Division I Male Administrator of the Year.

Going back more than a decade to his arrival at NJIT, Kaplan helped stabilize and expand a program that was entering its fourth year in Division II. In late 2002, after discussions with then-university President Dr. Robert A. Altenkirch and Vice President (now President) Dr. Joel Bloom, Kaplan took on the task of steering NJIT's programs into Division I, an arduous process that reached fruition with the NCAA's granting active Division I status, with full championship eligibility effective September 1, 2009.

Throughout Kaplan's tenure, NJIT has enhanced the athletics program, particularly in areas that benefit the student-athletes directly. A hallmark in achieving that aim was the Highlanders Athletics Campaign, which announced in the summer of 2009 that it had raised \$5.4 million, exceeding its original goal. In the \$5 million goal, \$3 million was for facilities, \$1.5 million for athletic scholarships, and \$500,000 for program support.

The sports offerings have expanded to the current 19 varsity programs. And since 2004, NJIT has renovated its two main on-campus venues— Lubetkin Field at Mal Simon Stadium at Lubetkin Field and the Estelle and Zoom Fleisher Athletic Center. Further, the Naimoli Family Recreation Center, a 25,600-square foot facility opened early in 2011 enhanced the recreational and intercollegiate opportunities on campus. The Naimoli Center is the home of both NJIT tennis teams.

The school also signed a 10-year partnership to play all home baseball in the professional Bears and Eagles Riverfront Stadium and later agreed to host select basketball home games in the Prudential Center, downtown Newark home of the NHL's New Jersey Devils. The NJIT club hockey team also plays all of its home contests in the AmeriHealth Pavilion, part of the Prudential Center that serves as the Devils practice rink.

Under Kaplan's leadership, many teams achieved regional and national Division II ranking. Success for several women's teams was unprecedented, with basketball, tennis and soccer all reaching postseason play for the first time in their existence under his administration. Additionally, men's volleyball captured a divisional championship in the Eastern Intercollegiate Volleyball Association and the next year reached the EIVA playoff semifinals hosted by eventual 2008 national champion Penn State.

In 2009-10, NJIT's first year as a full active member of Division I, the women's volleyball team and senior Sabrina Baby became the school's first Division I national statistical champions, as team and individual leaders, respectively, digs per set. Baby was honored as the school's first CoSIDA Academic All-America in the Division I era, earning third-team national honors.

Christian Baumbach made history in 2009 as NJIT's first individual DI conference champion, when he won the Great West Conference men's cross country race. He also won the prestigious IC4A University Division race in the 101st annual running of that contest.

In 2010-11, the Highlanders earned their first-ever Division I conference team championship when women's tennis captured the Great West title, a feat they repeated the following year. In 2012-13, both basketball teams won Great West Conference crowns. Individually, men's basketball players Isaiah Wilkerson (2011-12), Chris Flores (2012-13), and Damon Lynn (2014-15) have all been Associated Press All-America honorable mention recipients,

Marko Drljic became the first NJIT men's soccer player to be selected to the All-Region season honors from the NSCAA at

the highest level, earning the honor in both 2013 and 2014. Cristian Marcel won similar honors in 2014. The duo were Sun Belt Conference Offensive Player of the Year (Marcel) and Defensive Player of Year (Drljic) in 2014, as well.

Men's tennis player Markus Schultz has achieved regional ranking in both 2013-14 and 2014-15.

John Porteous became the first NJIT track and field athlete to qualify to the 2014 NCAA Track and Field Regional, earning a spot in the men's 400-meter hurdles.

Julia Garcia, a freshman, was second in the epee at the 2015 NCAA Championships, becoming the school's first women's fencing All-America.

NJIT's growing success in Division I competition has been gone along with a continued commitment to excellence in the university's rigorous academic environment. The combined grade point average of Highlander student-athletes has been above 3.0 for 12 straight semesters through Spring 2015.

Before coming to NJIT, Lenny Kaplan served 11 years at Manhattan College, where he began as Manhattan's director of operations and was assistant athletics director from 1991-2000.

Kaplan, a 1988 graduate of St. John's University with a degree in athletics administration, resides in Merrick, NY, with his wife, Nancy. They are the parents of two sons, Michael, a student at Lafayette College, and Joshua, who is in high school.

### **Athletics Senior Staff**



Andrew Schwartz Senior Associate Athletic Director (973) 642-7224 aschwart@njit.edu



Stephanie Pillari Acting Senior Women's Administrator/ Assistant Sports Information Director 973-596-8324 pillari@njit.edu



Tim Camp Asst. Director of Athletics/ Sports Information (973) 596-8461 timothy.camp@njit.edu



Jayson Smikle Assistant Athletic Director for Compliance (973) 596-5278 jsmikle@njit.edu



Tim Paul Assistant Director of Development for Athletics (973) 596-8489 tpaul@njit.edu

#### SPORTS MEDICINE

NJIT sports medicine is moving forward with the growth of the Highlanders program. Head trainer Matt Koscs, MS/ATC, oversees the program, ably assisted by assistant trainers Paul Grayner, MEd/ATC; Melissa Maskery, MS, ATC; Brittany Vondran, MS/ATC; and, Kyle Tuohy, BS/ATC.



Matt Koscs, who earned both his bachelor's and master's degrees from University of Delaware, has

served NJIT as head trainer since July 2009, a year after he joined the staff as an assistant trainer.

As an undergraduate at Delaware, he was recipient of the Paris Delligatti Memorial Award for Excellence in Athletic Training. He

#### Matt Koscs, ATC, Head Athletic Trainer earned his MS in Exercise Science

from Delaware in 2008.

Prior to his arrival at NJIT. Matt served three years as the head athletic trainer at Hodgson Vocational Technical High School in Newark, DE, from 2005 to 2008.

In addition to his work at the high school level, he was head athletic trainer for the Delaware Dynasty semi-pro soccer team in Wilmington, as well as with the Kirkwood Soccer Club in New Castle in 2005 and 2006.

He was employed from 2005 to 2008 at Christiana Care Physical Therapy Plus, in Newark, DE, where he was an athletic trainer and was the Director of Athletic Training Services in a clinical setting.

He is a NATABOC certified athletic trainer, as well as holding additional certifications as a professional rescuer and in first aid.

He resides in Metuchen, NJ with his wife Kristin and daughters Eloise, Claire and Madeleine.



Paul Grayner, ATC, Assistant Athletic Trainer Paul Grayner, who joined the NJIT staff as an assistant athletic trainer late in the 2008 calendar year, has a diverse

degree from American University in Washington, DC, Grayner has served as both a head and assistant trainer in the past.

From the mid-1970s to the mid-1980s, he was a trainer in the minor league systems of the New York Yankees and New York Mets from 1977 to 1985 and in 1984 he was assistant trainer with the Mets. He later worked with the Long Island Knights professional basketball team. At the collegiate level, he was head trainer at Division I Fairleigh Dickinson University in Teaneck, NJ from 1989 to 1998 and he earlier worked as an assistant trainer at Hofstra (1982-85) and Adelphi (1985) on Long Island before joining FDU as an assistant (1986-89).

In addition to his work in athletic training, Grayner is a financial services representative and a life insurance sales representative.

He resides in Dumont, NJ.

background in athletic training, having served at the college and professional levels, as well as in a fitness center setting.

A graduate of Saint Leo College in Florida and holder of a master's

#### Melissa Mackey, ATC, Assistant Athletic Trainer



Melissa Mackey, who joined the NJIT staff as an assistant athletic trainer in the summer of 2013, earned her bachelor's

degree, majoring in athletic training and minoring in strength and conditioning, from the University of Delaware in 2011. She earned her master's in athletic training at Temple University in May 2013.

As a graduate assistant, she worked in Philadelphia with several Division I teams at Drexel University and as an undergraduate, on the medical staff for Delaware's 2010 Division I Football Championship Series (formerly known as Division I-AA) national runner-up.

#### Kyle Tuohy, ATC, Assistant Athletic Trainer



Kyle Tuohy, a 2014 summa cum laude graduate of East Stroudsburg (PA) University, joined the NJIT

athletic training staff in September 2014.

Tuohy, who will attend graduate school while working at NJIT, won



Lauren Kravitz, who joined the NJIT staff as an assistant athletic trainer in the fall of 2015, earned her bachelor's degree,

majoring in athletic training from William Paterson University in 2013.

She is pursuing her master's in exercise science with a concentration in exercise physiology at Kean University with an multiple awards from his alma mater, including the David Carylon Athletic Training Outstanding Student Award in May 2014.

He had varied clinical internship experience starting in the Fall Semester 2012 and continuing through his senior year.

His internships included stints with the East Stroudsburg women's basketball team; Parkland High School and Pen Argyl High School,

#### Lauren Kravitz, ATC, Assistant Athletic Trainer

anticipated graduation in December 2015.

As a graduate assistant at Kean University, she was the primary contact for NCAA Division III men's and women's basketball, field hockey and men's and women's lacrosse.

Prior to graduation at William Paterson, she worked as an athletic training student, providing treatment for NCAA Division III football, softball, men's basketball and men's and women's soccer. She has worked as a trainer at numerous summer camps and before coming to NJIT, she earned the 2013 Merit Award for Research in the College of Health Sciences & Social Work and was the recipient of Drexel University Dragon Award for Leadership.

She is married to Mark Mackey.

both in Pennsylvania; the Tennessee Smokies professional baseball team, Class AA minor league affiliate of the Chicago Cubs; and Lafayette College in Easton, PA, where he worked closely with the Leopards football team in season and also worked with athletes from all in-season sports in the Fall Semester.

He holds several profession-related certifications, including from the National Athletic Trainers Association.

She has worked as an Occupational Therapist Aide at Optimum Orthopedics in Montclair, NJ, as well as an Aide at Push to Walk, a non-profit organization in Riverdale, NJ, that provides individualized workouts and resources to people with spinal cord injuries and other neurological conditions.

Her volunteer experience includes: National Special Olympics, Special Olympics of New Jersey Summer Games and Special Olympics of New Jersey Fall Games.

## Administration



Dr. Rizio is a board certified orthopedic surgeon and is fellowship trained in the field of sports medicine. He

Louis Rizio, MD, Team Physician

is a graduate of Rutgers and after earning his medical degree from the UMDNJ/New Jersey Medical School (recently reorganized and renamed Rutgers Biomedical and Health Sciences), Dr. Rizio completed his orthopaedic residency at Tufts University in Boston.

He then completed a sports medicine fellowship at the University of Miami. During his fellowship, he was assistant team physician of the Miami Dolphins, University of Miami Hurricanes, and the Florida Marlins.

Dr. Rizio, who specializes in sportsrelated injuries, practices at the Sports Medicine and Orthopaedic Center in Livingston, NJ. Prior to starting his own practice, Dr Rizio was the Chief of Sports Medicine at the NJ Medical School from 2000-2005. He currently is a professional, college, and high school team physician.

In 2013, Dr. Rizio was honored by the magazine New Jersey Monthly on its "Jersey Choice Top Doctors" list.

#### STRENGTH AND CONDITIONING

There are many ways to make a team better and a vital path to improvement comes with the mantra "bigger, stronger, faster".

It's how teams get better from within by maximizing individual and team performance in competition. The Strength and Conditioning staff also works closely with the Athletic Training Staff in the areas of injury prevention and rehabilitation.

In the summer and fall of 2014, NJIT's Strength and Conditioning took new direction with the appointment of Bobby Fisk as Head Strength and Conditioning Coach and Drew Culp as Fisk's Assistant Coach.



Bobby Fisk, Bobby Fisk, who was a basketball player in his own college days and coached the sport

after college, comes to NJIT from Xavier University in Cincinnati, where he was assistant coach of strength and conditioning for the entire Musketeers' program, which

#### Bobby Fisk, Head Strength & Conditioning Coach

competes in the Big East Conference.

Fisk, a native of Schenectady, NY, spent over two years at Hobart and William Smith Colleges in Geneva, NY, where, as head strength and conditioning coach, he worked with successful teams, including women's soccer (William Smith College), which won the 2013 NCAA Division III National Championship; football (Hobart), which advanced to the 2012 Division III national quarterfinals and the regional finals in 2011 and 2013; and basketball, where Hobart reached the second round of the 2012 NCAA Tournament.

Moving to the Division I level with Xavier in 2013-14, Fisk worked with all 16 of the school's teams, with a primary assignment to women's basketball, men's and women's soccer, baseball, and men's and women's tennis.

He is a graduate of the State University of New York College at Oneonta (BS, Business Economics, 2008), Averett University of Danville, VA (MBA, 2010), and California University of Pennsylvania (MS in Exercise Science, Performance Enhancement & Injury Prevention, 2013).

As a student-athlete, Fisk was a men's basketball player at NCAA Division I UMBC in Baltimore for three years before transferring to Oneonta, where he was on the team for two years, serving as captain as a senior and earning All-State

NJIT's head

strength and

conditioning

coach Bobby

Drew Culp to

be his assistant

Fisk named

coach in

University of New York Athletic Conference honorable mention.

As a senior for Oneonta's Red Dragons, he finished 16th in the nation in Division III in 3-point shooting percentage (.441) and 22nd in 3-pointers made per game (3.2) as a senior at Oneonta.

After graduation from Oneonta, he entered coaching while pursuing his master's degree at Averett, serving that program as assistant men's basketball coach (two years) and head strength and conditioning coach (one year).

Having received his master's degree from Averett in December 2010, he returned home to the Schenectady area and worked April 2011 to July 2011 as assistant strength and conditioning coach at nearby Siena College and with the minor professional basketball Albany Legends (head strength and conditioning coach).

Fisk holds multiple certifications and professional memberships.



September 2014.

Culp, who earned his bachelor's degree from Penn State University in 2010 and his master's degree from Penn State in 2012, most recently served as a volunteer assistant strength and conditioning coach at nearby Seton Hall prior to accepting his position with NJIT.

Drew Culp, Assistant Strength & Conditioning

At Seton Hall, Culp worked with the school's Big East Conference men's and women's basketball teams, as well as with the men's soccer team.

Between college and coming to New Jersey, Culp worked at Velocity Sports Performance in Irvine, CA. He was a Sports Performance Coach and Assistant Sports Performance Director. Specifically, he was the Head Strength and Conditioning Coach for the El Toro High School football team and also assisted in training National Football League combine athletes. He also offered private training to athletes in a range of sports and age levels.

Drew Culp was a graduate assistant strength and conditioning coach at Penn State, working with the Nittany Lions football team for over a year through preseason 2012 and working with 11 Olympic Sports teams in his final semester.

He holds multiple certifications, including both strength and conditioning and first aid and CPR.



#### ACADEMIC ENRICHMENT

#### Sandra Taylor, Director of The Learning Center

Sandra Taylor was appointed as Director of The Learning Center in late September

2014 after serving as Interim Director for the previous 16 months.

She joined NJIT in January 2010 as Academic Advisor for Student-Athletes working in NJIT's Center for Academic and Personal Enrichment (CAPE), which has since been renamed as The Learning Center.

She mentored student-athletes in the areas of academic support, personal development, leadership, and community service. She was instrumental in bringing the Chi Alpha Sigma Honor Society for student-athletes to campus and has been individually certified from the N4A (National Association of Academic Advisors for Athletics) as an academic advisor for studentathletes.

In May 2013, she was elevated to Interim Director of CAPE and presided over its transition to the Learning Center in August of 2014. The Learning Center provides academic support to all students, mentoring and workshops, tutoring in areas outside of math and writing, and testing accommodations for students with disabilities. She has served on NJIT's Strategic Planning, Academic Advising, Retention and Persistence, Customer Service, Student Satisfaction, and Athletic Oversight Committees.

Prior to joining NJIT, Taylor spent 17 years as a key member of the Manhattan College Department of Athletics. She earned both her bachelor's degree in secondary education and her master's degree in special education from Manhattan College and is working on her doctorate in educational leadership at St. Mary's University in Winona, MN.

Working in the athletics department at Manhattan, a founding member of the Metro Atlantic Athletic Conference, Taylor was Associate Director of Athletics and Senior Woman Administrator, having filled those posts from 1996 until joining NJIT in 2010,

For much of her time on the Manhattan staff (1995 to 2003), she was Chief Athletic Department Compliance Officer, with responsibility for Manhattan's adherence to NCAA Division I, MAAC and college regulations. She began her service at Manhattan as Athletic Department Ticket Manager, serving in that capacity from 1993 to 2003.

In her time at Manhattan, she served on numerous NCAA, conference and internal college committees, including service on the NCAA Division I Management Council from 2004 to 2007 and as chair of the NCAA Women's Lacrosse Committee from 2002 to 2006.

At the conference level, she chaired the MAAC Women's Basketball Committee from 1997 to 2009 and also served on four other sport committees, as well as on the MAAC Committee on Athletic Administration, with service as vicechair in 2008-09.

Internally at Manhattan, her assignments included service on the Middle States Review in 2000 and on the NCAA Certification Committee.

Sandra and her husband, Ken, who is Associate Athletics Director/ Development and Marketing at Monmouth University after many years as Associate Commissioner at the MAAC, reside in Monroe Township, NJ, with their daughters, Katherine, who was born in May 2004, and Samantha, who was born in July 2009.

#### Mike Spisto, Eligibility Certification Officer/Academic Advisor for Athletics



Mike Spisto moved to administration as NJIT's Eligibility Certification Office/ Academic

Adviser for Athletics in the Spring of 2013, working in the Center for Academic and Personal Enrichment (CAPE), now named The Learning Center.

For the previous five years, he was the top assistant coach on the men's basketball staff, working with head coach Jim Engles in an association that culminated with the Highlanders capturing the 2013 regular season championship of the Great West Conference.

In addition to 14 years college coaching—five at NJIT—he served as Director of Athletics at the State University of New York at Delhi in the two years before he joined Engles' coaching staff with the Highlanders.

He had two stints as head coach at SUNY at Delhi sandwiched around three years as a Division I assistant with Rider and Albany (NY). He began his coaching career with two years an assistant at his alma mater, Division III SUNY Oneonta.

At Delhi, which is also an alma mater, he was head coach from 1999 to 2001, left to become a Division I assistant and then returned for another two-year stint as head coach from 2004 to 2006 before becoming AD at Delhi.

His head coaching record in four years at SUNY Delhi was 86-31 and both stints included championships and coaching awards. His first Division I coaching assignment came at Rider University in 2001-02, where he worked alongside Jim Engles as an assistant when Rider captured its first-ever Metro Atlantic Athletic Conference regular season championship.

Heading to the University at Albany (NY), he helped recruit the team that would win back-to-back America East Conference championships.

Spisto's coaching career began at Oneonta State following his 1997 graduation. In addition to his bachelor's degree from Oneonta, he earned an associate's degree from SUNY Delhi, as well as an MSS from United States Sports Academy.

He played at both Delhi and Oneonta and was all-region twice at Delhi, where he is the career assists leader. At Oneonta he was captain as a senior after winning an ECAC title his junior year.

Mike and his wife, Katie-Lynn, reside in Staten Island, NY, with their young children: sons Michael (10) and Christopher (7), and daughter Alyssa (3).



Brittany Vorndran, Academic Advisor for Student-AthletesBrittanyShe earned her master's in

Vorndran, who joined the NJIT staff as an assistant athletic trainer in the summer of 2012, earned

her bachelor's degree, majoring in athletic training, from Bridgewater (MA) State University in 2010 and was the school's 2008-09 Athletic Training Student of the Year. She earned her master's in Kinesiology at James Madison University in Harrisonburg, VA, in May 2012.

At James Madison, she worked with the cross country, track and field, tennis and cheerleading teams.

A resident of Millville, NJ, she has worked as a substitute teacher for the Millville Board of Education.

## Administration

#### SENIOR ADMINISTRATION

Lenny Kaplan Andrew Schwartz Stephanie Pillari Jayson Smikle Tim Camp Brian Callahan Michael Siegel, PhD Kerry Feder

#### Assistant Vice President/Director of Athletics Senior Associate Athletic Director Acting Senior Woman Administrator Assistant Athletic Director for Compliance Asst. Athletic Director for Sports Information Assistant Director of Physical Education Faculty Athletic Representative Administrative Assistant for the Director of Athletics

#### ACADEMIC SUPPORT

Sandra Taylor Mike Spisto

Director of The Learning Center; Eligibility Certification Officer/ Academic Advisor Athletics

#### ATHLETIC TRAINING

Matt Koscs Paul Grayner Melissa Mackey Kyle Tuohy Lauren Kravitz Dr. Louis Rizio

COMPLIANCE Jayson Smikle

Raquel Green

Assistant Athletic Trainer Assistant Athletic Trainer Team Physician

Assistant Athletic Director for Compliance Compliance Coordinator

#### DEVELOPMENT

Tim Paul

Assistant Director of Development for Athletics

#### FLEISHER ATHLETIC CENTER/ WARREN STREET FITNESS CENTER

Casey MacDonald Joe Vacca

Jonathan Walker

Stephanie Pillari

Courtney Caden

Interim Operations Manager Athletics Business Coordinator/ Ticket Manager

#### SPORTS INFORMATION

Tim Camp

Assistant Athletic Director for Sports Information Assistant Sports Information Director Assistant Sports Information Director

#### STRENGTH AND CONDITIONING

Bobby Fisk Drew Culp Head Strength and Conditioning Coach Assistant Strength and Conditioning Coach

#### COACHING STAFF DIRECTORY

#### BASEBALL

Brian Guiliana Robbie McClellan Grant Neary Craig Anderson

#### **MEN'S BASKETBALL**

Jim Engles Brian Kennedy Jesse Agel Kim Waiters Andrew McGlynn

#### WOMEN'S BASKETBALL

Steve Lanpher DeAnn Kraft La Kea Jones **Epiphany Smith** 

#### **MEN'S & WOMEN'S CROSS COUNTRY**

Al Alonso John Crawford

#### **MEN'S AND WOMEN'S FENCING**

Yefim Litvan

#### Jason Henderson Danielle Henderson Ben Igoe

#### **MEN'S LACROSSE**

Travis Johnson Brad Conlon Fran Gormley Brian Tironi

#### **MEN'S SOCCER**

Didier Orellana David Janezic Augi Freitas Anthony Tuesta

#### WOMEN'S SOCCER

Mandi Risden Scott Waddell Chris Duggan Tim Verschuren

#### **MEN'S SWIMMING & DIVING**

Michael Lawson Mark Albright Shawn Bryan Anthony Cacella

#### **MEN'S AND WOMEN'S TENNIS**

Ira Miller Jacob Myer Livia Gherman

Al Alonso John Crawford James Luginsland

#### **MEN'S VOLLEYBALL**

Danny Goncalves Brennon Dyer

#### WOMEN'S VOLLEYBALL

Pete Volkert Ariel Scott Anthony Valbrun Marc Solondz

Head Coach Assistant Coach Assistant Coach Volunteer Assistant Coach

Head Coach Assistant Coach Assistant Coach Assistant Coach Director of Basketball Operations

Head Coach Assistant Coach Assistant Coach Assistant Coach

Head Coach Assistant Coach

Head Coach Assistant Coach Assistant Coach Assistant Coach

Head Coach Assistant Coach Assistant Coach Volunteer Assistant Coach

Head Coach Assistant Coach Assistant Coach Volunteer Assistant

Head Coach Assistant Coach Assistant Coach Volunteer Coach

Head Coach Assistant Coach Assistant Coach Volunteer Diving Coach

Head Coach Assistant Coach Assistant Coach

#### **MEN'S AND WOMEN'S TRACK AND FIELD (INDOOR & OUTDOOR)**

Head Coach Assistant Coach Assistant Coach (Throws)

Head Coach Assistant Coach

Head Coach Assistant Coach Assistant Coach Volunteer Coach

Warren Street Fitness Center Front Desk

#### Head Athletic Trainer Assistant Athletic Trainer Assistant Athletic Trainer

# NJIT & NCAA Division I

Beginning on September 1, 2009, the entire NJIT athletics program officially gained across-the-board active membership in NCAA Division I, completing a process that began officially in 2003.

NJIT, its teams and student-athletes enjoy the full benefits of Division I membership, including eligibility for Division I postseason championship competition and the inclusion of the Highlanders among the national Division I leaders in statistics maintained by the NCAA.



**Emmanuel Tselentakis** 

Within months of NJIT's active Division I membership, the school won its first national Division I statistical championships, as women's volleyball player Sabrina Baby led the nation in digs per set and her teammates captured the team crown for digs, as well.

The NCAA's decision to make NJIT a full member of Division I completed a specific timetable that required NJIT and its Department of Athletics to meet a series of annual benchmarks before proceeding to the next step in the process.

NJIT, which competed in NCAA Division II beginning in 1997-98 and in NCAA Division III for more than two decades before that, made its first formal move toward Division I

reclassification with men's soccer paving the way in 2003. That move grew out of November 2002 meetings among then-President Robert A. Altenkirch, then Vice President Joel Bloom (who would later succeed Altenkirch as NJIT's President) and Director of Athletics Lenny Kaplan. From there came a proposal for Dr. Altenkirch to the Board of Trustees, which unanimously approved in February 2003 a plan to reclassify men's soccer to Division I. Little more than two years later, the NCAA approved NJIT's proposal to begin advancing its entire program to Division I.

Men's soccer achieved active Division I status in 2005 and NJIT women's soccer became postseason-eligible in 2007. The remaining programs also began reclassifying in 2005, with active status taking longer for an entire athletics program than under the single-sport- per-gender track used for the two soccer programs.

In 2005-06 the lion's share of the competition for all but the men's soccer program came at the Division II level. In 2006-07, 2007-08, and 2008-09, NJIT's teams competed at the Division I level and fully complied with NCAA Division I rules, but were not eligible for championships at the top level.

Every facet of the program has been enhanced in the move to Division I with a special emphasis placed on student-athlete welfare. Facility upgrades have gone along with support staff expansion. NJIT has built a model NCAA Division I rules compliance regimen within its athletics program and across the entire university.

Further, the Board of Trustees embraced the transition to Division I as part of the University's strategic plan to enhance the quality of campus life for all students.

NJIT's teams compete throughout the United States, taking on opponents from schools that are instantly recognizable for their stature in academics and athletics.



Tim Coleman

NJIT student-athletes have faced opponents every lvy League institution, as well as the Patriot League, including Army and Navy, Buckell, Lafayette, and Lehigh.

The Highlanders have also competed against teams from every Division I conference with teams either in the Northeast or Mid-Atlantic States, including the America East, American Athletic, Atlantic 10, Big East, Colonial Athletic Association, Metro Atlantic Athletic, Mid-Eastern Athletic, and Northeast.


The eighth New Jersey-based institution in Division I, NJIT has competed against all seven of its home state peers, including Rutgers and Seton Hall.

In addition, Highlander teams have taken on squads from power conferences such as the ACC, Big Ten, Big 12, and Pac-12.

NJIT joined its first Division I conference in 2009-10 when the Great West became an all-sports conference and women's tennis captured back-toback league titles in 2011 and 2012. In 2012-13, the final year of the GWC, NJIT men's basketball was regular season champion and NJIT women's basketball was GWC Tournament champion.

Moving on from the Great West, NJIT women's tennis joined the America East Conference in 2013-14 and finished as conference runner-up in 2014, the Highlanders' first try at the AEC title. NJIT men's soccer began play as a member of the Sun Belt Conference in 2014. Also in 2013-14, NJIT men's swimming became one of three new members in the Coastal Collegiate Swimming Association (CCSA). In June 2015, NJIT and the Atlantic Sun Conference announced that the Highlanders would become the newest full member of the A-Sun. Founded in 1978 as the Trans America Athletic Conference, the conference took on its present name following the 2001 season.

The Atlantic Sun Conference will be the home of 13 of NJIT's varsity teams in 2015-16, with men's soccer moving over from the Sun Belt in 2016-17, bringing the total of A-Sun teams from NJIT to 14.



Rob Ukawuba

# Athletics Facilities

#### COMING IN FALL 2017-

#### THE NJIT WELLNESS AND EVENTS CENTER

### NJIT hosted a groundbreaking ceremony on Thursday, November 12 for the Wellness and Events Center (WEC), a sleek new building that has the promise to become the social centerpiece of a revamped campus.

The Wellness and Events Center, already nicknamed WEC, is a \$102 million building that will be constructed on the site of the current Lubetkin Field at Mal Simon Stadium athletic field. WEC will extend across the length of the field, which will later be rebuilt on the north side of the building. The construction of WEC, to begin after the groundbreaking, will be finished in the fall of 2017.

The WEC will accommodate the rapid growth of the school's athletic department, student body, and campus community. In addition to a number of conference, academic, and community facilities, the building will house a first-class basketball arena, natatorium, locker rooms, indoor track, concessions, suites, offices, and a fitness center.

The 3,500 seat basketball arena will compare favorably with many Division I mid-major facilities throughout the country, allowing NJIT to continue to grow their men's and women's basketball programs.




WEC will have many amenities, just some of which include:

- A 25-meter swimming pool with diving area
- A fitness center with cardio equipment and weights
- Lounges, study areas and multipurpose rooms
- An indoor 10,000 square feet turf space
- Two practice courts for intramural and intercollegiate sports
- A running track that will encircle the concourse of the first-floor arena
- The arena will seat 3,500 people, but the bleachers are designed to retract, allowing the floor space in the arena to triple in size.
- The expanded floor space will host campus events and professional conferences
- An inside path on the first floor will allow students to walk from the subway and other areas on Lock Street to the main campus quad
- A 30-foot-wide promenade between Tiernan Hall



- The outside steps and the open space on WEC's northside are designed for students to sit comfortably
- WEC will be three stories high and its north side will be all windows, through which natural light will flood into the building. The tall windows will overlook the new athletic field.

### **Athletics Facilities**



### The New Jersey Institute of Technology teams play home games and practice in a combination of facilities on campus and off.

The on-campus facilities include Lubetkin Field at Mal Simon Stadium for outdoor sports and the Estelle and Zoom Fleisher Athletic Center for indoor sports. In addition, NJIT in 2011 opened is the Naimoli Family Athletic and Recreational Facility, a multi-purpose indoor facility on the site of the former outdoor tennis courts.

Off-campus venues include Bears and Eagles Riverfront Stadium, a professional minor league stadium that is the home of NJIT baseball; the Prudential Center, home of the NHL Devils and NBA Nets, which has hosted selected NJIT basketball games; and, Branch Brook Park in Newark and Van Cortlandt Park in the Bronx, home sites for NJIT cross country. All except for Van Cortlandt Park are less than two miles from the NJIT campus.

#### LUBETKIN FIELD AT MAL SIMON STADIUM

The men's and women's soccer teams play their home games and practice on campus at Lubetkin Field at Malc Simon Stadium, a firstclass venue for college soccer.

The field on the west end of NJIT's University Heights campus is an all-weather facility, with 24/7 availability for competition or practice. Outfitted with SprinTurf artificial grass in the summer of 2004, Lubetkin Field at Mal Simon Stadium also includes lighting for night contests, bleacher seating for more than 1,200 spectators, a press box and scoreboard.

The fully-enclosed facility, with its entrance a few feet opposite the entrance of the indoor Estelle and Zoom Fleisher Athletic Center, can take its place alongside any college soccer facility in the Northeast.

The home of Highlanders soccer served as the host site for the first-ever Great West

Conference women's soccer championship tournament in November 2009. Previously, NJIT hosted the three-day 2005 ECAC Division II women's soccer championship tournament.

In the fall of 2005, when the Northeast was hit with record rainfall, games went on without a hitch at Lubetkin Field, thanks to the quality of the surface. Indeed, with the rain disrupting schedules around the region, some crucial Big East contests involving Seton Hall were



The Estelle and Zoom Fleisher Athletic Center

moved to NJIT's home field. Those games, too, went off without a hitch.

#### ESTELLE AND ZOOM FLEISHER ATHLETIC CENTER

The NJIT men's and women's basketball teams and men's and women's volleyball teams play their home games in the Fleisher Athletic Center gymnasium, while the swimming and diving team competes and practices in building's pool. The Fleisher Center also houses intercollegiate fencing, as well as all athletic department offices, varsity and general weight and fitness rooms, and the athletic training room.

In the summer of 2006, the gym underwent renovation to include installation of a new floor and baskets, new lighting, new sound system and new scoreboards, along with entirely new seating for approximately 1,500 spectators after the first phase of renovation. The back bay 'C gym' can be sectioned off from the main competition floor, making the facility useful for intramurals, physical education classes and campus recreation time, while being able to host multiple simultaneous events.

A six-lane swimming pool in Fleisher Athletic Center is home to the NJIT swimming team. Fencing has its own area on the second floor of the building.

In addition to all athletic department offices, the Fleisher Athletic Center also houses the sports medicine staff in the Athletic Training Room and the varsity weight room, supervised by the head strength and condition coach. The building's third floor is home to a fitness center, which is open for use by all students and staff.

# Athletics Facilities



#### THE NAIMOLI FAMILY ATHLETIC & RECREATION FACILITY

Opened in 2011, the facility is approximately 25,600 square feet. The Naimoli Family Center will be a multipurpose space for athletics, community recreation, and gatherings involving large numbers of people.

Built on top of the old outdoor tennis courts adjoining the Fleisher Athletic Center, construction of this new building has been made possible, in part, by a generous gift from Vincent Naimoli '62, Chairman and CEO of Anchor Industries International and Chairman Emeritus/ Founder of the Tampa Bay Rays major league baseball team.

The facility houses courts for tennis and is available for other athletic and recreational activities, including practice for basketball and volleyball. It is heated and air conditioned, with flooring appropriate for the intended athletics and recreational activities.

Its indoor tennis courts offer vital year round practice and playing opportunities for NJIT's intercollegiate tennis teams, which have been consistently successful in the transition to Division I. In 2011, the women's tennis team became NJIT's first conference championship team in the Division I era.

#### BRANCH BROOK PARK AND VAN CORTLANDT PARK

A hallmark of the NJIT cross country program under veteran coach Al Alonso is its ability to host cross country competition that have made Highlander-sponsored races a popular destination for schools from throughout the New York/New Jersey area.

In 2009, NJIT hosted the Great West Conference championships at Van Cortlandt Park in the Bronx, and the course, which is home to some of the most prestigious events in the sport, is also the home venue for other annual NJIT-hosted races. Branch Brook Park, which is a public park of Essex County, reaches into several towns, including Newark, with the park entrance less than a mile from the NJIT campus.

#### TRACK FACILITIES

The NJIT men's and women's indoor track & field team trains at the Jersey City Armory which is home to a 6-lane indoor 200m track while the outdoor track & field team trains at the Nat Turner Park 6-lane outdoor 400m track.



NJIT Athletics Weight Room at Estelle and Zoom Fleisher Athletic Center



#### **RED BULL ARENA**

Located in Harrison, NJ, just across the Passaic River from Newark and less than three miles from the NJIT campus, the new home of the New York Red Bulls (opened in March 2010) sets the standard for soccer venues across North America.

The state-of-the-art soccer-specific facility is a major component of a multi-billion dollar development.

Red Bull Arena has a number of key design elements which give its seating bowl a close-to-the-action feeling and the unique stadium roof design extends from its leading edge over the entire seating bowl and then curve down to the concourse.

The overall seating capacity for soccer is 25,000, including 30 luxury suites (20 lower level and 10 upper level) and 1,116 club seats. Other amenities include three stadium clubs and two retail outlets.



#### BEARS AND EAGLES RIVERFRONT STADIUM

Bears and Eagles Riverfront Stadium, the \$30 million state-ofthe-art home of professional baseball and, since 2004, the home of NJIT Highlanders baseball, officially opened to the public on July 16, 1999. With a seating capacity of 6,200, "The Den" affords fans an up-close view of the action. The ballpark also has 20 luxury suites, a picnic area, a party deck, a concert stage situated behind the outfield wall and a major league-caliber press box.

In December 2005, NJIT and the Bears held a joint press conference to herald a new partnership that includes a 10-year deal that extends Bears and Eagles Riverfront Stadium as the home of NJIT Highlanders baseball.

# Atlantic Sun Conference



July 1, 2015 will go down as one of the most important days in the history of athletics at New Jersey Institute of Technology.

On that day, NJIT formally became a full member of the Atlantic Sun Conference, giving a Division I conference home to 14 of the 19 Highlander intercollegiate sports. For NJIT, which began the transition to NCAA Division I in 2003-04, becoming a championship-eligible member of the NCAA's highest level on September 1, 2009, membership in the A-Sun offers the University's student-athletes the full Division I experience for the first time.

#### About the Atlantic Sun Conference

For 37 years, the Atlantic Sun Conference has supported its member institutions in providing intercollegiate athletics programs committed to Building Winners for Life. The A-Sun meets it mission by maintaining the highest standards in academic and athletic achievement, creating a balance between student and athlete. Adding an emphasis on sportsmanship in the competitive arena and fostering leadership opportunities through community service, the A-Sun, its member institutions and its student-athletes aim for an overall educational experience that is successful in Building Winners for Life.

The 2014-15 season was another bright spot for the A-Sun for a number of reasons, as the conference and its member institutions celebrated record levels of excellence both on and off the field:

#### BUILDING

The student-athletes of the A-Sun consistently achieve academic accolades at all levels...

• Three institutions set record highs in the 2014-15 A-Sun All-Academic honors. More than 68 percent of the studentathletes in the A-Sun posted a 3.0 grade point average or better, setting a new A-Sun record, including the nearly 86 percent of Lipscomb student-athletes honored as the Bisons claimed the league Academic Trophy for the second-straight year.

- For the sixth-consecutive year more than 60 percent of the A-Sun's teams were honored, a first for the conference. Also, for the third straight year at least three institutions recorded new highs in their final percentages of student-athletes honored academically.
- In addition to the institutional highs in the A-Sun All-Academic honors, a total of eight sports also recorded percentage highs and four sports also turned in totals of at least 80 percent of the teams recording a 3.0 GPA or better.
- Eleven total Atlantic Sun Conference male and female soccer programs received Team Academic honors from the NSCAA, and seven of eight A-Sun women's soccer teams were recognized by the NSCAA.
- A total of eleven A-Sun student athletes were honored with Capital One Academic All-District honors, with USC Upstate men's soccer player Marvin Schmiege earning All-American accolades based on his performance on and off the pitch.

#### WINNERS

... while performing at a high level in the competitive arena ...

- Three men's basketball teams earned invitations to postseason play with North Florida in the NCAA, while FGCU and USC Upstate both earned spots in the CIT. For the seventh-straight season, the conference earned a postseason victory as the Spartans defeated James Madison, 73-72 in the opening round.
- Ty Greene (USC Upstate) capped an exceptional career earning Player of the Year honors in the A-Sun, as well as national recognition by capturing the Lou Henson Award as the National Mid-Major Player of the Year.
- The 2015 A-Sun Men's Basketball Championship Final drew in a conference record 6,155 fans.
- FGCU women's basketball spent six weeks in the national rankings, en route to conference record-tying seventh seed in the NCAA Tournament. The Eagles posted the league's first women's basketball tournament victory since 1998 with a 75-67 opening round victory against Oklahoma State.
- Every A-Sun conference basketball game was aired on the

ESPN family of networks. The Atlantic Sun accounted for 20 percent of ESPN3's college basketball inventory.

- USC Upstate softball advanced to the NCAA tournament for the third consecutive year, picking up a win against Fairfield. It marked the sixth consecutive time an A-Sun team has won an NCAA Regional match up.
- FGCU women's soccer hosted Auburn in the 2014 NCAA Tournament, marking the first time in school history an NCAA Championship event took place on campus and the first time an A-Sun women's soccer team hosted a tournament contest.
- For the first time in conference history two A-Sun Volleyball

teams were awarded spots in the NCAA Tournament field of 64 with Jacksonville receiving the automatic bid and Lipscomb earning the league's first at large selection.

- Men's golf sent a record-tying four teams to the NCAA Regionals, giving the conference at least two teams in Regional play for eight-straight years.
- FGCU men's tennis head coach CJ Weber was named the Wilson/Intercollegiate Tennis Association Southeast Region Coach of the Year.
- North Florida's Donnie Dewees was selected in the second round by the Chicago Cubs, giving the A-Sun three players in the last three years selected in the first two rounds of the MLB First Year Player Draft (Max Pentecost, 2014 and Chris Anderson, 2013)

#### FOR LIFE!

...and preparing themselves to become valuable members of their community.

 A total of 14 Atlantic Sun Conference teams posted perfect scores for the 2013-14 academic year and 98 percent cleared the NCAA's standard benchmark in the NCAA's 11th annual Academic Progress Rate report. A total of 67 A-Sun teams met or exceeded the most recent four-year Division I APR of 978.

#### Atlantic Sun Conference 3370 Vineville Avenue, Suit 108-B Macon, GA 31204-0790

Phone Fax Home page 478-474-3394 478-474-4272 www.Atlantic Sun.org

Commissioner: Ted Gumbart

Associate Commissioner, Administration: Meredith Eaker Associate Commissioner, Operations: John Roberts Associate Commissioner, Compliance Mike Hagen Assistant Commissioner, Media Relations:Patrick McCoy Director of Business Services: Pat Bush Director of Public Relations: Craig Threlkeld Director of Championships: Keith Hendrix Director of Media Relations: Johannes Schneider Director of Broadcast Services: Olivia Walter Assistant Director, Media Relations: Wilder Treadway Executive Assistant, Office Manager: Melody Battle Additionally, 69 A-Sun teams in the 2013-14 measure posted at or above their sport-specific averages.

• The A-Sun also had 14 teams recognized by the NCAA for earning Public Recognition Awards, based on their most recent multi-year APR. These awards are given each year to teams with APRs in the top 10 percent in each sport. The A-Sun recorded at least 13 teams for the fourth straight year, and for the seventh consecutive year the A-Sun has had at least 10 teams earn the award. The A-Sun has totaled 124 Public Recognition Awards since they first were awarded in 2004-05.

• Jacksonville pitcher Brian Holcomb, a 17 year U.S. Navy veteran and wounded warrior, earned his first collegiate start at the age of 34 in 2015.

- The second annual A-Sun Winners for Life Team honored student-athletes from each of the eight member institutions who best represent the A-Sun's commitment to "Building Winners for Life." Those student-athletes maintain the highest standards in academic and athletic achievement; represent a true balance between student and athlete; exhibit and promote sportsmanship in the competitive experience; and exhibit leadership through community service on- and off-campus and at home.
- For the second consecutive year, seven Atlantic Sun Conference member institutions were named to the 2014 President's Higher Education Community Service Honor Roll, one with distinction.

The Atlantic Sun Conference is a NCAA Division I league with eight member institutions committed to Building Winners for Life. The A-Sun meets the challenge of maintaining the highest standards in academic and athletic achievement with a true balance between student and athlete. Headquartered in Macon, Ga., the A-Sun footprint reaches into seven of the top 50 media markets in the nation. The A-Sun includes a blend of the most prestigious and dynamic private and public institutions in the region: Florida Gulf Coast University, Jacksonville University, Kennesaw State University, Lipscomb University, New Jersey Institute of Technology, University of North Florida, University of South Carolina Upstate and Stetson University.



### Head Coach Jim Engels



Few college coaches anywhere, in any sport, have transformed their program the way Jim Engles has transformed NJIT men's basketball since taking over as head coach on April 10, 2008.

Now, it's easy see what the Highlanders have become under Engles' leadership—a respected Division I program whose players combine mental and physical

toughness in all parts of the game with efficient execution of a diverse offensive playbook; a team capable of beating a national Top 25 opponent on the road and capable of winning close games in the crucible of a national postseason tournament play.

What's more difficult, if you weren't there to witness it, is to appreciate how far the program has come with Engles at the helm.

Stepping in at NJIT for the 2008-09 season, he inherited a program that had been 0-29 the year before in its second season of Division I competition. On top of that, the top two scorers and the top rebounder were gone from the previous year's winless team.

The 0-29 from the previous year had been preceded by four losses at the end of the 2006-07 season. And NJIT was an Independent, with no conference tournament to look forward to. In fact, zero chance at postseason play in those years.

In that first year, the improvement was modest in terms of wins (one), but the specter of the program's long losing streak was put to rest, ending in the 19th game of Engles' first season as a head coach.

The win (61-51 over Bryant on January 21, 2009) attracted national attention, as reporters focused on the Highlanders' determination in snapping their skid. Engles handled the

ensuing coverage with grace, adding to his "good guy" image, earned in the New Jersey/New York college basketball community and with his co-workers in 18 years as a hardworking assistant coach at three different programs.

The losing streak was history, but at least as important, Engles and his staff put in place a regimen that set the tone for future improvement. Even now, with his teams winning more games, the coach has great praise for that first team, lauding the players who put their faith in a new coach and continued to buy in, laying the foundation for what came in the games and years that have followed.

From one win in Engles' first season, the Highlanders won 10 in his second and 15 each in his third and fourth seasons.

In his fifth season (2012-13), NJIT men's basketball reached a new height, winning 16 games. That was up one from the 15 the Highlanders achieved the previous two seasons. But included in the record 16 victories was 6-2 a record in the Great West Conference, good for the GWC regular season championship

Within the 16-13 overall record were losses in four games against teams from the vaunted Big East Conference. Even in defeat, the NJIT team gained credibility. There was a 64-63 loss at Providence. Later, there was an 8-point loss at St John's in a game the Highlanders trailed by a single point with 3:52 remaining. There was a 9-point loss at Seton Hall and a 10-point loss at Villanova.

After five years of successive upward win totals, mathematical reality took over and 2013-14 finally saw an Engles-coached team win fewer games than it had won the season before. Having won 16 games in 2012-13, NJIT made a small drop to 13 victories in 2013-14.

But a look at the facts shows another great coaching job. More than two-thirds of the 2012-13 team's points went out the door on graduation day, leaving a mostly inexperienced roster for the 2013-14 season, with no seniors and just two juniors.

With a still-young squad in 2014-15 (two seniors), the previous season's experiences paid off in a big way as NJIT had a watershed season that would make Engles and his Highlanders a national story, and for all the right reasons.

The one day that will live forever in the annals of NJIT athletics was December 6, 2014. The Highlanders had never faced a team in the National Top 25 (when that team was in the Top 25). On that first Saturday in December, Engles and the Highlanders went into Ann Arbor and stunned one of college

basketball's perennial elite programs, Michigan, 72-70 when the Wolverines were ranked #17 in the AP national poll and #16 in the USA Today national poll.

As great as that signature win was, NJIT still had to prove it wasn't a one-off fluke. The Highlanders did exactly that, finishing with 21 victories. The wins came against teams from nine different Division I conferences, including Northeast Conference regular season champion St. Francis Brooklyn, Ivy League co-champion Yale, and Mid-Eastern Athletic Conference champion Hampton, which would win a First Four game in the NCAA Tournament.

The Highlanders were a program-record 15-2 at home, including three consecutive wins in sold-out Fleisher Athletic Center in the CollegeInsider.com Tournament (CIT), reaching the semifinals at Northern Arizona. From December 30 to the end of the season, NJIT's record was 16-3.

Engles was honored by CollegeInsider.com as 2014-15 John McLendon National Coach of the Year and shared the 2014-15 Peter A. Carlesimo Division I Coach of the Year award from the Met Basketball Writers. NJIT's Engles was also among 16 finalists for three other CollegeInsider.com awards: Hugh Durham Award, Jim Phelan Award, and Skip Prosser Man of the Year Award.

Damon Lynn, the record-setting sophomore, received honorable mention on the Associated Press 2014-15 All-America team, becoming the third Highlander in four years to be so recognized. He was voted onto the Metropolitan Basketball Writers Association Division I second-team (first NJIT men's player to receive All-Met second team) and Eastern College Athletic Conference Division I all-star third team. Lynn is the first player in NJIT history to reach 1,000 career points as a sophomore (1,078).

With the 2014-15 season ongoing, New Jersey Institute of Technology announced plans to build a new on-campus Wellness and Events Center, planned to break ground for construction in late 2015 with an eye toward opening in 2017.

In the wave of media coverage after the win at Michigan, Engles voiced NJIT's case to gain admission into a Division I conference and that theme was supported throughout the news media for the "little engine that could" program which, despite being the only remaining Independent in Division I, had proven its worth where it matters most—in competition.

With the plans to build the new \$100 million Wellness and Events Center and continuing success on the court gaining

national notice in college sports, NJIT got the call to become the eighth full member of the Atlantic Sun Conference, effective July 1, 2015.

Commitment, hard work, and attention to detail are a hallmark of Jim Engles' work ethic. He brought it with him when he signed on at NJIT and it's what continues to drive him as he prepares for a future with expectations formed by what his program has accomplished.

NJIT is the first head coaching job for Engles, who agreed to lead the Highlanders after having been an assistant coach at the Division I level for 18 years.

A 1990 graduate of Dickinson College in Pennsylvania, where he was a three-year letter winner, Engles jumped into coaching at the Division I level in 1991 as a graduate assistant at Wagner College on his native Staten Island, NY. From that point on, he earned the respect of his peers throughout the region.



He soon became a full-time assistant at Wagner under head coach Tim Capstraw and remained with the Seahawks through the 1996-97 season, when he moved on to Rider University in Lawrenceville, NJ.

Engles stayed at Rider from 1997 to 2003, serving as the top assistant under head coach Don Harnum, who is now Rider's Director of Athletics. From Rider, Engles moved on to Columbia, where he joined the new staff under head coach Joe Jones in 2003-04. Engles was the top assistant coach with the Lions until he was hired to lead NJIT's fortunes.

In two of his stops—Wagner and Columbia, Engles was part of noteworthy turnarounds. And at Rider, he was with teams that approached 100 total wins in his six-year stint.

At Wagner, he was part of the best winning percentage turnaround in all of Division I, as the Seahawks went from four wins in 1990-91 to 16 wins in 1991-92, his first season as a

full-time coach. A year later, Wagner played for the Northeast Conference championship and won a school-record 18 games.

At Columbia, he was part of a new staff that achieved instant results upon its arrival in 2003-04. The previous season, Columbia was 2-25 overall and winless in 14 lvy League games. In Engles' first season, the Lions produced a 10-17 overall record, including a 6-8 mark in the lvy League.

In 2006-07, Columbia posted a 16-12 record, the program's best in 15 years. In 2007-08, the Lions were 7-7 in the lvy League for a second straight year, matching the program's best league record since it was 10-4 in 1992-93.

His six-year run at Rider included the 2001-02 Metro Atlantic Athletic Conference regular season title with a 13-5 conference record and Rider's first-ever berth in the postseason National Invitation Tournament.

Engles, who starred at St. Peter's High School on Staten Island has strong basketball bloodlines. His grandfather, Ken Engles, was a player and coach at Georgetown. And Jim's uncle, John, was a star at Penn under Hall of Fame coach Chuck Daly.

Jim and his wife, Meegan, reside in Convent Station, NJ, with their two daughters, Kelcie and Ryenn.



### Brian Kennedy Assistant Coach

### Jesse Agel Assistant Coach



Brian Kennedy joined the Highlander men's basketball coaching staff in August of 2012 as an assistant under Jim Engles.

Kennedy has a rich background in basketball, dating back to his days as a player, first at Princeton University (1987) and later Monmouth (1988 through 1990), eventually serving as the Hawks' team captain.

Kennedy remained in basketball after graduation from Monmouth,

working with his family's basketball business, the Hoop Group, which later became the largest corporation dealing with camps, player development and tournaments.

Kennedy took his first job as an assistant coach in 1997 at DePaul University, joining the staff headed by his uncle Pat. In his five seasons in Chicago with the Blue Demons, Kennedy helped DePaul get back to the NCAA Tournament in 2000, the school's first appearance in March Madness in almost a decade. He also helped to guide the ascent of former DePaul players Quentin Richardson and Bobby Simmons into the NBA.

In 2002, Kennedy went back to the business world and spent seven years as a financial advisor for UBS and as a sales trader and investor for Institutional Equities in Connecticut.

Kennedy returned to his family business and served as an athletic director for The Hoop Group, but has now decided to return to coaching, joining the NJIT coaching staff.

Kennedy's brother Rob is the highly respected President of The Hoop Group and is a fine television basketball analyst for several different broadcasting organizations, including ESPN Full Court and Comcast.



Jesse Agel, a coach at the Division I level since 1988 and head coach at Brown University from 2008 to 2012, joined the NJIT men's basketball coaching staff in July 2013.

Agel, who graduated from Stuyvesant High School in New York City and later from the University of Vermont in 1984, brings a thick resume of accomplishment with him to NJIT.

"This is a great situation for us because he is a veteran coach who has experienced a lot of success at the Division I level," said Engles,

the consensus 2012-13 Great West Conference Coach of the Year, who has led NJIT since 2008 and was a Division I assistant himself from 1991 until taking over the Highlanders. "He knows how to build programs, as a head coach and as an assistant, and he will be able to help us in every aspect."

Entering the coaching ranks in Vermont, Agel led Harwood Union High School, coincidentally nicknamed the Highlanders, to a state championship and 21-2 record one season. He joined the UVM staff in 1988 as an assistant coach and was promoted to associate head coach of the Catamounts in 1996.

During that time he played an integral part in Vermont's rise to become arguably the best mid-major Division I program in the East for a four-year period in the early 2000s.

Each year from 2001-02 to 2004-05, captured an America East Conference championship, winning the regular season in 2001-02, three straight America East tournaments from 2003 to 2005 and a regular season title in 2004-05 for a regular season/postseason double in 2004-05.

During that run, Vermont had the America East Conference Player of the Year for four consecutive seasons. The Catamounts qualified for three consecutive NCAA Division I Tournament appearances, going to the Big Dance in 2003, 2004 and 2005, highlighted by a first-round upset win in 2005 against Syracuse, 60-57 in overtime. Sports Illustrated named that win over Syracuse, two years removed from winning the 2003 National Championship, as the sixth-greatest college basketball upset of the 2000s.

During Agel's last six years at Vermont, the program had 37 awards for individual players on the America East Conference Academic Honor Roll.

The head coach of Vermont, Tom Brennan, who retired in 2005, relied heavily on his associate coach, Agel, for all aspects of the Vermont program, which was the

# Kim Waiters Assistant Coach

most successful in school history, setting new school records for wins each year in the magical run.

Two of the top basketball writers in the country praised Agel for his work outside of the spotlight. Wrote Bob Ryan of the Boston Globe in April 2005: "It was no secret that coach Brennan had his own M.O, what with his daily morning radio show and all, and that Agel was indeed Vermont's chief tactician." John Feinstein of the Washington Post echoed Ryan and added: "Brennan would be the first to tell you that his long-time assistant coach Agel does most of the planning and scouting and technical coaching."

Following Brennan's retirement from Vermont, Agel moved on to Brown, becoming an assistant coach at the Providence, RI, Ivy League University in 2006-07, assisting head coach Craig Robinson.

In Agel's two years as Brown's top assistant, the Bears set a school record for wins in a season, with 19, good enough for the fourth national postseason tournament bid in Brown men's basketball history that dates back to 1900. In that 19-win season in 2007-08, Brown did something that is practically unheard of in the lvy League, sweeping Princeton and Penn, the league's historically dominant programs, 4-0.

Promoted to head coach when Robinson was named head coach at Oregon State in 2008, Agel guided Brown to a win over Princeton in his first year as head coach and also led the Bears past Harvard and its star, the future NBA sensation Jeremy Lin. Brown also won games against opponents from the highly-regarded Atlantic 10 Conference in back-to-back years under Agel, who recruited three All-Ivy players in three years, as well as the 2011 Rookie of the Year and a CoSIDA Academic All-American.

# Andrew McGlynn Director of Basketball Operations



Kim Waiters is in his first full-time college coaching position, having joined Jim Engles' NJIT staff in the summer of 2015.

Waiters got involved with coaching when he was an undergraduate at Robert Morris in Pennsylvania.

"Kim is an outstanding person who has the potential to be one of the top young basketball coaches in the country," said Jim Engles, the John McLendon National Coach of the Year, who led the Highlanders to a school-record 21 wins in 2014-15. "Kim is a tremendous addition to our coaching

staff and a tireless recruiter, terrific relationship builder and someone who believes in the values that align with both the NJIT community and our men's basketball program."

At Robert Morris, Waiters worked as a student assistant and after graduating in 2011 with a bachelor's of Business Management, Waiters became the Director of Skills Camps at the Pocono Invitational, a prestigious overnight camp that began operation in 1963.

From the Pocono Invitational, Waiters headed to The Hoop Group, the largest basketball instruction organization in the world. Waiters directed 10 Premier Grassroots AAU team tournaments and 16 high school events featuring premier teams from Pennsylvania, New Jersey, New York and Maryland.

He resides in Carteret, NJ.



Andrew McGlynn joined the NJIT men's basketball staff in July 2015 after working as a Video Coordinator at La Salle University in 2014-15.

McGlynn entered college coaching as a graduate assistant for University of Detroit Mercy men's basketball program, managing video operations and assisting with opponent scouting. In 2013, Detroit Mercy clinched an NIT berth, McGlynn's first season on staff.

He was head student manager for the Towson men's basketball program for four seasons and graduated in 2012 with a bachelor's in Sport Management and received his MBA in Business Administration from Detroit Mercy in 2014.

Beginning in June 2011, when he was an intern, McGlynn worked for The Hoop Group, the largest basketball instruction organization in the world.

"We are extremely excited to have Andrew join our staff, said Jim Engles of his new DOB. "He brings a wealth of experience from working on the staffs of Detroit and La Salle. He is a true professional in every sense of the word and will definitely help us elevate our program as we make the jump to the Atlantic Sun Conference."

# 2015-16 Roster

NUMERICAE ROOTER									
N O .	NAME	YR.	HT.	WT.	POS.	HOMETOWN/HIGH SCHOOL (LAST SCHOOL)			
0	Ky Howard	Sr.	6-4	185	G	Philadelphia, PA / The Shipley School			
2	Tim Coleman	Jr.	6-5	210	G	Union, NJ / St. Anthony, Jersey City			
3	Chris Jenkins	So.	6-4	215	G/F	Hillside, NJ / Gill St. Bernard's (Hofstra)			
4	Seth Callahan	Fr.	5-11	165	G	Hanover Township, PA / G.A.R.(Wilkes-Barre, PA)			
5	Damon Lynn	Jr.	5-11	165	G	Hillside, NJ / Union Catholic			
10	Derek McKnight	Fr.	6-1	160	G	Teaneck, NJ / Gaston Day School (Gastonia, NC)			
11	Winfield Willis	Sr.	6-0	180	G	Baltimore, MD / St. Paul's School (Clarion)			
12	Abdul Lewis	So.	6-10	225	F	Irvington, NJ / Newark East Side			
13	James McMillon	So.	6-1	185	G	Newark, NJ / Science Park/Newark			
14	Reilly Walsh	Fr.	6-3	180	G	Staten Island, NY / St Peter's Boys			
15	Terrence Smith	Jr.	6-6	195	F	Fort Lauderdale, FL / Dillard			
23	Osa Izevbuwa	Jr.	6-3	230	G	Staten Island, NY / McKee/Staten Island Tech (Williston State)			
24	Emmanuel Tselentakis	Sr.	6-5	205	G	Thessaloniki, Greece / American College of Anatolia (Saint Louis)			
25	Rob Ukawuba	Jr.	6-3	210	G	East Brunswick, NJ / East Brunswick			
33	Vlad Shustov	So.	6-9	225	F	Tomsk, Siberia, Russia / Absegami (NJ) HS			
34	Mohamed Bendary	Fr.	6-9	235	F	Jersey City, NJ / St. Anthony's			

### NUMERICAL ROSTER

### ALPHABETICAL ROSTER

N O .	NAME	YR.	HT.	WT.	POS.	HOMETOWN/HIGH SCHOOL (LAST SCHOOL)
34	Mohamed Bendary	Fr.	6-9	235	F	Jersey City, NJ / St. Anthony's
4	Seth Callahan	Fr.	5-11	165	G	Hanover Township, PA / G.A.R.(Wilkes-Barre, PA)
2	Tim Coleman	Jr.	6-5	210	G	Union, NJ / St. Anthony, Jersey City
0	Ky Howard	Sr.	6-4	185	G	Philadelphia, PA / The Shipley School
23	Osa Izevbuwa	Jr.	6-3	230	G	Staten Island, NY / McKee/Staten Island Tech (Williston State)
3	Chris Jenkins	So.	6-4	215	G/F	Hillside, NJ / Gill St. Bernard's (Hofstra)
12	Abdul Lewis	So.	6-10	225	F	Irvington, NJ / Newark East Side
5	Damon Lynn	Jr.	5-11	165	G	Hillside, NJ / Union Catholic
10	Derek McKnight	Fr.	6-1	160	G	Teaneck, NJ / Gaston Day School (Gastonia, NC)
13	James McMillon	So.	6-1	185	G	Newark, NJ / Science Park/Newark
33	Vlad Shustov	So.	6-9	225	F	Tomsk, Siberia, Russia / Absegami (NJ) HS
15	Terrence Smith	Jr.	6-6	195	F	Fort Lauderdale, FL / Dillard
24	Emmanuel Tselentakis	s Sr.	6-5	205	G	Thessaloniki, Greece / American College of Anatolia (Saint Louis)
25	Rob Ukawuba	Jr.	6-3	210	G	East Brunswick, NJ / East Brunswick
14	Reilly Walsh	Fr.	6-3	180	G	Staten Island, NY / St Peter's Boys
11	Winfield Willis	Sr.	6-0	180	G	Baltimore, MD / St. Paul's School (Clarion)

# 2014-15 Statistics & Results

	R	ECORD:			ov	<b>ERA</b>	LL	н	ΟΜΕ		A	WAY	,		NEU <sup>.</sup>	TR/	۹L					
	Al	LL GAMES			2	21-12	)		15-2		6	5-10			0	-0		_				
		ONFERENC				0-0			0-0			0-0				-0						
	N	ON-CONFE	RENC	Έ	2	21-12	2		15-2		e	5-10			0	-0						
					Total		3-Poir	nt	F-Thro	w		Rebou	unds									
<u>##</u>	Player	gp-gs	min	avg	fg-fga	fg%	3fg-fga	3fg%	ft-fta	ft%	off	def	tot	avg	pf	dq	а	to	blk	stl	pts	avg
05	Damon Lynn	33-33	1203	36.5	182-499	.365	126-350	.360	88-114	.772	15	83	98	3.0	67	1	123	92	2	58	578	17.5
11	Winfield Willis	33-33	982	29.8	130-274	.474	59-135	.437	84-99	.848	33	71	104	3.2	93	1	79	56	5	36	403	12.2
02	Tim Coleman	33-32	831	25.2	131-249	.526	35-84	.417	84-130	.646	38	131	169	5.1	95	2	57	71	42	37	381	11.5
00	Ky Howard	23-17	730	31.7	80-159	.503	11-33	.333	80-108	.741	34	98	132	5.7	59	0	90	68	3	11	251	10.9
25	Rob Ukawuba	28-0	531	19.0	63-121	.521	17-40	.425	38-59	.644	26	70	96	3.4	63	1	26	22	6	18	181	6.5
10	Daquan Holiday	33-32	618	18.7	78-123	.634	0-0	.000	42-71	.592	48	103	151	4.6	94	3	28	32	49	25	198	6.0
23	Osa Izevbuwa	32-0	430	13.4	48-119	.403	25-62	.403	13-23	.565	11	33	44	1.4	35	0	19	27	1	12	134	4.2
22	Odera Nweke	33-2	562	17.0	41-88	.466	0-1	.000	30-52	.577	35	59	94	2.8	65	1	33	34	21	10	112	3.4
33	Vlad Shustov	28-0	256	9.1	31-66	.470	2-7	.286	6-12	.500	15	29	44	1.6	41	0	7	17	11	3	70	2.5
04	Montana Mayfield	I 5-0	48	9.6	3-9	.333	0-3	.000	3-4	.750	0	4	4	0.8	4	0	4	3	1	0	9	1.8
24	Emmanuel Tseler	ntakis 33-16	409	12.4	21-61	.344	4-27	.148	5-8	.625	22	47	69	2.1	29	0	26	17	8	22	51	1.5
	Team										41	64	105		1			11				
	Total	33	6600		808-1768	.457	279-742	.376	473-680	.696	318	792	1110	33.6	646	9	492	450	149	232	2368	71.8
	Opponents	33	6600		722-1801	.401	219-641	.342	566-765	.740	384	744	1128	34.2	625	-	364	436	100	225	2229	67.5

TEAM STATISTICS	NJIT	OPP	Date	Opponent		Score	Att.
SCORING	2368	2229	11/14/14	at St. John's (NY)	L	58-77	4703
Points per game	71.8	67.5	11/17/14	MAINE	W	90-86	775
Scoring margin	+4.2	-	11-19-14	at UAlbany	L	48-65	2583
FIELD GOALS-ATT	808-1768	722-1801	11/22/14	UMASS LOWELL	L	61-63	500
Field goal pct	.457	.401	11/24/14	at Marquette	L	57-62	11966
3 POINT FG-ATT	279-742	219-641	11/29/14	at Duquesne	W	84-81	1563
3-point FG pct	.376	.342	12/3/14	at UMass Lowell	L	67-71	387
3-pt FG made per game	8.5	6.6	12/06/14	at #17/16 Michigan	W	72-70	12226
FREE THROWS-ATT	473-680	566-765	12/09/14	ST. FRANCIS BROOKLYN	W	68-66	1372
Free throw pct	.696	.740	12/12/14	at Holy Cross	L	66-76	1674
F-Throws made per game	14.3	17.2	12/14/14	at LIU Brooklyn	L	49-65	1419
REBOUNDS	1110	1128	12/20/14	at Central Connecticut	W	84-76	1117
Rebounds per game	33.6	34.2	12/23/14	at #7 Villanova	L	67-92	6500
Rebounding margin	-0.5	-	12/28/14	at Lafayette	L	71-76	1732
ASSISTS	492	364	12/30/14	SAINT FRANCIS U	W	77-65	704
Assists per game	14.9	11.0	01/02/15	at UMBC	W	70-55	713
TURNOVERS	450	436	01/07/15	UMES	W	69-60	776
Turnovers per game	13.6	13.2	01/09/15	YALE	W	78-71	780
Turnover margin	-0.4	-	01/14/15	ST. JOSEPH'S BKLYN	W	79-60	411
Assist/turnover ratio	1.1	0.8	01/17/15	at Dartmouth	L	53-62	775
STEALS	232	225	1/19/15	at Maine	W	65-55	2417
Steals per game	7.0	6.8	1/25/15	at South Alabama	W	72-55	1909
BLOCKS	149	100	02/02/15	HAMPTON	W	86-67	511
Blocks per game	4.5	3.0	02/03/15	DELAWARE STATE	W	69-51	937
ATTENDANCE	14804	57567	02/07/15	FISHER (MA)	W	96-70	600
Home games-Avg/Game	17-871	16-3598	02/13/15	UALBANY	L	59-65	1500
Neutral site-Avg/Game	-	0-0	2/16/15	MAINE-FORT-KENT	W	89-55	516
			02/28/15	SARAH LAWRENCE	W	90-55	505
	t 2nd Totals		03/04/15	HOWARD	W	71-62	705
NJIT 107			# 03/16/15	NEW HAMPSHIRE	W	84-77	1303
Opponents 103	3 1196 2229		# 03/23/15	CLEVELAND STATE	W	80-77	1404
			# 03/28/15	CANISIUS	W	78-73	1505
			# 03/31/15	at Northern Arizona	L	61-68	5883

# = 2015 CollegeInsider.com Postseason Tournament

# NJIT Stuns #17/#16 Michigan, 72-70

ANN ARBOR, MI (December 6, 2014)—For more than a century, the University of Michigan band has played the iconic fight song "The Victors" in honor of their beloved Wolverines.

And the song was heard many times during Saturday's men's basketball game in Michigan's Crisler Center. What no one knew until the final seconds is that on this day "the victors" would wear the visiting red of New Jersey Institute of Technology, which scored a 72-70 upset that resonated outside of the arena and outside of Ann Arbor, shocking the world of college basketball.

Playing in front of 12,226 fans in Michigan's Crisler Center, with the rich tradition of Wolverines basketball that goes back decades and has grown to include appearances in the NCAA Tournament Elite Eight in each of the last two seasons, NJIT (3-5) came out on top, with sophomore Damon Lynn topping the Highlander scorers with 20 points and juniors Ky Howard and Winfield Willis adding 17 apiece.

Senior Daquan Holiday did not put up gaudy numbers (4 points, 6 rebounds, 3 blocked shots), but he made three of the biggest plays in NJIT Athletics history in the closing seconds.

First, Holiday grabbed an offensive rebound of an NJIT miss on a try that came with the shot clock expiring, and he was fouled.

With 4.3 seconds remaining, Holiday sank both ends of a one-and-one free throw opportunity to give the Highlanders a 72-69 lead.

Next, Michigan's Kameron Chatman was quickly fouled in the backcourt by NJIT in order to preclude what could have been a game-tying 3-point try if the Wolverines got close enough to attempt a three.

With 2.6 seconds on the clock, Chatman made the first free throw and then intentionally missed the second, hoping his team, now down by two points, could score off of the rebound to tie the score that way.



But Holiday spoiled the strategy by securing his team-leading sixth rebound, securing the stunning upset victory in the process.

Although the Highlander win was a surprise, it was a deserved result against a heavilyfavored elite team on that team's home court.

Michigan came in ranked 17th in the latest Associated Press national Top 25 and 16th in the national coaches poll sponsored by USA TODAY. The Wolverines were 6-1 and their only loss was 60-55 on November 25 vs. #12/#11 Villanova. Since that loss, Michigan had won two, most recently a 68-65 victory over another marquee program, Syracuse, on December 2.

Michigan lost to NJIT despite a spectacular individual effort by junior guard Caris LeVert, who scored a game-high and personal careerbest 32 points. LeVert, a pure shooter at 6-foot-7, likely has an NBA playing future and he scored 25 of Michigan's 38 second-half points. For the game, he made 11-of-18 shots from the field, including 6-for-8 on 3-pointers and 4-for-4 at the foul line.

Sophomore point guard Derrick Walton, Jr., who started 36 games last season for a Wolverine team that finished 28-9 and advanced to the 2014 NCAA Tournament Elite Eight, added 16 points for Michigan, but no one else on the Wolverines scored more than 7 points against the determined Highlanders.

NJIT's effort was much more of a team affair, as the Highlanders connected on 27 of their 46 shots from the field, a clip of 58.7 percent. That accuracy was just a tick below the 58,8 percent they shot in beating Maine earlier this season. And the field goal percentage against Maine was the best for an NJIT team against a Division I opponent since the Highlanders shot 61.8 percent against Houston Baptist, their best ever against a DI foe back in 2011 on January 15.

# NJIT vs. Michigan Box

### Official Basketball Box Score -- Game Totals -- Final Statistics NJIT vs #17/16 Michigan 12/06/14 12:06 PM at Crisler Center, Ann Arbor, MI

### NJIT 72 • 3-5

			Total	3-Ptr		Ret	oun	ids _							
##	Player		FG-FGA	FG-FGA	FT-FTA	Off	Def	Tot	PF	TP	Α	то	Blk	Stl	Min
02	Tim Coleman	f	3-4	1-1	0-0	0	3	3	2	7	0	2	2	1	26
10	Daquan Holiday	f	1-3	0-0	2-3	1	5	6	2	4	2	2	3	1	25
00	Ky Howard	g	7-9	1-2	2-2	1	4	5	2	17	6	4	0	0	36
05	Damon Lynn	g	7-16	6-10	0-0	1	2	3	2	20	4	3	1	0	38
11	Winfield Willis	g	6-7	3-3	2-2	0	0	0	3	17	1	1	0	1	31
22	Odera Nweke		0-2	0-0	0-0	1	1	2	2	0	1	0	1	0	16
23	Osa Izevbuwa		2-4	0-1	1-2	0	1	1	1	5	1	1	0	0	12
24	Emmanuel Tselentakis		0-0	0-0	0-0	0	0	0	0	0	0	0	0	0	2
25	Rob Ukawuba		1-1	0-0	0-0	0	4	4	1	2	1	0	0	1	14
	Team					0	2	2							
	Totals		27-46	11-17	7-9	4	22	26	15	72	16	13	7	4	200
FG % 1st Half:11-1861.1%2nd half:16-2857.1%Game:27-4658.7%Deadbal3FG % 1st Half:5-862.5%2nd half:6-966.7%Game:11-1764.7%ReboundFT % 1st Half:0-00.0%2nd half:7-977.8%Game:7-977.8%0								ebounds							

### #17/16 Michigan 70 • 6-2

			Total	3-Ptr		Reb	oun	ds							
##	Player		FG-FGA	FG-FGA	FT-FTA	Off	Def	Tot	PF	TP	Α	то	Blk	Stl	Min
03	Chatman, Kameron	f	0-6	0-0	1-2	1	1	2	0	1	1	0	0	0	18
34	Donnal, Mark	f	2-2	1-1	2-2	1	1	2	2	7	0	0	0	0	15
10	Walton Jr., Derrick	g	5-9	2-5	4-4	2	1	3	2	16	3	4	0	1	38
21	Irvin, Zak	g	2-11	1-8	0-0	0	2	2	0	5	1	0	1	1	39
23	LeVert, Caris	g	11-18	6-8	4-4	1	5	6	2	32	1	3	0	4	38
02	Albrecht, Spike		3-7	1-2	0-0	0	1	1	5	7	2	0	0	0	27
24	Dawkins, Aubrey		0-0	0-0	0-0	0	1	1	0	0	0	0	0	0	0+
32	Doyle, Ricky		0-1	0-0	2-2	2	2	4	1	2	0	0	1	0	25
	Team					3	2	5				1			
	Totals		23-54	11-24	13-14	10	16	26	12	70	8	8	2	6	200
3FC	FG % 1st Half:12-3040.0%2nd half:11-2445.8%Game:23-5442.6%Deadball3FG % 1st Half:4-1040.0%2nd half:7-1450.0%Game:11-2445.8%ReboundsFT % 1st Half:4-4100.02nd half:9-1090.0%Game:13-1492.9%0,1														

Officials: Lamont Simpson, Frank Spencer, Tyler Ford Technical fouls: NJIT-None. #17/16 Michigan-None. Attendance: 12226 Game duration 1:54

Score by periods	1st	2nd	Total
TICN	27	45	72
#17/16 Michigan	32	38	70

Last FG - NJIT 2nd-01:59, MICH 2nd-01:41. Largest lead - NJIT by 7 2nd-09:08, MICH by 8 1st-15:42. NJIT led for 10:25. MICH led for 25:52. Game was tied for 03:08.

	In	Off	2nd	Fast	
Points	Paint	T/O	Chance	Break	Bench
NJIT	26	7	6	9	7
MICH	14	19	12	10	9

Score tied - 6 times. Lead changed - 9 times.

# NJIT Stuns #17/#16 Michigan, 72-70

Included in Saturday's hot shooting against Michigan, the first Top 25 opponent ever for NJIT since the Highlanders began Division I competition in 2006-07, was 11-for-17 accuracy from 3-point distance.

Lynn shot 6-for-10 from distance, including some huge buckets in the victorious closing stretch, and Willis was 3-for-3 on triples and 6-for-7 on all of his field goal attempts. Howard made one of two threes he attempted and was 7-for-9 from the field overall, while adding a game-best 6 assists and 5 rebounds.

Willis and Howard each shot 2-for-2 at the foul line and NJIT was 7-for-9, including one intentional late miss by Holiday with less than two seconds remaining. Michigan was 13-for-14 at the line with its only miss coming when Chatman misfired hoping it would lead to a tying put-back.

The total team rebounds were even at 26 each way, with NJIT's Holiday and Michigan's LeVert leading with 6 rebounds apiece.

### How it developed: the first half

Despite a spirited effort and 61.1 percent shooting (11-18) in the first half, NJIT trailed at the break, 32-27.

Much of the halftime deficit could be traced to what has been a recurring problem for the 2014-15 Highlanders—too many turnovers. In the opening 20 minutes, NJIT had 11 turnovers to four for the Wolverines and the points-off-turnovers favored Michigan, 16-2, a huge factor considering the overall score differential was just five points.

Unfortunately for the Highlanders, the first-half points-off-turnovers deficit was nothing new. They had committed at least 17 turnovers in each of their preceding five games and points-off-turnovers were telling in several losses, the worst being a 25-11 deficit in points-off-turnovers at home against UMass Lowell in a game decided by two points (63-61 for Lowell on November 22)

### How it developed: the second half

Things were different in the second half against Michigan. While continuing their sizzling shooting over the final 20 minutes (16-28 FG, 57.1 pct; 6-9 on 3s, 66.7 pct), the Highlanders all but eliminated their miscues, committing just two turnovers, which Michigan converted into three second-half points.

Faced with the challenge of trying to close out a road win against a nationally-ranked team, the Highlanders outscored the home team in the second half, 45-38.

NJIT erased the five-point halftime deficit quickly, forging a tie at 34-34 on a Willis 3-pointer with 18:04 left. Michigan responded with an 8-2 spurt and led 42-36 after a LeVert layup with 16:39 left.

The Wolverines still led 44-38 when 2014 NCAA Tournament hero Spike Albrecht made a jump shot at the 15:31 mark. Although NJIT was hanging in, it appeared as if Michigan



was heating up, with 12 points in the opening 4:29 of the second half.

But then the Highlander defense, solid and intense all day, put on the clamps, holding Michigan without another point until a pair of Walton free throws with 8:09 left for a total dry spell of 7:24. And it wouldn't be until a LeVert 3-pointer with 7:41 remaining that Michigan made its first field goal after the long ago bucket by Albrecht.

By the time LeVert hit the three, NJIT, which never stopped scoring in the second half, had gone ahead by seven points.

Even so, Michigan gave a glimpse of its potential firepower, firing in three 3-pointers, two by LeVert, sandwiched around one by Walton in a span 89 seconds. The flurry completely erased NJIT's lead, with the Wolverines going up 55-53 on LeVert's triple with 6:12 on the clock.

Despite absorbing the proverbial haymaker, NJIT stayed on its feet. Lynn answered the Michigan flurry

with a three that put the Highlanders back up 56-55 with 5:38 left and there would be four ties in the ensuing 1:34 before NJIT seized the upper hand.

Trailing by a point, Willis hit two free throws to first tie and then put the Highlanders on top 63-62 with 4:04 left.

After a Michigan miss, NJIT's Howard hit a jumper for a 65-62 lead. By this time, Michigan had chosen to ride LeVert, hoping his hot hand would carry the favorites to victory.

He scored to trim the Highlander lead to a point, but Lynn drilled a three on the other end for a 4-point Highlander lead with 2:39 left.

LeVert answered with two free throws, but NJIT's Howard scored, as the teams traded baskets with the game clock getting closer and closer to zero.



LeVert hit a 3-pointer to pull his team to within a point, 70-69, at the 1:41 mark.

NJIT followed with a rare empty trip, but then Willis stole the ball from the Michigan star LeVert, setting up the final winning seconds for NJIT.

# Defense and rebounding kept NJIT in it early

The Highlanders who turned the ball over four times in the opening 2:18 without ever getting a shot, compensated with a defense that held Michigan to only two points in the same span. The Highlanders also grabbed all three rebounds on their defensive end.

"We were a little nervous on offense early, but we competed on defense and controlled the boards and eventually we got into a flow on offense and that part came around," said NJIT coach Jim Engles.

Said the coach: "We played really well today. I'm really proud of the way my guys competed and the way they played overall."

Although they had never before faced a ranked opponent, the Highlanders had a lot of recent experience to draw upon for what proved to be the winning stretch run.

The preceding four NJIT games were decided by margins of two, five, three, and four points, so the Highlanders were comfortable in a close game late, even though two of the four had ended in defeat. One of the losses came against another elite-conference team, Marquette of the BIG EAST, 62-57, on November 24 on the road, on national TV, and in a big arena in front of 11.966 fans, so that part wasn't a new thing for NJIT. One of the wins came exactly a week before the Michigan game, an 84-81 win in Pittsburgh over Duquesne, NJIT's first-ever men's basketball win against a team from the powerful Atlantic 10 Conference.

With those experiences fresh in their minds, the Highlanders were ready to challenge Big 10 Conference and national power Michigan in front of more than 12,000 fans in Ann Arbor and many more watching on the Big 10 Network.

"We were making shots, competing on the boards, playing defense and once we started to limit our turnovers, we stayed close and gave ourselves a chance going into the final minutes," Engles said. "When it comes down to the final minutes it's about making plays and today we made the plays we needed.

# Records

# Individual Single Game Records Team Records

\*\*\*\*--school pre-NCAA era record (before 74-75) \*\*\* -- school Division III era record (74-75 to 96-97) \*\* -- school Division II era record (97-98 to 2005-06)

\*-- school Division I era record (2006-07 to present)

### Points (40+)

45	Clayton Barker vs. Post (CT)**	2/25/06			
44	Mike Grubbs ***	1976-77			
	Clarence Pierce vs. Stevens ***	1/15/94			
43	Clarence Pierce vs. Manhattanville	2/1/94			
42	Chris Milles vs. USMMA-King's Point	2/8/88			
41	Akida Ellerbee vs. Centenary (NJ)	1/18/96			
40	Joe Caiola vs. Concordia (NY)	2/29/80			
DI era-Damon Lynn, 34 vs. North Carolina A&T 1/18/14					

#### REBOUNDS

23	Andrew South vs. New York Maritime***	3/7/94
	Vic Foster vs. William Paterson***	1/18/88
DI era-	Daquan Holiday, 17 vs. Chicago State	1/12/13

### ASSISTS

17 Joe Marcotte vs. Southern Vermont***	2/26/94
Clarence Pierce vs. Centenary (NJ)***	1/18/95
Joe Marcotte vs. Yeshiva***	1/25/94
DI era-Ky Howard, 11 vs. #7 Villanova	12/23/14

### BLOCKS

16	Tory Black vs. Polytechnic***	2/5/97
14	Andrew South vs. Stevens***	2/14/94
DI era-Se	an McCarthy, 9 vs. Fairleigh Dickinson	2/1/11

### **THREE-POINTERS**

9	Damon Lynn at North Carolina A&T *	1/18/14
8	Clarence Pierce vs. Mount St. Vincent ***	2/23/95
	Clarence Pierce vs. Manhattanville ***	2/1/94

Points, Season	2,761	1994-95
Points, Game	139 vs. Purchase (30)	1/26/87
Points Allowed, Game	129 by Mercy (79)	2/23/77
Least PPG Allowed	52.3 (led NAIA)	1964-65
Most PPG	96.4	1986-87
Scoring Margin, Season	26.1	1988-89
Field Goals, Season	1,047	1988-89
FG Attemps, Season	2,236	1991-92
FG Percentage, Season	. 553	1988-89
Field Goals, Game	60 vs. Purchase	1/26/87
FG Attemps, Game	106 vs. Purchase	1/26/87
Three-Pointers, Season	281	1991-92
3FG Attemps, Season	772	1991-92
3FG Percentage, Season	.659	1986-87
Three-Pointers, Game	22 vs. Stevens	1/17/90
3FG Attemps, Game	44 vs. Pratt	11/26/91
Rebounds, Season	1,363	1994-95
Rebounds, Game	71 vs. Bard	2/19/94
Wins, Season	28 (28-2)	1994-95
Winning Percentage	.933 (28-2)	1994-95



# All-Time Career Records

Points (m	nin. 1,000 pts)	
2028	Clarence Pierce	1992-96
1909	Demond Cowins	2000-04
1875	Chris Miles	1985-89
1755	Lance Andrews	1989-93
1724	Chris Flores	2009-13
1638	Tom Callagher	1981-85
1617	Clayton Barker	2002-07
1577	Isaiah Wilkerson	2008-12
1390	Warren Rodgers	1983-87
1359	Jheryl Wilson	2007-11
1345	Andrew South	1992-95
1250	Reggie James	1985-89
1231	Ken Chance	1982-86
1224	Bob Zanzalari	1978-82
1202	Marc Milbourne Swan	2003-07
1192	Sal Gagliardo	1981-85
1179	Kraig Peters	2004-08
1177	Phil Renaud	2000-04
1143	Larry Tosato	1952-56
1139	Kevin Jackson	1988-92
1118	Rich Olson	1964-68
1108	Arnold Giovannoli	1949-53
1104	Lou Mezzina	1988-92
1082	Ahmad Rasool	2000-03
1078	Damon Lynn	2014-pres.
1004	Charles Brown	1985-88

^Rasool also scored 282 as a freshman at Wheeling Jesuit University for a collegiate total of 1,364.

--Mars Mellish M'03 scored 546 points at Manhattan College (1997-2000) and 564 at NJIT (2001-02) for a collegiate total of 1,110.

--Arjun Ohri (Class of '12) scored 948 points at NYU-Poly (2007-09) and 291 at NJIT (2010-12) for a collegiate total of 1,239.

--Ryan Woods (Class of '13) scored 709 points at Pace (2008-10) and 682 at NJIT (2011-13) for a collegiate total of 1,391.

--Winfield Willis (Class of 2016) scored 446 points as a freshman at Clarion (2011-12) and 636 at NJIT (2013-15) for a collegiate total of 1,082 points entering his senior season with NJIT.

### Scoring Average (min. 45 games)

24.5	Larry Tosato	1952-56
22.6	Arnold Giovannoli	1949-53
19.9	Clarence Pierce	1992-96
17.4	Damon Lynn	2014-pres.
17.2	Tom Gallagher	1981-85
17.0	Demond Cowins	2000-04

#### Rebounds 1964-68 1191 Rich Olsen 10?? Sal Gagliardo 1981-85 1026 Andrew South 1992-95 959 Demond Cowins 2000-04 787 Clarence Pierce 1992-96 733 Latif McMorrin 1997-00 656 **Bill Triplett** 1987-91 640 Lou Mezzina 1988-92 635 Bob Zanzalari 1978-82 Isaiah Wilkerson 616 2008-12 Assists 611 Lance Andrews 1989-93 485 Joe Marcotte 1993-95 388 Clayton Barker 2002-07 Ahmad Rasool 379 2000-03 Russell Murdock 361 1989-92 332 Clarence Pierce 1992-96 Chris Flores 330 2009-13 Blocks (min. 100) Tory Black 1995-98 358 344 Andrew South 1992-95 152 Demond Cowins 2000-04 145 Dan Stonkus 2006-10 132 Daguan Holiday 2011-15 112 Ryan Regis 2008-12 **Steals** 273 Clarence Pierce 1992-96 216 Clayton Barker 2002-07 212 Chris Flores 2009-12 198 Ahmad Rasool 2000-03 **DeShawn Charles** 158 1998-00 153 Joe Marcotte 1993-95 128 Jheryl Wilson 2007-11 Akida Ellerbee 126 1992-96 125\* Lance Andrews 1989-93 **Demond Cowins** 122 2000-04 **Games Played** 2009-12 122 Chris Flores 118 Ryan Regis 2008-12 115 Jheryl Wilson 2007-11 114 Lou Mezzina 1988-92 **Bill Triplett** 1987-91 113 Isaiah Wilkerson 2008-12 **Kraig Peters** 2004-08 Lance Andrews 1989-93 112 PJ Miller 2009-12 Demond Cowins 2000-04 Phil Renaud 200-04

111

110

Jeff Roberto

Vinnie Williams

1990-94

1987-91

Field Goa	als	
708	Clarence Pierce	1992-96
691	Demond Cowins	2000-04
621	Chris Miles	1985-89
586	Chris Flores	2009-12
573	Isaiah Wilkerson	2008-12
522	Clayton Barker	2002-07
520	Andrew South	1992-95
488	Reggie James	1985-89
479	Jheryl Wilson	2007-11
435	Akida Ellerbee	1994-96
Field-Goa	al Attempts	
1572	Clarence Pierce	1992-96
1462	Chris Flores	2009-12
1344	Isaiah Wilkerson	2008-12
1342	Clayton Baker	2002-07
1259	Demond Cowins	2000-04
1223	Jheryl Wilson	2007-11
1116	Chris Miles	1985-89
1053	Kraig Peters	2004-08
968	Andrew South	1992-95
923	Ahmad Rasool	2000-03
Field-Goa	al Percentage (min. 200 made)	1
65.4	Bill Triplett (253-387)	1987-91
63.9	Marc Milbourne Swan (433-678)	2003-07
59.5	Akida Ellerbee (435-731)	1994-96
58.5	Reggie James (488-834)	1985-89
58.1*	Sal Gagliardo (386-664)	1981-85
Three-Po	int Field Goals	
259	Clarence Pierce	1992-96
237	Chris Flores	2009-12
233	Damon Lynn	2014-pres.
229	Lance Andrews	1989-93
210	Clayton Barker	2002-07
151	Kraig Peters	2004-08
146	Isaiah Wilkerson	2008-12
138	Ryan Woods	2011-13
137	Randle DeFalco	2001-05
132	Jheryl Wilson	2007-11
Three-Poi	int Attempts	
687	Clarence Pierce	1992-96
664	Chris Flores	2009-13
632	Damon Lynn	2014-pres.
604	Clayton Barker	2002-07
501	Lance Andrews	1989-93
467	Kraig Peters	2004-08
439	Isaiah Wilkerson	2008-12
409	Jheryl Wilson	2007-11
399	Randle DeFalco	2001-05
398	Owain States	1998-99, 00-01

Three-Poi	nt Percentage (min. 50 made)	
66.0	Reggie James (68-103)	1985-89
62.4*	Chris Miles (128-205)	1985-89
44.9	Lance Andrews (229-501)	1989-93
41.9	Winfield Willis (91-217)	2013-pres.
41.7	Ryan Woods (138-331)	2011-13
41.5	DeShawn Charles (102-246)	1988-00
40.1	Russell Murdock (91-224)	1989-92
40.0	Arjun Ohri (70-175)	2010-12
36.7	Damon Lynn (233-632)	2014-pres.
35.7	Chris Flores (237-664)	2009-13
_		
Free-Thro		
478	Demond Cowins	2000-04
416	Clarence Pierce	1992-96
371	Tom Gallagher	1981-85
357	Clayton Barker	2002-07
343	Isaiah Wilkerson	2008-12
332	Marc Milbourne Swan	2003-07
315	Chris Flores	2009-13
279	Latif McMorrin	1998-00
269	Jheryl Wilson	2007-11
267	Ahmad Rasool	2000-03
265	Andrew South	1992-95
263*	Lance Andrews	1989-93
Free-Thro	w Attempts	
740	Demond Cowins	2000-04
528	Clarence Pierce	1992-96
487	Marc Milbourne Swan	2003-07
454	Clayton Barker	2002-07
452	Isaiah Wilkerson	2008-12
442	Chris Flores	2009-13
428	Jheryl Wilson	2007-11
422	Tom Gallagher	1981-85
407	Latif McMorrin	1997-00
371	PJ Miller	2009-12
_		
	w Percentage (min. 75 made)	4004 65
87.9	Tom Gallagher (371-422)	1981-85
84.1	Winfield Willis (127-151)	2013-pres.
84.0	Mars Mellish (100-119)	2001-02
82.3	Darrow Murdock (144-175)	1987-90
81.2	Ryan Woods (108-133)	2011-13
79.0*	Chris Miles (181-229)	1985-89
78.8	Clarence Pierce (416-528)	1992-96
78.6	Clayton Barker (357-454)	2002-07
77.5	Damon Lynn (179-231)	2014-pres.

 $^{\ast}\mbox{Complete}$  information unavailable. Total is likely higher, or average different, than indicated.

# Division I Career Records

# (competition began in 2006-07)

Points		
1724	Chris Flores	2009-12
1577	Isaiah Wilkerson	2008-12
1359	Jheryl Wilson	2007-11
1078	Damon Lynn	2013-pres.
819	PJ Miller	2009-12
707	Ky Howard	2012-pres.
682	Ryan Woods	2011-12
659	Kraig Peters	2006-08
636	Winfield Willis	2013-pres.
603	Nesho Milosevic	2006-08
		2000 00
Scoring Av		
	ames and 10 ppg)	
17.4	Damon Lynn (1078/62)	2013-pres.
14.1	Chris Flores (1724/122)	2009-13
13.7	Isaiah Wilkerson (1577/113)	2008-12
12.0	Ryan Woods (682/57)	2011-12
11.8	Jheryl Wilson (1359/115)	2007-11
11.4	Kraig Peters (659/58)	2006-08
10.4	Nesho Milosevic (603/58)	2006-08
10.3	Winfield Willis (636/62)	2013-pres.
Rebounds		
(min. 300)		
616	Isaiah Wilkerson	2008-12
492	Jheryl Wilson	2007-11
482	Dan Stonkus	2006-10
472	Chris Flores	2009-12
436	Nesho Milosevic	2006-08
419	Daquan Holiday	2012-15
377	Ky Howard	2012-pres.
319	Ryan Regis	2008-10
Rebound /		
7.5	<b>D games and 4 rpg)</b> Nesho Milosevic (436/58)	2006-08
5.5		2008-08
5.5 5.0	Isaiah Wilkerson (616/113)	2008-12 2013-pres.
	Tim Coleman (287/57)	•
4.8	Ky Howard (377/79)	2012-pres.
4.5	Dan Stonkus (482/107)	2006-10
4.3	Jheryl Wilson (492/115)	2007-11
4.0	Daquan Holiday (419/104)	2012-15
Assists		
330	Chris Flores	2009-12
323	PJ Miller	2009-12
262	Ky Howard	2012-pres.
250	Jheryl Wilson	2007-11
199	Isaiah Wilkerson	2008-12

Blocks		
145	Dan Stonkus	2006-10
145	Daquan Holiday	2000-10
132	Ryan Regis	2011-13
<b>72</b>	Tim Coleman	2008-12 2013-pres.
<b>6</b> 4	Sean McCarthy	201 <b>3-pres.</b> 2009-12
04	Sean McCarthy	2009-12
Steals		
212	Chris Flores	2009-13
135	Isaiah Wilkerson	2003-13
127	PJ Miller	2000-12
128	Jheryl Wilson	2003-12
93	Damon Lynn	2013-pres.
55	Damon Lynn	2013 pies.
Games (m	nin. 100)	
122	Chris Flores	2009-12
118	Ryan Regis	2008-12
115	Jheryl Wilson	2007-11
113	Isaiah Wilkerson	2008-12
112	PJ Miller	2009-12
107	Dan Stonkus	2006-10
Field Goa		
586	Chris Flores	2009-12
544	Isaiah Wilkerson	2008-12
479	Jheryl Wilson	2007-11
333	Damon Lynn	2013-pres.
296	PJ Miller	2009-12
Field Con	L Addamanda	
1462	l Attempts Chris Flores	2009-12
1344	Isaiah Wilkerson	2009-12
1223	Jheryl Wilson	2008-12
904	Damon Lynn	2007-11 2013-pres.
<b>504</b> 695	PI Miller	201 <b>3-pres.</b> 2009-12
000	13 Willer	2005 12
Field-Goa	l Percentage	
	made and .400)	
.592	Terrence Smith (181/306)	2012-pres.
.485	Tim Coleman (192/396)	2013-pres.
.473	Dan Stonkus (134/283)	2006-10
.452	Nesho Milosevic (232/513)	2006-08
.450	Winfield Willis (209/464)	2013-pres.
.426	PJ Miller (296/695)	2009-12
.410	Ryan Woods (218/532)	2011-12
.405	Isaiah Wilkerson (544/1344)	2008-12
.401	Chris Flores (586/1462)	2009-13
Three Dei	nt Field Goals (min. 100)	
237	Chris Flores	2009-12
237 233	Damon Lynn	2009-12 2013-pres.
146	Isaiah Wilkerson	201 <b>3-pres.</b> 2008-12
138	Ryan Woods	2008-12
132	Jheryl Wilson	2011-12
1.52		2007 11

Three-Poi	int Attempts		
664	Chris Flores	2009-12	
632	Damon Lynn	2013-pres.	
439	Isaiah Wilkerson	2008-12	
409	Jheryl Wilson	2007-11	
331	Ryan Woods	2011-13	
Three-Poi	int Percentage (min. 60 made/.33	0 pct)	
.419	Winfield Willis (91/217)	2013-pres.	
.417	Ryan Woods (138/331)	2011-13	
.400	Arjun Ohri (70/175)	2010-12	
.369	Damon Lynn (233/632)	2013-pres.	
.357	Chris Flores (237/664)	2009-12	
.338	Kraig Peters (106/314)	2006-08	
.333	Isaiah Wilkerson (146/439)	2008-12	
.332	Sammy Schickel (66/199)	2009-12	
Free-Thro	ows Made		
343	Isaiah Wilkerson	2008-12	
315	Chris Flores	2009-12	
269	Jheryl Wilson	2007-11	
223	PJ Miller	2009-12	
208	Ky Howard	2012-pres.	
179	Damon Lynn	2013-pres.	
141	Tim Coleman	2013-pres.	
135	Nesho Milosevic	2006-08	
127	Winfield Willis	2013-pres.	
123	Kraig Peters	2006-08	
Free-Thro	ow Attempts		
452	Isaiah Wilkerson	2008-12	
442	Chris Flores	2009-12	
428	Jheryl Wilson	2007-11	
371	PJ Miller	2009-12	
315	Ky Howard	2012-pres.	
314	Kraig Peters	2006-08	
Free-Throw Percentage (min. 50 made)			
.841	Winfield Willis (127/151)	2013-pres.	
.812	Ryan Woods (108/133)	2011-12	
.759	Isaiah Wilkerson (343/452)	2008-12	
.775	Damon Lynn (179/231)	2013-pres.	
.753	Clayton Barker (55/73)	2006-07	
.722	Terrence Smith (52/72)	2012-pres.	
.713	Chris Flores (315/442)	2009-12	

# **Division I Firsts**

First Win—Game 1 vs. Manhattan, 56-55 (11/11/06 at Manhattan)
First Basket—Marc Milbourne Swan, layup (18:31 first half)
First Rebound—Swan (18:43 first half, defensive)
First Assist—Clayton Barker (17:19 first half, assisted Dan Stonkus)
First Steal— Courcy Magnus (15:49 first half)
First Blocked Shot—Dan Stonkus (5:06 first half, blocked Arturo Dubois)
First Three-Point Basket—Andrew Engel (13:36 first half)
First Lead—8-7 on Engel's three-pointer with 13:36 left in first half, three times in second half)
Biggest Deficit of Opening Game—14 (trailed, 39-25, with 16:08 remaining)
Game-Winning Basket—Clayton Barker layup for 56-55 lead with 31 seconds remaining

**First Player to Reach Double-Figure Scoring**—Nesho Milosevic (layup with 11:12 remaining)

**First Player to Reach Double-Figure Rebounding**—Nesho Milosevic (4:50 remaining)

# Single Season Records

\*--school Division I era record (2006-07 to present) \*\*--school Division II era record (97-98 to 2005-06) \*\*\*--school Division III era record (74-75 to 96-97) \*\*\*\*--school pre-NCAA era record (before 74-75)

### Total Points (top 10)

12.3

11.3

11.0

10.9

Andrew South

Latif McMorrin

Latif McMorrin

DI era-Nesho Milosevic, 8.1 ppg

Demond Cowins \*\*

iotai i c		
624	Clarence Pierce ***	1994-95
598	Demond Cowins **	2003-04
	Clarence Pierce	1995-96
578	Damon Lynn *	2014-15
575	Chris Miles	1988-89
570	Clayton Barker	2005-06
564	Mars Mellish	2000-01
557	Reggie James	1988-89
550	Demond Cowins	2002-03
542	Lance Andrews	1990-91
535	Akida Ellerbee	1995-96
555	Akida Liferbee	1555 50
Points F	Per Game (20 ppg or above)	
24.3	Clarence Pierce ***	1993-94
22.3	Gary Miller	1973-74
22.1	Clarence Pierce	1995-96
21.9	Clayton Barker **	2005-06
21.4	Demond Cowins	2003-04
20.9	Mars Mellish	2000-01
20.8	Clarence Pierce	1994-95
20.5	Arnold Giovannoli	1952-53
20.0	Jerome Anderson	1980-81
	Jamon Lynn, 17.5 ppg	2014-15
Diela-D	amon Lynn, 17.5 ppg	2014-15
Total Re	bounds (at least 300)	
402	Joe Galvao ****	1968-69
394	Rich Olsen	1967-68
372	Andrew South ***	1993-94
370	Bob Zanzalari	1979-80
338	Latif McMorrin	1998-99
335	Andrew South	1994-95
319	Andrew South	1992-93
306	Demond Cowins **	2003-04
	lesho Milosevic, 234	2007-08
Dicial		2007 00
Reboun	ds Per Game (top 10)	
22.3	Joe Galvao ****	1968-69
20.8	Rich Olsen	1967-68
14.2	Bob Zanzalari***	1979-80
13.8	Andrew South	1993-94
12.6	Bob Zanzalari	1980-81
12.4	Andrew South	1994-95
42.2		1002.02

### Total Assists (top 10)

77

70

1992-93

1998-99

1999-00

2003-04

2007-08

Kevin Jackson

Chris Flores

292	Joe Marcotte ***	1994-95
217	Lance Andrews	1992-93
202	Mark Tompeck	1976-77
193	Joe Marcotte	1993-94
178	Lance Andrews	1991-92
169	Brian Joyce	1996-97
159	Clarence Pierce	1995-96
151	Russell Murdock	1989-90
147	DeShawn Charles	1999-00
133	Ahmad Rasool **	2000-01
	non Lynn, 123	2000-01
Di ela-Dull	ion Lynn, 125	2014 13
Total Bloc	ks (top 10)	
198	Tory Black ***	1996-97
128	Andrew South	1993-94
111	Andrew South	1992-93
105	Andrew South	1994-95
97	Tory Black **	1997-98
63	Tory Black	1995-96
56	Demond Cowins	2003-04
49	Dan Stonkus *	2007-08
	Daquan Holiday *	2014-15
44	Daquan Holiday	2012-13
	ls (top 10)	
94	Brian Joyce ***	1996-97
	Clarence Pierce	1995-96
93	DeShawn Charles **	1999-00
79	Mars Mellish	2001-02
	Joe Marcotte	1994-95
76	Clarence Pierce	1994-95
74	Joe Marcotte	1993-94
73	Ahmad Rasool	2000-01
71	Clayton Barker	2002-03
70	Lance Andrews	1992-93
DI era-Chri	s Flores, 69	2012-13
2 Doint Ei	eld Goals (min. 70)	
126	Damon Lynn *	2014-15
120	Damon Lynn	2014-13
84	Ryan Woods	2013-14
04	Clarence Pierce ***	1994-95
82	Mars Mellish **	2001-02
82 79	Lance Andrews	1990-91
13	Lance Andrews	1990-91

1991-92

2012-13

### **Games Played**

33	Damon Lynn*	2014-15
	Winfield Willis*	2014-15
	Tim Coleman*	2014-15
	Daquan Holiday*	2014-15
	Odera Nweke*	2014-15
	Emmanuel Tselentakis*	2014-15
32	Isaiah Wilkerson	2011-12
	Chris Flores	2011-12
	Lamar Kearse	2011-12
	Arjun Ohri	2011-12
31	Chris Flores	2009-10
	Gary Garris	2008-09
	Justin Garris	2008-09
30	many tied (all totals 31 or more done	in Div. I)

### **Games Started**

33	Damon Lynn *	2014-15
	Winfield Willis *	2014-15
31	Isaiah Wilkerson	2011-12
	Gary Garris	2008-09
30	several tied	

### Field Goals Made (top 5 totals)

DI era-	Damon Lynn, 182	2014-15
	Chris Miles	1986-87
195	Demond Cowins	2002-03
201	Demond Cowins **	2003-04
216	Reggie James	1988-89
220	Akida Ellerbee	1995-96
240	Chris Miles ***	1988-89



Damon Lynn

### Field Goal Attempts (min. 400)

499	Damon Lynn *	2014-15
475	Clayton Barker **	2005-06
456	Mars Mellish	2001-02
453	Chris Miles ***	1988-89
412	Isaiah Wilkerson	2011-12
	Kevin Jackson	1991-92
408	Chris Flores	2012-13
405	Damon Lynn	2013-14
Field Goal	Pct. (top 5 totals)	
71.3	Bill Triplett (169-237) ***	1989-90
66.1	Akida Ellerbee (185-280)	1994-95
66.1	Marc Milbourne Swan (127-192) **	2005-06
64.0	Sal Gagliardo (142-222)	1984-85
62.9	Terrence Smith (154-245) *	2013-14

### **3-Point FG Attempts (top 5 totals)**

350	Damon Lynn *	2014-15
282	Damon Lynn	2013-14
223	Mars Mellish **	2001-02
215	Clarence Pierce ***	1994-95
207	Owain States	1998-99

### 3-Point FG Pct. (min. 30 made; top 5)

67.0	Reggie James (59-88) ***	1988-89
66.1	Lance Andrews (37-56)	1989-90
63.1	Chris Miles (41-65)	1987-88
	Chris Miles (41-65)	1986-87
61.3	Chris Miles (46-75)	1988-89
DI era-Win	field Willis, 43.7 (59-135)	2014-15

### Free Throws Made (top 5)

168	Demond Cowins **	2003-04
158	Demond Cowins	2002-03
157	Clarence Pierce ***	1995-96
137	Tom Gallagher	1984-85
134	Clarence Pierce	1994-95
Dl era-	Isaiah Wilkerson, 115	2011-12

### Free Throw Attempts (top 5)

245	Demond Cowins **	2003-04
232	Demond Cowins	2002-03
221	Clarence Pierce ***	1995-96
182	Latif McMorrin	1999-00
179	Marc Milbourne Swan	2004-05
DI era-	Nesho Milosevic, 159	2007-08

#### Free Throw Pct. (min. 35 made; top 5)

90.4	Chris Kelley ***	1994-95
90.0	Chris Miles	1986-87
89.5	Tom Gallagher	1984-85
87.6	Tom Gallagher	1981-82
87.0	Tom Gallagher	1983-84

# Division I Single Season Records

# (competition began in 2006-07)

Points		
578	Damon Lynn	2014-15
517	Isaiah Wilkerson	2011-12
500	Damon Lynn	2013-14
491	Chris Flores	2012-13
438	Chris Flores	2009-10
426	Jheryl Wilson	2009-10
418	Chris Flores	2011-12
409	Isajah Wilkerson	2010-11
403	Winfield Willis	2014-15
402	Ryan Woods	2012-13
-	Average (min. 20 games; 13 ppg)	
17.5	Damon Lynn	2014-15
17.2	Damon Lynn	2013-14
16.9	Chris Flores	2012-13
16.2	Isaiah Wilkerson	2011-12
14.4	Ryan Woods	2012-13
14.2	Jheryl Wilson	2009-10
14.1	Chris Flores	2009-10
13.6	Isaiah Wilkerson	2010-11
13.2	Jheryl Wilson	2010-11
13.0	Isaiah Wilkerson	2009-10
Rebound	lc.	
234	Nesho Milosevic	2007-08
212	Isaiah Wilkerson	2011-12
202	Nesho Milosevic	2006-07
185	Isaiah Wilkerson	2010-11
176	Gary Garris	2008-09
173	Terrence Smith	2000-05
169	Tim Coleman	2013-11
167	Dan Stonkus	2006-07
	Average (min. 20 games)	2007.00
8.1	Nesho Milosevic	2007-08
7.0	Nesho Milosevic	2006-07
6.6	Isaiah Wilkerson	2011-12
6.2	Isaiah Wilkerson	2010-11
6.0	Terrence Smith	2013-14
5.8	Dan Stonkus	2006-07
5.7	Ky Howard	2014-15
	Gary Garris	2008-09
Assists (I	min. 70)	
123	Damon Lynn	2014-15
105	Ky Howard	2013-14
104	Chris Flores	2011-12
102	PJ Miller	2012-13
90	Ky Howard	2014-15
	PJ Miller	2010-11
83	Chris Flores	2012-13
79	Winfield Willis	2014-15
76	Jheryl Wilson	2009-10
74	Chris Flores	2010-11
73	Clayton Barker	2006-07
	-	

Blocks (mi	in. 28)	
49	Daquan Holiday	2014-15
	Dan Stonkus	2007-08
44	Daquan Holiday	2012-13
42	Tim Coleman	2012-15
41	Dan Stonkus	2006-07
36	Dan Stonkus	2008-09
31	Daquan Holiday	2008-05
29	Tim Coleman	2013-14
28	Ryan Regis	2013-14
20	Ryan Regis	2011-12
	Nyali Negis	2010-11
Steals (mi	-	2042.42
69	Chris Flores	2012-13
58	Damon Lynn	2014-15
56	Isaiah Wilkerson	2011-12
55	Chris Flores	2009-10
49	Gary Garris	2008-09
48	PJ Miller	2012-13
46	Chris Flores	2010-11
42	Chris Flores	2011-12
41	Jheryl Wilson	2008-09
Games (m	in. 30)	
33	Damon Lynn	2014-15
	Winfield Willis	2014-15
	Tim Coleman	2014-15
	Daquan Holiday	2014-15
	Odera Nweke	2014-15
	Emmanuel Tselentakis	2014-15
32	Isaiah Wilkerson	2011-12
	Chris Flores	2011-12
	Arjun Ohri	2011-12
	Lamar Kearse	2011-12
31	Chris Flores	2009-10
	Gary Garris	2008-09
30	Isaiah Wilkerson	2010-11
	Chris Flores	2010-11
	PJ Miller	2010-11
	Jheryl Wilson	2009-10
	Sammy Schickel	2009-10
Field Goal	s (min. 120)	
182	Damon Lynn	2014-15
179	Isaiah Wilkerson	2011-12
159	Chris Flores	2012-13
154	Damon Lynn	2013-14
152	Chris Flores	2011-12
151	Damon Lynn	2013-14
	Chris Flores	2009-10
150	Jheryl Wilson	2009-10
149	Isaiah Wilkerson	2010-11
142	Jheryl Wilson	2010-11
134	Nesho Milosevic	2007-08

131 130 125 124	Tim Coleman Winfield Willis Ryan Woods Chris Flores	2014-15 2014-15 2012-13 2010-11
121	Isaiah Wilkerson	2009-10
Field-G	oal Attempts (min. 330)	
499	Damon Lynn	2014-15
412	Isaiah Wilkerson	2011-12
408	Chris Flores	2012-13
405	Damon Lynn	2013-14
391	Jheryl Wilson	2009-10
364	Chris Flores	2011-12
359	Chris Flores	2009-10
356	Isaiah Wilkerson	2010-11
336	Jheryl Wilson	2008-09
331	Chris Flores	2010-11
	oal Percentage (min. 2.5 made pe	-
.629	Terrence Smith (154/245)	2013-14
.603	Marc Milbourne Swan (73/121)	2006-07
.526	Tim Coleman (131/249)	2014-15
.462	Ky Howard (80/173)	2012-13
.456	Nesho Milosevic (98/215)	2006-07
.450	Nesho Milosevic (134/298)	2007-08
	oint Field Goals	
126	Damon Lynn	2014-15
126 107	Damon Lynn Damon Lynn	2013-14
126 107 84	Damon Lynn Damon Lynn Ryan Woods	2013-14 2012-13
126 107 84 70	Damon Lynn Damon Lynn Ryan Woods Chris Flores	2013-14 2012-13 2012-13
126 107 84 70 62	Damon Lynn Damon Lynn Ryan Woods Chris Flores Chris Flores	2013-14 2012-13 2012-13 2011-12
126 107 84 70 62 59	Damon Lynn Damon Lynn Ryan Woods Chris Flores Chris Flores Winfield Willis	2013-14 2012-13 2012-13 2011-12 2014-15
126 107 84 70 62 59 58	Damon Lynn Damon Lynn Ryan Woods Chris Flores Chris Flores Winfield Willis Chris Flores	2013-14 2012-13 2012-13 2011-12 2014-15 2009-10
126 107 84 70 62 59 58 58 56	Damon Lynn Damon Lynn Ryan Woods Chris Flores Chris Flores Winfield Willis Chris Flores Kraig Peters	2013-14 2012-13 2012-13 2011-12 2014-15 2009-10 2007-08
126 107 84 70 62 59 58 56 56 54	Damon Lynn Damon Lynn Ryan Woods Chris Flores Chris Flores Winfield Willis Chris Flores Kraig Peters Ryan Woods	2013-14 2012-13 2012-13 2011-12 2014-15 2009-10 2007-08 2011-12
126 107 84 70 62 59 58 58 56	Damon Lynn Damon Lynn Ryan Woods Chris Flores Chris Flores Winfield Willis Chris Flores Kraig Peters Ryan Woods Jheryl Wilson	2013-14 2012-13 2012-13 2011-12 2014-15 2009-10 2007-08
126 107 84 70 62 59 58 56 54 51 50	Damon Lynn Damon Lynn Ryan Woods Chris Flores Chris Flores Winfield Willis Chris Flores Kraig Peters Ryan Woods Jheryl Wilson Kraig Peters	2013-14 2012-13 2012-13 2011-12 2014-15 2009-10 2007-08 2011-12 2010-11
126 107 84 70 62 59 58 56 54 51 50 <b>Three-P</b>	Damon Lynn Damon Lynn Ryan Woods Chris Flores Chris Flores Winfield Willis Chris Flores Kraig Peters Ryan Woods Jheryl Wilson Kraig Peters <b>oint Attempts</b>	2013-14 2012-13 2012-13 2011-12 2014-15 2009-10 2007-08 2011-12 2010-11 2006-07
126 107 84 70 62 59 58 56 54 51 50 <b>Three-P</b> 350	Damon Lynn Damon Lynn Ryan Woods Chris Flores Chris Flores Winfield Willis Chris Flores Kraig Peters Ryan Woods Jheryl Wilson Kraig Peters <b>oint Attempts</b> Damon Lynn	2013-14 2012-13 2012-13 2011-12 2014-15 2009-10 2007-08 2011-12 2010-11 2006-07 2014-15
126 107 84 70 62 59 58 56 54 51 50 <b>Three-P</b> 350 282	Damon Lynn Damon Lynn Ryan Woods Chris Flores Chris Flores Winfield Willis Chris Flores Kraig Peters Ryan Woods Jheryl Wilson Kraig Peters <b>oint Attempts</b> Damon Lynn Damon Lynn	2013-14 2012-13 2012-13 2011-12 2014-15 2009-10 2007-08 2011-12 2010-11 2006-07 2014-15 2013-14
126 107 84 70 62 59 58 56 54 51 50 <b>Three-P</b> 350	Damon Lynn Damon Lynn Ryan Woods Chris Flores Chris Flores Winfield Willis Chris Flores Kraig Peters Ryan Woods Jheryl Wilson Kraig Peters <b>oint Attempts</b> Damon Lynn Damon Lynn Ryan Woods	2013-14 2012-13 2012-13 2011-12 2014-15 2009-10 2007-08 2011-12 2010-11 2006-07 2014-15 2013-14 2012-13
126 107 84 70 62 59 58 56 54 51 50 <b>Three-P</b> 350 282 201	Damon Lynn Damon Lynn Ryan Woods Chris Flores Chris Flores Winfield Willis Chris Flores Kraig Peters Ryan Woods Jheryl Wilson Kraig Peters <b>oint Attempts</b> Damon Lynn Damon Lynn Ryan Woods Chris Flores	2013-14 2012-13 2012-13 2011-12 2014-15 2009-10 2007-08 2011-12 2010-11 2006-07 2014-15 2013-14 2012-13 2012-13
126 107 84 70 62 59 58 56 54 51 50 <b>Three-P</b> 350 282 201 171	Damon Lynn Damon Lynn Ryan Woods Chris Flores Chris Flores Winfield Willis Chris Flores Kraig Peters Ryan Woods Jheryl Wilson Kraig Peters <b>oint Attempts</b> Damon Lynn Damon Lynn Ryan Woods Chris Flores Chris Flores	2013-14 2012-13 2012-13 2011-12 2014-15 2009-10 2007-08 2011-12 2010-11 2006-07 2014-15 2013-14 2012-13 2012-13 2011-12
126 107 84 70 62 59 58 56 54 51 50 <b>Three-P</b> 350 282 201 171 169	Damon Lynn Damon Lynn Ryan Woods Chris Flores Chris Flores Winfield Willis Chris Flores Kraig Peters Ryan Woods Jheryl Wilson Kraig Peters <b>oint Attempts</b> Damon Lynn Damon Lynn Ryan Woods Chris Flores Chris Flores Kraig Peters	2013-14 2012-13 2012-13 2011-12 2014-15 2009-10 2007-08 2011-12 2010-11 2006-07 2014-15 2013-14 2012-13 2012-13 2012-13 2011-12 2007-08
126 107 84 70 62 59 58 56 54 51 50 <b>Three-P</b> 350 282 201 171 169 154	Damon Lynn Damon Lynn Ryan Woods Chris Flores Chris Flores Winfield Willis Chris Flores Kraig Peters Ryan Woods Jheryl Wilson Kraig Peters <b>oint Attempts</b> Damon Lynn Damon Lynn Ryan Woods Chris Flores Chris Flores Kraig Peters Chris Flores Kraig Peters Chris Flores	2013-14 2012-13 2012-13 2011-12 2014-15 2009-10 2007-08 2011-12 2010-11 2006-07 2014-15 2013-14 2012-13 2012-13 2011-12 2007-08 2009-10
126 107 84 70 62 59 58 56 54 51 50 <b>Three-P</b> 350 282 201 171 169 154 145	Damon Lynn Damon Lynn Ryan Woods Chris Flores Chris Flores Winfield Willis Chris Flores Kraig Peters Ryan Woods Jheryl Wilson Kraig Peters <b>oint Attempts</b> Damon Lynn Damon Lynn Ryan Woods Chris Flores Chris Flores Kraig Peters Chris Flores Kraig Peters Chris Flores Kraig Peters	2013-14 2012-13 2012-13 2011-12 2014-15 2009-10 2007-08 2011-12 2010-11 2006-07 2014-15 2013-14 2012-13 2012-13 2012-13 2011-12 2007-08 2009-10 2006-07
126 107 84 70 62 59 58 56 54 51 50 <b>Three-P</b> 350 282 201 171 169 154	Damon Lynn Damon Lynn Ryan Woods Chris Flores Chris Flores Winfield Willis Chris Flores Kraig Peters Ryan Woods Jheryl Wilson Kraig Peters <b>oint Attempts</b> Damon Lynn Damon Lynn Ryan Woods Chris Flores Chris Flores Kraig Peters Chris Flores Kraig Peters Chris Flores	2013-14 2012-13 2012-13 2011-12 2014-15 2009-10 2007-08 2011-12 2010-11 2006-07 2014-15 2013-14 2012-13 2012-13 2011-12 2007-08 2009-10

#### Three-Point Percentage (min. 35 made and .350) .437 Winfield Willis (59/135) 2014-15 .417 Tim Coleman (35/84) 2014-15 .415 Ryan Woods (54/130) 2011-12 .412 Ryan Woods (84/201) 2012-13 .404 Lamar Kearse (36/89) 2010-11 .386 Jheryl Wilson (51/132) 2010-11 .379 Damon Lynn (107/282) 2013-14 .377 Chris Flores (58/154) 2009-10 .373 Isaiah Wilkerson (44/118) 2011-12 .368 2011-12 Arjun Ohri (42/114) .363 Chris Flores (62/171) 2011-12 .360 Damon Lynn (126/350) 2014-15 .355 Isaiah Wilkerson (43/121) 2010-11 **Free-Throws Made** Isaiah Wilkerson 2011-12 115 103 2012-13 Chris Flores 101 Isaiah Wilkerson 2009-10 93 2007-08 Nesho Milosevic 92 PJ Miller 2012-13 91 Damon Lynn 2013-14 88 Damon Lynn 2014-15 84 Winfield Willis 2014-15 Tim Coleman 2014-15 Ky Howard 2013-14 82 Chris Flores 2010-11 Jheryl Wilson 2009-10 80 Ky Howard 2014-15 **Free-Throw Attempts** 159 Nesho Milosevic 2007-08 141 PJ Miller 2012-13 141 Isaiah Wilkerson 2011-12 Isaiah Wilkerson 138 2009-10 135 Chris Flores 2012-13 130 Tim Coleman 2014-15 126 Jheryl Wilson 2009-10 125 Ky Howard 2013-14 Jheryl Wilson 124 2008-09 118 Chris Flores 2010-11 Free-Throw Percentage (min. 50 made) .848 Winfield Willis (84/99) 2014-15 .829 Ryan Woods (68/82) 2012-13 .816 Isaiah Wilkerson (115/141) 2011-12 .798 Kraig Peters (71/89) 2007-08 .778 Damon Lynn (91/117) 2013-14 .772 Damon Lynn (88/114) 2014-15 .766 Isaiah Wilkerson (59/77) 2008-09

.763

.754

.753

Chris Flores (103/135)

Clayton Barker (55/73)

Kraig Peters (52/69)

2012-13

2006-07

2006-07

# Division I Superlatives

# vs. Division I Opponents only

97 vs. Utah Valley (L, 97-99, 2 ot; 2/9/12).      Points       104, North Dakota State, (3.1.07)         34 (34-55) Houston Baptist, (1/15/11)      FG Made       37 (37-65), North Dakota State, (3.1.07)         76 (29-76) at Longwood, (2/18/08)      FG Attempts       84 (27-84), Chicago State, (1/12/13)         .618 (34-55) vs. Houston Baptist, (1.15.11)      FG Pct.       .674 (29-43), Utah Valley, (2/24/07)         18 (18-36) vs. Longwood, (2/25/12)
76 (29-76) at Longwood, (2/18/08)       FG Attempts       84 (27-84), Chicago State, (1/12/13)         .618 (34-55) vs. Houston Baptist, (1.15.11)       FG Pct.       .674 (29-43), Utah Valley, (2/24/07)         18 (18-36) vs. Longwood, (2/25/12)       3 Pt. FG Made       16 (16-26), Utah Valley, (2/28/09)         16 (16-25), North Dakota, (2/23/10)       36 vs. Longwood, (2/25/12)       3 Pt. FG Attempts.       39 (13-39), Army, (11/15/13)         36 at Maine, Vermont (12/1/07, 11/20/07)
.618 (34-55) vs. Houston Baptist, (1.15.11)
18 (18-36) vs. Longwood, (2/25/12)       3 Pt. FG Made       16 (16-26), Utah Valley, (2/28/09)         16 (16-25), North Dakota, (2/23/10)         36 vs. Longwood, (2/25/12)       3 Pt. FG Attempts.       39 (13-39), Army, (11/15/13)         36 at Maine, Vermont (12/1/07, 11/20/07)       3 Pt. FG Pct.       .750 (9-12), (2/24/07)
16 (16-25), North Dakota, (2/23/10) 36 vs. Longwood, (2/25/12)
36 vs. Longwood, (2/25/12)       37         36 at Maine, Vermont (12/1/07, 11/20/07)         .647 (11-17), at #17/16 Michigan (12/6/14) <b>37 Pt. FG Pct.</b> .750 (9-12), (2/24/07)
36 at Maine, Vermont (12/1/07, 11/20/07) .647 (11-17), at #17/16 Michigan (12/6/14) <b>3 Pt. FG Pct</b>
.647 (11-17), at #17/16 Michigan (12/6/14) <b>3 Pt. FG Pct</b>
31 (31-43) at Army (11/15/13)
43 (31-43) at Army (11/15/13)
46 (34-46), Manhattan (11/13/10)
.917 (11-12) at Dartmouth (1/17/15)
(Min 10 Attempts)
54 at Fairleigh Dickinson, (2/1/11)
25 vs. Longwood/Chicago State
(2/25/12; 3/5/11)
17 vs. Penn (1/17/13)
13 at Fairleigh Dickinson (2/1/11)Blocked Shots14, La Salle (2/13/08)

### INDIVIDUALS

NJIT	ΤΕΑΜ	Opponents
34, Damon Lynn vs. NC A&T (1/18/14)	Points	40, Jamal Barney, Loyola (1/14/09)
12 (12-15) Jheryl Wilson vs. South Dakota (2/12/11)		
		13 (13-23), Antwan Carter, Longwood (2/5/11)
25 (7-25), Clayton Baker vs. Navy (1/2/07)	FG Attempts	28 (10-28) Anton Grady, Cleveland State (3/23/15)
.900 (9-10) Terrence Smith vs. Maine (12/4/13)	FG Pct	
.900 (9-10) Nesho Milosevic at Lehigh (11/26/07)	(min. 10 FGA)	.900 (9-10) Christian Wall, Chicago State (2/16/08)
9 (9-18), Damon Lynn at NC A&T (1/18/14)	<b>3 Pt. FG Made</b>	10 (10-13) Patrick Mitchell, North Dakota (2/3/10)
18 (9-18), Damon Lynn at NC A&T (1/18/14)	3 Pt. FG Attempts	14 (4-14), Quinton Upshur, Northern Arizona (3/31/15)
18 (4-18), Damon Lynn at Lafayette (12/28/14)		14 (3-14), Isiah Williams, Utah Valley (3/9/12)
.714 (5-7) Isaiah Wilkerson vs. Chicago State (3/5/11)		769, (10-13), Patrick Mitchell, North Dakota (2/23/10)
	Min 10 Attempts	
14 (14-16), Isaiah Wilkerson at Lehigh (1/2/10)	FT Made	18, Jamal Barney, Loyola (1/14/09)
16 (14-16), Isaiah Wilkerson at Lehigh (1/2/10)	FT Attempts	22, Jamal Barney, Loyola (1/14/09)
1.000 (12-12), Chris Flores vs. HBU (3/12/10)	FT Pct	
	Min 10 Attempts	(Note: Four players have gone 9-9 vs. NJIT)
17, Daquan Holiday vs. Chicago State (1/12/13)	Rebounds	18, Geddes Robinson, Utah Valley (1/28/12)
11, Ky Howard at #7 Villanova (12/23/14)	Assists	11, Jordan Theodore, Seton Hall (12/6/11)
		11, Pierre Curtis, James Madison, (12/30/06)
		11, Ryan Toolson, Utah Valley (2/28/09)
6, Damon Lynn vs. NC Central (2/25/14)	Steals	9, Paul Stoll, Texas-Pan American (1/26/08)
6, Chris Flores at Houston Baptist (2/2/13)		
6, Chris Flores vs. Penn (1/17/13)		
6, Chris Flores at North Dakota (2/26/11)		
6, Chris Flores at Rutgers (12/19/09)		
6, Andrew Engel vs. Lafayette (12/4/06)		
9, Sean McCarthy at FDU (2/1/11)	Blocked Shots	9, Hamady Ndiaye, Rutgers (12/19/09)
•		

# Year-by-Year

NOTE: the NCAA recognizes only games against varsity teams from 4-year degree granting institutions as official contests; games against JV teams, club teams and others are listed for the historical record, but are not included in official won-lost records.

### 1922-23

### Coach: Frank Entwisle

	1923-24 (2-0)		
	YMCA	W	36-32
	Stevens Tech JV	L	28-33
	YMCA	W	
	1924-25 (2-2)		
	Upsala	W	36-31
	Stevens Tech JV	L	21-24
	Bloomfield Seminary	L	0002
	Webb Naval	W	
	Upsala	L	20-26
	1925-26 (2-4)		
	Upsala	L	
	Stevens Tech	L	
	Wagner	L	
	Webb Naval	L	
	Webb Naval	W	
	Wagner	W	
	1926-27 (6-5)		
11/22	St. Francis	W	24-14
12/3	Webb Naval	W	28-24
12/10	Pratt	L	23-29
12/18	Columbia Pharmacy	W	29-28
12/29	Washington Square	L	14-21
1/8	Upsala	L	29-31
1/14	Wagner	W	27-21
1/21	Cooper Union	W	23-20
1/29	Stevens Tech JV	W	20 2 .
2/18	Wagner	W	36-27
2/26	Webb Naval	L	18-32
3/4	St. Francis	L	23-27
	1927-28 (4-7)		
	St. Francis	L	13-43
	Columbia Pharmacy	W	51-35

SL. FIGHCIS	L	13-43
Columbia Pharmacy	W	51-35
Princeton JV	L	19-32
Newark Arts & Sciences	W	71-16
Stevens Tech	L	26-42
Washington Square	L	28-43
Newark Normal	L	19-29
Webb Naval	W	20-19
Savage	L	27-48
Upsala	L	33-29
Newark Technical School	W	33-23
Rider	L	28-40

### 1928-29 (1-7)

12/9	Long Island		
12/14	Columbia Pharmacy		
1/5	Stevens Tech		
1/12	Brooklyn Polytechnic		
1/19	Rider		
1/26	Mercer Beasley		
2/9	Newark Technical School		
2/16	Long Island		
3/2	Upsala		
	1929-30 (4-5)		
	Webb Naval	W	27-21
	Drew	W	20-16
	C 11.1		40.00

Drew	W	20-16
Cooper Union	L	12-28
John Marshall	L	21-55
Brooklyn Polytechnic	W	43-17
Webb Naval	L	12-13
Stevens Tech	L	21-43
Drew	W	24-18
Upsala	L	23-39
Princeton JV	L	3-19

1930-31 (8-1)		
Newark Normal	W	47-18
Stevens Tech	L	25-47
Drew	W	33-18
Webb Naval	W	49-26
Brooklyn Polytechnic	W (3o	39-37
NYU	W	39-22
Webb Naval	W	38-17
Drew	W	38-33
Upsala	W	32-31
Coach: Otto Falb		

### 1931-32 (4-6)

Brooklyn Polytechnic	L	15-31
Webb Naval	W	26-19
Drew	W	41-30
LIU	L	27-43
Dana	L	20-31
Upsala	L	28-40
Cooper Union	L	36-50
Drew	W	36-30
Brooklyn	L	14-48
NTSF	W	45-31
1932-33 (5-4)		
at Newark Normal	L	32-36
at Bloomfield Seminary	L	30-35
at Drew	W	43-25

at Bioonnieu Seminary	L
at Drew	W
at Brooklyn Polytechnic	W
JERSEY CITY STATE	W
DREW	W
WEBB NAVAL	W
UPSALA	L
DANA	L

Coach: Fred Bauder



#### Ky Howard

1933-34 (3-6)		
Newark Teachers	W	29-26
Newark Teachers	L	17-25
Drew	W	41-25
Drew	W	32-28
Upsala	L	28-72
Rutgers Pharmacy	L	24-38
Brooklyn Polytechnic	L	25-35
Webb Naval	L	22-25
Wagner	L	22-32
Coach: Fred Bauder		

#### 1934-35 (5-3)

at Princeton JV	L	24-63
at Drew	W	29-27
DREW	W	28-18
NEWARK NORMAL	W	31-29
at Rutgers Pharmacy	L	26-42
WEBB NAVAL	W	27-21
at Newark Normal	W	27-19
at Wagner	L	22-32
COOPER UNION	L	15-32
Coochy Fred Douglas		

Coach: Fred Bauder

41-29

30-25

44-29

41-26

Note: In 1919, Newark Technical School expanded its curriculum to engineering as Newark College of Engineering. It appears that in some years at least, in the time between World Wars, there were separate basketball teams for NTS and NCE.

#### Following are scores from NTS for 1934-35

12/8	at Stevens Tech JV	L	16-30
12/14	Hudson	W	27-19
12/21	at Bloomfield C&S	L	27-32
1/23	at Newark Normal	L	23-45
2/2	JJ Plunket Association (club)	W	26-25
2/5	Newark Normal	L	31-46
2/12	Essex County Jr College	L	17-41
2/16	Newark College of Engineering	L	25-46
2/19	at Essex County Jr College	L	29-30
2/20	Bloomfield C&S	L	22-38

### 1935-36 (8-3)

30-29

34-36

25-28

20-43

31-28

33-24

42-34

27-25

36-34

34-25

41-39

at Drew	W
BLOOMFIELD SEMINARY	L
BROOKLYN POLYTECHNIC	L
at Pratt	L
DREW	W
NEWARK NORMAL	W
RUTGERS PHARMACY	W
COOPER UNION	W
WAGNER	W
at Upsala	W
at Newark Normal	W

### Coach: Fred Bauder

### 1936-37 (6-4)

at Wagner	W	34-27
at Rutgers Pharmacy	L	26-28
DREW	L	21-25
at Newark Normal	W	34-17
at Brooklyn Polytechnic	L	34-40
at Newark	L	22-47
NEWARK NORMAL	W	36-31
UPSALA	W	37-22
DREW	W	31-18
at Newark Tech	W	40-26

### Coach: Fred Bauder

### 1937-38 (9-2)

12/11	BROOKLYN POLYTECHNIC	W	42-24
12/18	RUTGERS PHARMACY	W	43-33
1/8	DREW	W (ot)	40-36
1/15	NEWARK TEACHERS	W	70-28
1/22	at Pratt	L	40-45
2/9	at Newark Teachers	W	48-17
2/12	at Wagner	W	34-33
2/19	at Drew	W	30-28
2/26	at Newark	L	32-36
3/5	NEWARK	W	43-38
3/12	Newark Tech	W	53-16
Coach: F	red Bauder		

#### 1938-39 (6-5)

55-24

33-38

35-46 61-28

56-22

36-29

50-28

47-34

33-38

24-36

39-41

27-34

49-30

50-19

47-34

28-32

38-27

55-51

35-24

51-38

28-37

57-45

36-30

42-43

49-33

12/3	CATHEDRAL	W		
12/10	at Brooklyn Polytechnic	L		
12/17	MONTCLAIR TEACHERS	L		
1/17	at Rutgers Pharmacy	W		
1/14	NEWARK TEACHERS	W		
	BLOOMFIELD	W		
	WAGNER	W		
	at Drew	W		
	at Newark	L		
	DREW	L		
	MANHATTAN, SI	L		
Coach: F	Coach: Fred Bauder			

### 1939-40 (10-4)

12/2	at Panzer	L	
12/9	RUTGERS PHARMACY	W	
12/16	at Newark Teachers	W	
12/22	BROOKLYN POLYTECHNIC	W	
1/6	JOHN MARSHALL	L	
1/13	DREW	W	
1/20	at Upsala	W	
2/10	NEWARK TECHNICAL	W	
2/17	at Drew	W	
2/21	at Montclair Teachers	L	
2/24	PRATT	W	
3/2	at Wagner	W	
3/9	NEWARK	L	
3/15	UPSALA	W	
Coach: Fr	Coach: Fred Bauder		



#### 1940-41 (2-8)

	Drew	L	29-45
	Panzer	L	29-53
	Brooklyn Polytechnic	L	38-46
	Rutgers Pharmacy	L	40-44
	Pratt	L	37-55
1/18	Newark	L	35-39
	Newark Teachers	W	36-25
	Drew	L	35-46
	Montclair Teachers	L	47-74
3/8	Upsala	W	72-53
Coach: I	Fred Bauder		

### 1941-42 (7-3)

12/6	RUTGERS PHARMACY	W	29-37
12/13	at Panzer	L	26-46
12/20	at Brooklyn Poly	L	35-41
1/10	at Newark Teachers	W	44-31
1/17	NEWARK	W	53-52
1/31	at Drew	L	35-40
2/7	COOPER UNION	W	64-55
2/14	at Upsala	W	62-27
2/21	DREW	W	49-29
2/28	at Montclair State Teachers		
3/7	JOHN MARSHALL	W	55-38
Coach: Fr	ed Bauder		

#### 1942-43 (2-6)

Newark Panzer Upsala John Marshall Newark Panzer Upsala John Marshall Montclair St. Francis Rutgers Pharmacy Coach: Fred Bauder

### 1943-44 (3-5)

at Rutgers Pharmacy	W	52-34
at St. Francis	L	
PANZER	L	43-44
Upsala	L	43-44
Newark	L	51-63
Newark State Teachers	W	52-31
Panzer	L	30-46
Upsala	W	77-46
Coach: Fred Bauder		

#### **1944-45 ()** Coach: Fred Bauder

Coach: Fred Bauder

1946-47 ()

1945-46 ()

Coach: Fred Bauder

# Year-by-Year

1947-48 (5-4)		
Paterson State Teachers	L	34-60
Rutgers Pharmacy	L	33-59
Stevens	L	31-47
Newark	L	43-68
Drew	W	49-42
Jersey City State Teachers	W	51-48
Newark State Teachers	W	49-34
Drew	W	46-43
Newark	W	41-40
Coach: Fred Bauder		
1948-49 ()		
Saint Peter's	L	54-69
Coach: Fred Bauder		
1949-50 (5-5)		
Drew	W	57-55
Rutgers-Newark	L	44-66
Jersey City Teachers	W	76-62
Stevens Tech	W	50-48
Newark Teachers	W	69-52
Saint Peter's	L	60-65
Rutgers Pharmacy	L	43-69
Paterson Teachers	L	59-66
Drew	W	68-64
Rutgers-Newark	L	70-78
Coach: Fred Bauder		



Osa Izevbuwa

	1950-51 (10-3)		
12/2	at Panzer	L	64-69
12/5	at Newark Teachers	W	65-56
12/9	DREW	W	57-54
12/16	NEWARK TEACHERS	W	73-57
1/6	at Rutgers Pharmacy	W	83-67
1/13	STEVENS TECH	L	49-57
1/27	PATERSON TEACHERS	L	63-64
	Jersey City Teachers	W	84-61
2/8	at National Agricultural	W	71-41
2/17	at Rutgers-Newark	W	84-75
2/22	PANZER	W	77-75
2/24	at Drew	W	
3/3	RUTGERS-NEWARK	W	
Coach: Fred Bauder			

### 1951-52 (8-7)

12/1	Drew	L	49-67
12/8	Bloomfield	L	52-59
12/15	Stevens Tech	W	53-48
1/5	Jersey City Teachers	L	33-62
1/12	Montclair State	W	59-57
1/19	Newark State	L	54-57
1/26	Panzer	W	86-61
2/2	Montclair State	W	69-62
2/6	Rutgers Pharmacy	L	59-97
2/9	Rutgers-Newark	W	66-62
2/16	Paterson State	W	78-66
2/22	Newark State	W	65-55
2/23	Drew	L	76-86
3/1	Rutgers-Newark	W	66-62
3/8	Panzer	L	73-82
Coach: Fred Bauder			

### 1952-53 (12-5)

Rutgers Newark	W	88-83
Pratt	W	90-83
ach: Fred Bauder		

### 1953-54 ()

	Paterson State	W	
	Stevens Tech	L	
	Rutgers Newark	W	82-80
bach: F	red Bauder		
	1954-55 (10-7)		
2/4	PATERSON TEACHERS	L	89-93
2/11	at Drew	W	88-71
2/18	MONTCLAIR TEACHERS	W	92-85

2/10	MONICLAINTLACHENS	vv	JZ 0J
7	at Montclair Teachers	L	79-83
15	NEWARK TEACHERS	W	67-63
22	PANZER	L	62-89
29	BLOOMFIELD	W	120-99
1	at Paterson Teachers	W	94-91
4	at Jersey City Teachers	W	86-71
5	at Panzer	L	78-91
7	at Rutgers-Newark	W	80-63
8	at Rider	W	70-66
12	at Bloomfield	L	72-84

L 65-69

RUTGERS-NEWARK

2/22	DREW	W	59-56
2/26	RIDER	L	64-71
3/5	STEVENS TECH	W	77-71
Coach: Fr	red Bauder		
	1955-56 (8-6)		
12/3	PATERSON TEACHERS	W	103-59
12/10	at Stevens Tech	L	57-64
12/17	RUTGERS-NEWARK	W	86-66
1/7	DREW	W	83-64
1/14	PACE	W	111-73
1/21	BLOOMFIELD	L	87-91
1/31	at Paterson Teachers	W	92-85
2/3	at Panzer	L	94-105
2/7	at Rutgers-Newark	L	69-87
2/9	YESHIVA	L	61-73
2/18	at Drew	W	96-75
2/21	at Jersey City Teachers	W	85-80
2/25	PANZER	L	90-107
3/3	MONTCLAIR TEACHERS	W	90-77
Coach: Fr	red Bauder		
12/8	1956-57 (9-6) SETON HALL-PATERSON	W	84-79
12/0	vs. Rutgers-Newark	W	66-54
1/5	vs. Newark Teachers	W	
1/5	DREW	W	- · · ·
1/12	COOPER UNION	W	78-60
1/19	JERSEY CITY TEACHERS	W	72-56
1/20	at Paterson Teachers	VV I	
2/2	at Paterson Teachers	L	64-67
2/2 2/5	at Montclair Teachers at Pace	W	
2/9	at Bloomfield	L	71-79

215		L .	1115		
2/16	at Yeshiva	L	74-99		
2/21	at Panzer	L	79-98		
2/23	at Drew	W	70-59		
3/2	RUTGERS-NEWARK	W	66-50		
3/9	STEVENS TECH	L (ot)	70-78		
Coach: Fred Bauder					

12/14 1/11	at Stevens Tech	1	
1/11		L	64-81
	DREW	W	75-66
1/18	at Monmouth	L	58-75
1/25	NEWARK TEACHERS	L	74-82
1/28	PATERSON TEACHERS	W	66-64
1/30	PACE	W	73-59
2/1	at Brooklyn Polytechnic	W	86-70
2/4	MONTCLAIR TEACHERS	W	77-75
2/6	PANZER	W	74-66
2/8	at Cooper Union	L	66-80
2/15	at Drew	W	72-61
2/21	at Newark Teachers	L (ot)	92-102
2/28	LOWELL TECH	L	69-75
3/1	RUTGERS-NEWARK	W	66-55
8/8	BLOOMFIELD	W	91-75

#### NEW JERSEY INSTITUTE OF TECHNOLOGY 54

#### 1958-59 (7-8)

12/6	at Bloomfield	L	57-74
12/13	at Rutgers-Newark	W	87-78
1/10	COOPER UNION	W	80-63
1/17	MONMOUTH	L	72-80
1/24	at Newark State	L	71-84
1/27	BROOKLYN POLYTECHNIC	W	81-69
1/29	at Paterson State	L	59-73
1/31	DREW	W	77-70
2/3	at Montclair State	L	68-87
2/6	at Pace	W	97-73
2/7	NEWARK STATE	L	76-85
2/14	UPSALA	L	70-84
2/21	at Drew	W	68-62
2/28	STEVENS TECH	W	58-56
3/7	RUTGERS-NEWARK	L	77-79

### Coach: Fred Bauder

### 1959-60 (7-10)

12	2/12	at Stevens Tech	L	71-79
12	2/19	at Rutgers-Newark	L	81-89
1/	8	at Newark State	W	68-61
1/	16	MONTCLAIR STATE	L	73-83
1/	23	PACE	W	84-67
1/	29	PATERSON STATE	W	85-77
1/	30	at Brooklyn Polytechnic	L	54-60
2/	4	at Monmouth	L	70-93
2/	6	at Drew	W	84-75
2/	9	at Jersey City State	L	61-81
2/	13	at Cooper Union	W	76-71
2/	20	at Upsala	L	61-115
2/	27	DREW	W	92-66
3/	5	RUTGERS-NEWARK	L	78-79
~				

#### Coach: Fred Bauder

	1960-61 (9-9)		
12/3	JERSEY CITY STATE	L	54-71
12/10	RUTGERS-NEWARK	W	67-58
12/16	at Newark State	L	62-80
	at RIT	W	72-63
	vs. Illinois Tech	L	50-79
	vs. Indiana Tech	L	52-79
	Fitzgerald		
1/7	NEWARK STATE	L	65-69
1/14	at Montclair State	L	54-65
	at Seton Hall-Paterson	L	
1/27	at Paterson State	L	62-67
1/31	at Pace	L	69-89
2/2	DREW	W	62-60
2/7	BLOOMFIELD	W	89-77
2/9	BROOKLYN POLYTECHNIC	W	79-65
2/11	LONG ISLAND	W	74-57
2/18	at Drew	W	77-49
2/25	STEVENS TECH	W	82-61
3/4	at Rutgers-Newark	W	69-66
Coach: F	red Bauder/Joseph Fitzgerald		



Winfield Willis

### 1961-62 (11-8)

	SETON HALL-PATERSON	W	73-70
	at Stevens Tech	W	65-61
	RUTGERS-NEWARK	W	86-73
	vs. Indiana Tech	L	67-78
	vs. Brooklyn Polytechnic	W	74-58
	vs. Pratt	L	49-51
2/1	at Newark State	L	61-62
	MONTCLAIR STATE	L	70-82
	PATERSON STATE	L	61-73
	Monmouth	L	75-100
	NEWARK STATE	L	86-87
	at Drew	W	66-62
	Trenton State	W	74-66
	Brooklyn Polytechnic	W	82-62
	Long Island	W	100-79
	DREW	W	88-75
	At Bloomfield	L	80-94
2/24	at Jersey City State	W	67-61
3/2	at Rutgers-Newark	W	66-61
Coach:	loseph Fitzgerald		

### 1962-63 ()

73-88

67-98

12/1	at Seton Hall-Paterson	L
12/8	DREW	
12/15	NEWARK STATE	L
1/5	at Rutgers-Newark	
1/11	at Montclair State	
1/19	JERSEY CITY STATE	
1/26	at Brooklyn Polytechnic	
1/29	at Monmouth	

2/1	at Pratt	L	
2/5	TRENTON STATE	W	
2/7	UPSALA	L	
2/9	LONG ISLAND	W	
2/16	at Drew	W	
2/21	LOWELL TECH	W	
2/23	STEVENS TECH	W	74-48
3/2	Rutgers-Newark	W	
Coach: J	oseph Fitzgerald		

### 1963-64 (8-11)

Monmouth	W
MIT	W
Jersey City State	L
Upsala	L
Coach: Joseph Fitzgerald	

### 1964-65 (9-4)

Coach: Joseph Fitzgerald Led NAIA in scoring defense (52.3 ppg)

### 1965-66 (11-8)

W	90-69
W	67-53
L	63-69
W	68-44
W	66-56
W	65-55
L	50-71
L	57-70
L	48-59
L	93-95
L	55-91
W	57-54
L	64-96
L	53-56
W	74-66
W	69-64
W	71-59
W	91-59
W	89-82
	W L W W W L L L L L W U L W W W W W

### 1966-67 (11-8)

	UPSALA	L	56-64
	NEWARK STATE	W	82-62
	BROOKLYN POLYTECHNIC	W	79-38
	vs. Bloomfield	W	91-61
	at Montclair State	L	54-69
	Rutgers-Newark	W	64-62
	DC TEACHERS	L	52-58
	at Monmouth	L	46-76
	at Trenton State	L	71-94
	RIT	W	69-60
	RUTGERS-NEWARK	W	70-49
1/31	at Boston State	W	59-57
2/1	at Bentley	L	65-86
2/4	JERSEY CITY STATE	L	58-72
2/11	FDU-MADISON	W	67-60
	MONTCLAIR STATE	L	74-86

# Year-by-Year

	Paterson State	W	80-58
	STEVENS TECH	W	73-42
	at Bloomfield	W	74-70
Coach: L	ou Torciocollo		
	1067 60 (12 7)		
12/2	<b>1967-68 (13-7)</b> UPSALA	W	65-60
12/2	BENTLEY	W	79-76
12/16	MONTCLAIR STATE	L	71-81
	PRATT	W	83-74
	vs. Monmouth	L	66-75
	vs. Upsala	L	59-60
	at Brooklyn Polytechnic	W	82-55
	at Newark State	W	73-64
	TRENTON STATE	L	73-82
	at DC Teachers	W	112-85
	at Southeastern	W	64-45
	at Rutgers-Newark	W	79-62
	PATERSON STATE	W	89-66
	at Jersey City State	L	65-67
	at FDU-Madison RIT	L	65-81
	MONMOUTH	L	109-87 69-71
	at Drew	Ŵ	81-50
	at Stevens Tech	W	103-59
	at Bloomfield	Ŵ	97-78
Coach: I	ou Torciocollo		57 70
codenii			
	1968-69 (6-12)		
11/30	at Upsala	L	49-57
12/6	LEHMAN	L	50-58
12/14	at Montclair State	L	47-77
12/20	at Hunter	W	69-59
12/27		L	53-77
1/3 1/10	Pratt BROOKLN POLYTECHNIC	W	75-59 75-33
1/10	NEWARK STATE	L	75-33 66-70
	at Trenton State	L	46-64
	at Bentley	L	40 04 94-97
	RUTGERS-NEWARK	Ŵ	57-56
	at Paterson State	L	81-84
	JERSEY CITY STATE	L	58-61
	FDU-MADISON	L	68-73
	at Monmouth	L	73-97
	STEVENS TECH	W	70-47
	DREW	W	92-45
	at Bloomfield	L	73-74
Coach: L	ou Torciocollo		
	1969-70 (7-13)		
	UPSALA	L	81-102
	BENTLEY	L	77-100
	Brooklyn Polytechnic	W	77-68
	MONTCLAIR STATE	L	59-101
	at Rutgers-Newark	W	67-65
	BLOOMFIELD	L	52-69
	BLOOIVIFIELD	L	JZ-09

	at DC Teachers at Southeastern HUNTER PATERSON STATE at Jersey City State	L W L L	83-91 78-73 35-51 71-81 56-76
	at FDU-Madison Monmouth	L	66-110 70-87
	Stevens Tech	W	62-47
	at Drew	W	50-45
	at Bloomfield	L	57-72
Coachel	ou Torciocollo	L	57-72
	1970-71 (6-13)		
	at Upsala	L	60-67
	STEVENS TECH	W	57-55
	at Montclair State	L	62-85
	ST. ELIZABETH	W	76-75
	RUTGERS-NEWARK	W	58-52
	STEVENS TECH	W	47-46
	BLOOMFIELD	L	45-61
	PRATT	W	87-76
	NEWARK STATE	L	58-63
1/16	at Trenton State	L	58-74
	at Hunter	L	55-73
	FDU-MADISON	L	57-59
	at Salem State	L	69-95
	at Bentley	L	56-75
	at Paterson State	L	92-113
	BROOKLYN POLYTECHNIC	W	87-80
	at Monmouth	L	79-115
	JERSEY CITY STATE	L	61-89
	DREW	W	90-61
	at Bloomfield	L	69-78
Coach: L	ou Torciocollo		
	<b>1971-72 (4-16)</b> UPSALA	L	60-110
	PRATT	L	74-76
	at Stevens Tech	L	72-91
	MONTCLAIR STATE	L	69-107
		L	56-64
	at Rutgers-Newark DREW	W	77-66
	STEVENS TECH	L	54-71
	at Newark State	L	58-66
	TRENTON STATE	L	58-00 71-88
	HUNTER	L	71-88 65-73
	at Southeastern	W	100-62
	at DC Teachers	VV L	100-62 69-87
	at DUI Madican	L	09-87

at FDU-Madison

NY MARITIME

MONMOUTH

at Bloomfield

BABSON

at Drew

W 90-76

W 74-72

L 44-74

L 66-67 at William Paterson

at Jersey City State

1372-73 (4-10)					
	at Montclair State	L	48-99		
11/16	RUTGERS-NEWARK	L	57-60		
12/18	STEVENS TECH	L	66-79		
	BLOOMFIELD	L	43-58		
1/6	NEWARK STATE	L	65-75		
	at Trenton State	L	53-83		
1/20	at Hunter	L	81-104		
1/24	BROOKLYN POLYTECHNIC	W	73-57		
1/27	FDU-MADISON	L	73-85		
1/30	at William Paterson	L	68-92		
2/2	at Quinnipiac	L	72-94		
2/3	at Babson	L	78-87		
2/10	at Monmouth	L	63-120		
2/16	at NY Maritime	W	83-67		
2/17	JERSEY CITY STATE	L	49-83		
2/19	DREW	L	71-72		
2/23	at Pratt	W	66-56		
3/3	at Bloomfield	L	55-72		
Coach: Rem Becker					
	1973-74 (4-16)				
Coach: R	Coach: Rem Becker				

1972-73 (4-16)

1974-75 (5-10)

First year NCAA Coach: Rem Becker

Б

#### 1975-76 (3-17) - Lilvo Dolut 14/

07.04

Brooklyn Polytechnic VV 8	
Stevens Tech L 5	7-86



**Vlad Shustov** 

67-96

79-92

76-114

73-97

L

L

W 70-45

L 85-87

L

L

W 81-70

L 61-96

NEWARK STATE

at Newark State

TRENTON STATE

PRATT



Rutgers-Camden	L	67-87
Rutgers-Newark	L	58-62
Yeshiva	L	61-78
Pratt	W	63-58
Stevens Tech	L	59-77
Worcester State	L	49-97
MIT	L	63-92
FDU-Madison	L	69-104
Plymouth State	L	58-68
Pratt	L	60-77
Mercy	W (ot)	101-90
Dominican (NY)	L	57-73
Jersey City State	L	52-86
NY Maritime	L	53-57
Drew	L (2 ot)	50-63
Connecticut College	L	75-77
Bloomfield	L	64-82
* Independent Athletic Conference (0-4)		
Coach: Rem Becker		

1976-77 (5-18)		
STEVENS TECH	W	65-63
BLOOMFIELD	L	64-79
POLYTECHNIC	W	105-73
RUTGERS-NEWARK	W	67-64
at John Jay	L	62-90
KEAN	L	71-91
at Yeshiva	L	86-88
DOMINICAN (NY)	W	80-71
at Pratt	L	80-102
at Dominican (NY)	L	67-77
at Drew	L	76-101
at MIT	W	53-50

	FDU-MADISON	L	76-84
	at USMMA	L	63-98
	at Coast Guard	L	63-81
	at Connecticut College	L	57-69
	at Jersey City State	L	44-70
	at Stevens	L	69-72
	at NY Maritime	L	75-82
	at Concordia (NY)	L	69-66
	at Pratt	L	87-96
	MERCY	L	79-129
	at Bloomfield	L	51-89
: Ji	m Rake		

### 1977-78 (4-21)

L 42-105

Stony Brook

	1978-79 (5-17)				
12/8	at Connecticut College	L	69-95		
12/9	at Coast Guard	L	26-58		
12/13	KEAN	L	51-87		
12/16	Yeshiva	L	57-67		
1/6	at FDU-Madison	L	72-88		
1/8	DREW	L	64-95		
1/15	at Ramapo	L	67-80		
1/20	Rutgers-Newark	L	76-109		
1/27	at Bloomfield	L	63-81		
1/31	STATEN ISLAND	W	57-53		
2/3	at Jersey City State	L	70-114		
2/5	NYIT	W	54-50		
2/9	at NY Maritime	L	60-77		
2/10	at Stevens Tech	L	71-98		
2/17	at Drew	L	63-94		
2/23	at Penn State-Capitol	L	51-61		
		W			
2/26	at Dominican (NY)	L	97-110		
2/28	YESHIVA	W	95-67		
	Concordia (NY)	L	74-78		
Coach: J	Coach: Jim Rake				

### 1979-80 (20-7)

	St. Joseph's (NY)	W	92-57
12/1	POLYTECHNIC	W (ot)	39-36
12/4	at Northeastern Bible	W	73-40
12/7	Washington (MD)	L	65-74
	Hunter	L^	45-46
12/12	at Kean	W (ot)	84-74
12/13	SARAH LAWRENCE	W	90-40
12/15	Dominican (NY)	W	61-58
	St. Joseph's (NY)	W	95-31
12/22	PHILADELPHIA BIBLE	W	78-48
1/5	Yeshiva	W	84-63
1/7	at Drew	L	60-65
	Ramapo	W	63-57
1/16	CONN. COLLEGE	W	88-56
1/19	Rutgers-Newark	L	44-50
1/22	FDU-MADISON	W (2ot)	76-74
1/26	at Stevens Tech	W	56-49
2/2	BLOOMFIELD	W	47-44
2/8	NY MARITIME	L	64-70

2/9	STEVENS TECH	W	72-60
2/13	YESHIVA	L	63-70
2/15	at Alvernia	W	61-52
2/16	at United Wesleyan	W	75-56
2/21	DREW	W	54-49
2/23	PENN STCAPITOL	W	75-57
	at Polytechnic	L	60-63
2/29	CONCORDIA (NY)	W	95-68
^ Hunte	r later forced to forfeit		
Coach: Jii	m Catalano		

### 1980-81 (15-8)

11/25	NORTHEASTERN BIBLE	W	74-44
12/1	at Yeshiva	Ŵ	65-44
12/1	POLYTECHNIC	Ŵ	55-38
	Dominican (NY)	Ŵ	94-60
12/13	St. Thomas Aquinas	L	76-91
12/13	LEHMAN	Ŵ	46-45
1/6	at Concordia (NY)	Ŵ	78-68
1/7	at Bloomfield	L	56-65
1/10	DREW	Ŵ	86-60
.,	Ramapo	L	56-65
1/17	RUTGERS-NEWARK	W	60-53
1/24	STEVENS TECH	W	55-42
	FDU-Madison	L	42-44
	at NY Maritime	L	57-65
2/10	YESHIVA	W	68-46
2/14	at Connecticut College	L	55-62
2/17	BLOOMFIELD	W	64-61
2/18	at Polytechnic	L (ot)	52-59
	Stevens	L	59-60
2/23	at Drew	W	65-63
	Cathedral	W	84-43
	at Alvernia	W	68-65
	at Penn State-Capitol	W	58-57
Coach: Ji	m Catalano		
	1981-82 (23-5)		

	Bard	W	85-24
	Concordia (NY)	W	69-65
11/24	NORTHEASTERN BIBLE	W	87-32
11/28	at Trenton State	L	63-74
12/4	at NY Polytechnic	W	72-47
	Cathedral	W	91-62
12/9	Yeshiva	W	60-59
	MIT	W	73-53
	Florida Tech	W (ot)	69-65
1/9	at Drew	L	70-79
	Rutgers-Newark	W	73-64
1/23	at Stevens Tech	W	82-62
1/25	at William Paterson	L	63-78
1/27	at Bloomfield	L	50-65
	Mt. St. Vincent	W	96-63
	at Old Westbury	L	58-64
	Mt. St. Vincent	W	60-51
	Yeshiva	W	62-45
	NY Maritime	W	78-63
	St. Joseph's (NY)	W	88-61
	NY Polytechnic	W	55-28
	Stevens Tech	W	77-63

# Year-by-Year

Drew	W	66-52
FDU-Madison	W	72-65
Drew	W (ot)	79-73
NY Maritime	W	88-72
Baruch@	W	79-67
John Jay@	W	81-63
@ ECAC Tournament		
ECAC D-III NY-Metro Champions		
Coach: Jim Catalano		

### 1982-83 (19-7)

	St. Joseph's (NY)	W	88-59
	York (NY)	W	60-53
	Trenton State	W	58-54
	Kean	L	71-81
	NY Polytechnic	W	68-53
	Yeshiva	W	91-60
	Mount St. Vincent	W	65-50
	Illinois Tech	W	76-70
	Binghamton	W	74-72
	FDU-Madison	L	72-78
	Rutgers-Newark	W	86-68
	Upsala	L	72-82
	Stevens	W	91-68
	William Paterson	L	70-73
	Bloomfield	L	66-77
	Drew	W	83-66
3/2	at NY Maritime	W	63-62
	Staten Island@	L	
@ ECAC Tournament			

Coach: Jim Catalano

1983-84 (12-12)		
BARUCH	W	79-70
VASSAR	W	92-58
vs. Rose-Hulman	L	62-77
vs. RIT	W	85-74
at Illinois Tech	L	77-94
YESHIVA	W	94-57
vs. Trenton State	L	58-64
vs. Upsala	L	59-71
vs. Kutztown	L	77-85
FDU-MADISON	W	67-63
at Rutgers-Newark	W	71-63
UPSALA	L	69-91
at Stevens Tech *	W	76-66
at William Paterson	L	63-86
at Bloomfield	W	55-53
POLYTECHNIC *	W	82-47
at Drew *	L	77-85
at Old Westbury	L	50-75
at Yeshiva *	W	62-50
NY MARITIME *	W	76-52
at St. Thomas Aquinas	L	67-91
at Kean	L (ot)	75-76
STEVENS TECH *	W	67-56
DREW *	L	56-60
* Independent Athletic Conference (5-2)		
Coach: Jim Catalano		



Ky Howard

### 1984-85 (22-7)

	1984-85 (22-7)		
11/27	MT. ST. VINCENT	W	103-75
	vs. Fitchburg State	W	83-68
	vs. NY Maritime	W	66-50
12/6	TRENTON STATE	L	64-66
12/8	NY MARITIME	W	91-70
12/12	at Yeshiva	W	91-61
12/28	vs. Montclair State	W	75-73
12/29	at Upsala	L	84-92
1/4	NY POLYTECHNIC	W	90-45
	at FDU-Madison	W	77-59
1/11	NORWICH	W	
1/12	RUTGERS-NEWARK	W	118-79
1/19	STEVENS TECH	W	83-66
1/21	WILLIAM PATERSON	L	67-70
1/23	BLOOMFIELD	L	66-70
1/26	at Polytechnic	W	94-65
1/31	OLD WESTBURY	W	69-63
2/2	at Upsala	L	81-90
2/6	YESHIVA	W	102-76
2/8	at NY Maritime	W	75-61
2/9	VASSAR	W	96-62
2/11	at St. Thomas Aquinas	L	62-96
	Kean	W	103-84
2/16	at Stevens Tech	L	60-67
2/20	at Drew	W	68-66
2/27	at Stevens Tech	W	89-68
3/2	JERSEY CITY ST@	W	89-84
3/6	LEHMAN@	W	57-55
3/9	US Merchant Marine @	W	70-68
	endent Athletic Conference (8-1)		
@ ECA	C Tournament		

ECAC D-III NY-Metro Champion Coach: Jim Catalano

### 1985-86 (16-10)

@ ECAC Tournament Coach: Jim Catalano

#### 1986-87 (23-4)

11/21	ROBERTS WESLEYAN	Ĺ	78-79
	CCNY	W	108-67
12/1	at Queens (NY)	L	68-80
12/3	MT. ST. VINCENT	W	130-51
	NY MARITIME *	W	120-69
	RAMAPO	W	112-84
12/10	at Yeshiva *	W	90-77
	at Polytechnic *	W	109-54
1/5	at Rutgers-Camden	W	74-65
1/7	KEAN	W	85-68
1/13	at Nyack	W	90-77
1/14	TRENTON STATE	L	73-81
1/17	STEVENS TECH *	W	110-62
	NY POLYTECHNIC *	W	108-54
1/26	at SUNY-Purchase	W	139-30
1/28	at Drew	W	88-54
	at Western Connecticut *	W	83-74
2/2	EAST STROUDSBURG	W	90-88
2/4	YESHIVA *	W	85-52
	VASSAR	W	74-51
2/9	US Merchant Marine	W	73-55
	at Stevens Tech *	W	88-52
	at NY Maritime *	W	94-53
	WESTERN CONNECTICUT *	W	93-77
	MT. ST. MARY'S (NY)	W	74-55
	LEHMAN@	W	61-55
3/11	OLD WESTBURY@	L	55-61
* IAC (	10-0)		
@ ECA	C Tournament		

Coach: Jim Catalano

#### 1987-88 (22-7)

11/30	at Ramapo	W	85-80
12/2	DREW	W	73-63
12/5	at NY Maritime *	W	103-61
12/9	at Yeshiva *	W	75-68
12/23	at John Jay	W	107-80
12/28	at Saint Peter's	L	60-84
12/29	WPI	W	91-78
12/30	FDU-MADISON	L	78-87
1/4	RUTGERS-CAMDEN	L	82-85
1/6	at Kean	L	78-80
1/11	at Webber	W	98-88
1/13	at Trenton State	L	86-111
1/16	at Stevens Tech *	W	93-68
1/18	WILLIAM PATERSON	W	75-70
1/20	POLYTECHNIC *	W	87-57
1/27	PRATT *	W	96-51
1/30	WESTERN CONNECTICUT *	W (ot)	87-74
2/1	at East Stroudsburg	L	69-81
2/3	YESHIVA *	W	74-71
2/6	at Vassar	W	74-65

2/8 USMMA
2/10 at Polytechnic \*
2/13 STEVENS TECH \*
2/15 NY MARITIME \*
2/20 at Western Connecticut \*
2/23 NYACK HUNTER@ at FDU-Madison@ at Jersey City State@
\* IAC (9-1)
@ ECAC Tournament

### ECAC D-III Metro Champions

Coach: Jim Catalano

### 1988-89 (23-6)

W 100-84

W 100-55

W 72-51

W 82-55

L 75-86

W 101-68

W 96-81

W 92-75

W 103-93

	1988-89 (23-6)				
11/18	vs. Albany Pharmacy	W	96-49		
11/19	at Hunter	W	83-70		
11/23	at Rutgers-Camden	W	81-71		
11/26	DAEMEN	W	88-75		
11/28	RAMAPO	W	87-83		
12/1	at Polytechnic *	W	106-43		
12/3	at NY Maritime *	W	91-63		
12/7	YESHIVA *	W	95-52		
12/21	TRENTON STATE	L	76-96		
12/30	JOHN JAY	W	88-60		
1/4	KEAN	W	83-81		
1/7	MONTCLAIR STATE	L	79-81		
1/10	at Inter-American	W	94-75		
1/14	STEVENS TECH *	W	114-33		
1/18	at Southampton	W	87-86		
1/26	at Yeshiva *	W	79-62		
1/28	at Western Connecticut *	L	67-80		
2/1	at Drew	W	88-73		
2/6	at USMMA	W	83-70		
2/10	at York (NY)	W	107-78		
2/11	at Stevens Tech *	W	124-64		
2/13	at NY Maritime *	W	108-72		
2/15	VASSAR	W	113-62		
2/18	WESTERN CONNECTICUT *	L	82-84		
2/20	POLYTECHNIC *	W	121-57		
2/23	at Stony Brook	L	69-75		
	Mt. St. Vincent@	W	87-78		
	Stony Brook@	W	88-79		
	Kean @	L	97-116		
* IAC (8					
@ ECA	@ ECAC Tournament				
Coach: J	Coach: Jim Catalano				

1989-90	(18-10)

11/22	RUTGERS-CAMDEN	W	92-71
11/29	DREW	W	75-71
12/2	NY MARITIME *	W	110-76
12/6	at Yeshiva *	W	75-74
12/8	vs. Medgar Evers	W	85-78
12/9	at Utica Tech	L	70-86
12/11	STONY BROOK \$	L	82-88
12/13	LIU-SOUTHAMPTON	W	92-77
12/22	BLOOMFIELD	W	89-58
12/23	FDU-MADISON	L	62-67
1/3	LEHMAN	W	90-49

1/15	at Kean	L
1/18	at Stevens Tech	W
1/25	YESHIVA *	W
1/27	STATEN ISLAND \$	W
1/29	POLYTECHNIC *	W
1/31	at Mt. St. Vincent *	L
2/2	at York (NY)	W
2/6	at USMMA \$	L
2/10	STEVENS TECH *	W
	Hunter \$	L
2/13	at NY Maritime *	W
2/17	WESTERN CONNECTICUT *	L
	Polytechnic *	W
	Mt. St. Vincent *	W
	at Western Connecticut *	L
	Upsala@	W
	Stony Brook@	L
* IAC (	9-3)	
\$ Skyliı	ne (1-3)	
@ ECA	C Tournament	
Coach: .	lim Catalano	
	1990-91 (25-5)	
12/1	at NY Maritime *	W
12/3	YESHIVA *	W

12/1	at NT Mantine	V V
12/3	YESHIVA *	W
12/5	at Manhattanville \$	W
12/8	UTICA TECH	W
12/11	STONY BROOK \$	L
12/13	HUNTER \$	W
12/27	vs. American (PR?)	W
1/4	vs. Catholic	W
1/5	at York (NY)	W
1/10	POLYTECHNIC *	W
1/12	at Hunter \$	L
1/14	STATEN ISLAND \$	W
1/17	STEVENS TECH *	W

100 100	1/22		14/	70 22
100-120	1/22	USMMA \$	W	79-33
79-67	1/26	at Staten Island \$	W	92-72
99-63	1/29	at Yeshiva *	W	79-65
92-60	2/1	CENTENARY (NJ)	W	115-74
109-60	2/2	DREW	W	83-64
77-81	2/4	MANHATTANVILLE \$	W	84-69
103-70	2/6	at USMMA \$	W	82-47
68-75	2/8	MT. ST. VINCENT *	W	92-60
115-52	2/12	NY MARITIME *	W	139-93
71-98	2/15	at Polytechnic *	W	119-70
119-83	2/16	at Western Connecticut *	L	72-83
81-84	2/18	at Stevens Tech *	W	101-75
84-76	2/20	at Stony Brook	L	79-92
106-88	2/21	POLYTECHNIC +	W	115-65
56-97	2/22	MT. ST. VINCENT +	W	106-69
93-92	2/23	WESTERN CONNECTICUT +	W	82-74
72-85	2/28	GLASSBORO ST @	L	80-88
	* IAC (	(9-1)		
	\$ Skyli	ne (6-2)		
		Tournament		
	@ NCA	AA Tournament		
	NCAA	First Round		
		Jim Catalano		
119-79	couch.			
75-52		1991-92 (24-6)		
15 52		1551-52 (24-0)		

	1991-92 (24-6)		
11/26	PRATT	W	137-68
11/30	STATEN ISLAND \$	W	98-87
12/2	at Yeshiva *	W	81-67
12/4	MANHATTANVILLE \$	W	102-75
12/6	vs. Centenary	W	116-95
12/7	vs. Upsala	W	97-79
12/10	STONY BROOK \$	W	91-75
12/12	at Hunter \$	L	84-92
12/30	at Florida Tech	L	78-93
1/4	YESHIVA *	W	86-76
1/11	HUNTER \$	L	78-87
12/10 12/12 12/30 1/4	STONY BROOK \$ at Hunter \$ at Florida Tech YESHIVA *	W L L	91-7 84-9 78-9 86-7



78-77

89-76

78-81

99-86

102-98

83-68

83-71

124-55

86-96

115-88

124-74

# Year-by-Year

1/13	at Staten Island \$	W	118-109			
1/16	at Stevens Tech *	W	91-73			
1/18	NY MARITIME *	W	118-53			
1/21	at USMMA \$	W	79-63			
1/25	at Polytechnic *	W	123-83			
1/27	USMMA \$	W	71-61			
1/31	YORK (NY)	W	100-70			
2/3	at Manhattanville \$	L	72-73			
2/7	at Mt. St. Vincent *	W	104-89			
2/8	POLYTECHNIC *	W	110-85			
2/10	ADELPHI	W	72-65			
2/13	at Stony Brook \$	L	65-88			
2/15	BARD *	W	118-63			
2/17	STEVENS TECH *	W	109-79			
2/20	NY Maritime +	W	87-70			
2/22	Mt. St. Vincent +	W	96-72			
3/7	John Jay@	W	106-84			
3/11	FDU-Madison@	W	79-76			
3/14	Glassboro State@	L	84-91			
* IAC (	9-0)					
\$ Skyline (6-4)						
+ IAC Tournament						
@ ECAC Tournament						
Caashi lim Catalana						

W 83-52

104-56

104-72

69-80

85-80

96-55

94-78

109-85

115-43

73-78

W 67-60

W 123-95

W 123-67

W 82-62

W 99-54

W 92-59

W 106-50

W 90-63

W 71-50

L 70-83

W 91-74

W

W

L

W 94-55

W 78-73

W 81-67

W

W

W

W

W

W 84-43

L

L 67-75

Coach: Jim Catalano

	1992-93 (22-4)
11/30	YESHIVA *
12/2	at Manhattanville \$
12/5	STEVENS TECH *
12/7	STATEN ISLAND \$
12/9	at Stony Brook \$
12/11	vs. Lycoming
12/12	at Western Maryland
1/7	AMERICAN (PR)
1/9	HUNTER \$
1/17	at NY Maritime *
1/19	at USMMA \$
1/21	at Staten Island \$
1/23	POLYTECHNIC *
1/25	USMMA *
1/27	at Adelphi
1/30	at Hunter \$
2/2	MANHATTANVILLE \$
2/5	MT. ST. VINCENT *
2/7	at Polytechnic *
2/11	STONY BROOK \$
2/15	at Stevens Tech *
2/18	at Yeshiva *
2/20	at Bard *
2/23	vs. Stevens Tech +
2/25	vs. Yeshiva +
3/6	Hunter@
* IAC (9	
\$ Skylin	
	ournament
	A Tournament
NCAA S	econd Round
Coach: Ji	m Catalano



1 1	the of Annual Section of the
	1993-94 (23-4)
12/4	vs. Wesley (DE)
12/5	at York (PA)
12/10	at USMMA \$
1/3	YORK (NY)
1/5	USMMA \$
1/7	vs. Clarkson
1/8	at Wilkes
1/13	at Hunter \$
1/15	at Stevens Tech *
1/22	at Polytechnic*
1/25	at Yeshiva *
1/29	HUNTER \$
2/1	MANHATTANVILLE \$
2/3	at Staten Island \$
2/5	at Mt. St. Vincent \$
2/7	POLYTECHNIC \$
2/10	at Stony Brook \$
2/14	STEVENS TECH *
2/16	NY MARITIME *
2/18	at Manhattanville \$
2/19	BARD *
2/20	YESHIVA *
	YESHIVA +
	STONY BROOK \$
2/28	
3/5	
3/7	NY MARITIME +
* IAC (8	
\$ Skylin	
	ournament
	A Tournament
	irst Round
Coach: Ji	m Catalano

			1001 00 (10 1)		
W	93-72	11/18	vs. Goucher	W	88-75
L	56-67	11/19	vs. Elmira	W	87-77
W	65-58	11/22	at Yeshiva*	W	96-58
W	89-62	11/29	MT. ST. MARY (NY) \$	W	102-60
W	76-57	12/12	STATEN ISLAND \$	W	79-74
W	77-57	12/28	at St. Thomas (FL)	W	82-75
L	60-74	1/2	at Staten Island \$	L	76-79
L	77-92	1/4	USMMA \$	W	114-61
W	87-49	1/13	HAVERFORD	W	105-83
W	113-68	1/15	at Stevens Tech *	W	98-69
W	95-55	1/17	at Bard *	W	103-62
W	84-62	1/19	STEVENS TECH *	W	126-79
W	96-64	1/21	POLYTECHNIC *	W	100-47
W	77-66	1/23	MT. ST. VINCENT	W	72-58
W	94-72	1/28	at Hunter \$	W	74-62
W	96-54	1/31	at Manhattanville \$	W	99-56
W	66-61	2/1	vs. Yeshiva *	W	75-55
W	74-52	2/7	at Polytechnic *	W	107-58
W	76-63	2/11	USMMA \$	W	83-77
W	69-60	2/13	HUNTER \$	W	86-61
W	112-47	2/15	at NY Maritime *	W	74-73
W	61-44	2/17	MANHATTANVILLE \$	W	92-59
W	75-55	2/19	at Mt. St. Mary (NY) \$	W	104-71
W	72-54	2/21	vs. NY Maritime +	W	88-63
W	92-67	2/23	at Mt. St. Vincent +	W	86-77
L	69-74	2/26	SOUTHERN VERMONT	W	98-79
W	81-58	3/2	YORK (NY)@	W	87-70
		3/4	JERSEY CITY STATE@	W	97-86
		3/10	HAMILTON@	W	96-86
		3/11	ROWAN@	L	87-101
		* IAC (	8-0)		
		\$ Skylir	ne (9-1)		
		+ IAC T	ournament		
		@ NCA	A D-III Tournament		
		NCAA I	Elite Eight		
		Coach: J	im Catalano		

1994-95 (28-2)

#### 1995-96 (17-10)

11/17 vs. Daemen

96-108

127-40

75-86

73-88

80-88

78-73

78-67

91-52

68-84

80-81

81-78

91-64

82-86

94-90

98-70

82-93

72-68

81-69

85-62

87-76

74-64

88-105

W 137-37

70-68

69-54 75-38

63-78

46-78

63-62

86-78

57-97

103-64

60-44

54-73

68-58

72-41

57-60

85-61

64-43

56-50

81-60

88-24

83-85

72-78

66-50

62-67

1/30

2/3

at St. Rose \*

at Concordia (NY) \*

W 57-52

L 89-91

W 93-83 W

L

W 95-93 91-101

L

L W 71-57

W 77-55

L

L

W

W

W

L

L

W

W

W

W

L W

W

W

W

W

L

	tor b definent
11/18	vs. Lehman
11/21	BARD *
11/28	MT. ST. MARY (NY) \$
11/30	at Centenary (NJ) \$
12/2	STATEN ISLAND
12/4	at Yeshiva *
12/9	at Polytechnic *
12/29	at Occidental
12/30	vs. LaVerne
1/3	MT. ST. VINCENT *\$
1/13	STEVENS *
	CENTENARY \$
1/20	at USMMA \$
1/22	at Mt. St. Vincent *\$
1/26	at Hunter
1/29	YESHIVA *
1/31	at Manhattanville \$
2/3	at Stevens *
2/6	POLYTECHNIC *
2/7	at Mt. St. Mary (NY) \$
2/10	USMMA \$
2/14	NY MARITIME *
2/17	MANHATTANVILLE \$
	at Stevens+
	vs. Mt. St. Vincent+
	vs NYU@
* IAC (9	
\$ Skyline	
	ournament at Stevens
	A Tournament
NCAA Fi	irst Round
Coach: Jir	m Catalano
	1996-97 (18-9)
11/22	UCONN-STAMFORD
11/23	CONCORDIA (NY)
11/26	YESHIVA

CONCORDIA (NY)	W
YESHIVA	W
ST. JOSEPH'S (LI)	W
MT. ST. MARY (NY) *	L
at Staten Island	L
NY MARITIME *	W
at Patten	W
at Holy Names	L
at Mt. St. Vincent *	W
MANHATTANVILLE *	W
at USMMA *	L
POLYTECHNIC	W
at St. Joseph's (LI)	W
at Mt. St. Vincent *	L
HUNTER	W
at Yeshiva	W
at Polytechnic	W
USMMA *	W
BARD	W
at Mt. St. Mary (NY) *	L
at Manhattanville *	L
at NY Maritime *	W
MOLLOY	L
	YESHIVA ST. JOSEPH'S (LI) MT. ST. MARY (NY) * at Staten Island NY MARITIME * at Patten at Holy Names at Mt. St. Vincent * MANHATTANVILLE * at USMMA * POLYTECHNIC at St. Joseph's (LI) at Mt. St. Vincent * HUNTER at Yeshiva at Polytechnic USMMA * BARD at Mt. St. Mary (NY) * at Manhattanville * at NY Maritime *

2/26	at Yeshiva	W	61-55
2/27	JOHN JAY	W	80-71
3/1 * Chulin	at Staten Island@	L	62-65
	ie (5-5) C Tournament		
	im Catalano		
11/14	<b>1997-1998 (12-</b> at WVA Wesleyan	15) L	73-90
11/15	vs. Glenville State	L	62-70
11/19	at Concordia (NY) *	Ŵ	86-82
11/22	at St. Rose *	L	68-87
12/3	DOWLING *	L	59-71
12/6	at Mercy (NY) *	L	71-79
12/10	at Adelphi *	L	59-74
12/13	LIU SOUTHAMPTON *	W	94-83
1/3	at UC Riverside	W	65-60
1/7	at Cal Maritime	W	73-53
1/10	at Dowling*	L	78-81
1/14	QUEENS (NY) *	L	90-92
1/17	PHILADELPHIA TEXTILE *	L	49-78
1/19	at C.W. Post *	L	65-72
1/21 1/24	at Molloy * MERCY *	L	73-80 76-68
1/24	at Queens (NY) *	Ŵ	71-69
1/31	MOLLOY *	Ŵ	72-65
2/2	NEW YORK TECH *	W	
2/4	at Philadelphia Textile *	L	64-83
2/7	CONCORDIA (NY) *	W	91-71
2/9	C.W. POST *	W	66-65
2/13	at LIU Southampton *	W	98-93
2/14	at New York Tech *	W	86-71
2/18	ADELPHI *	L	46-64
2/21	ST. ROSE *	L	69-79
2/24	at St. Rose+	L	68-79
	York Collegiate Athletic Confere ar Division II	ence (10-12	<u>/</u> )
,	im Catalano		
	1998-99 (17-1)	2)	
11/14	DIST. OF COLUMBIA	W	73-67
11/15	UMASS LOWELL	W	57-54
11/18	at Columbia	L	58-69
12/2	ADELPHI *	W	60-54
12/5	MOLLOY *	W	75-70
12/9	at Philadelphia Textile *	L	59-61
12/12	ST. ROSE *		74-86
12/29	at Florida Southern	L	87-91
1/2	DOWLING *	L	72-77
1/4 1/6	CONCORDIA (NY) * at Southampton *	W W (ot)	118-74 94-91
1/9	at NYIT *	W (01)	73-65
1/13	QUEENS (NY) *	Ŵ	70-62
1/16	at Mercy *	Ŵ	
1/18	CW POST *	Ŵ	70-47
1/20	at Adelphi *	L	64-76
1/23	at Molloy *	L	73-83
1/27	PHILADELPHIA TEXTILE*	L (ot)	67-69
1/20	at St. Doco *	14/	67 60

2/6	Southampton *	W	82-59		
2/8	at Dowling *	L	75-82		
2/10	NYIT *	W	59-54		
2/13	at Queens (NY) *	L	72-85		
2/17	MERCY *	W	68-51		
2/20	at CW Post *	W (ot)	70-69		
2/23	QUEENS (NY) +	W (ot)	73-71		
2/25	at St. Rose+	L	69-89		
3/6	NYIT@	W	63-62		
3/7	MERRIMACK@	L	82-96		
* New Y	ork Collegiate Athletic Conference	(13-9)			
+ NYCA	C Tournament				
@ ECAC Tournament					
Coach: Jir	n Catalano				

#### 1999-2000 (15-12)

11/27	PUERTO RICO	W	87-67
12/1	at NYIT *	L	72-82
12/3	at Nyack	W	94-83
12/4	vs. Roberts Wesleyan	L	83-98
12/8	PHILADELPHIA *	W	85-78
12/11	at Queens (NY) *	L	70-73
12/19	ST. ROSE *	W	91-87
12/21	ADELPHI *	W	80-70
12/28	at Eckerd	L	67-78
12/30	at Tampa	L	75-94
1/3	at Southampton *	W	96-90
1/5	MOLLOY *	L	57-65
1/8	at Mercy *	L	71-88
1/12	DOWLING *	W	73-70
1/15	at CW Post *	W	90-80
1/17	CONCORDIA (NY)*	W	78-66
1/19	at Adelphi *	L	74-77
1/22	NYIT *	L	56-60
1/26	at Philadelphia *	L	86-93
1/29	QUEENS (NY) *	W	72-63
2/2	SOUTHAMPTON *	L	66-78
2/5	at Molloy *	W	75-68
2/9	MERCY (NY) *	W	92-77
2/12	at Dowling *	W	97-81
2/16	CW POST *	W	76-70
2/20	at Concordia (NY) *	W	102-69
2/26	at St. Rose *	L	70-77
* New Y	ork Collegiate Athletic Conference (	(13-9)	
Coach: Jii	m Catalano		

#### 2000-01 (13-15)

11/18	ST. ANSELM	L	66-86
11/21	DOMINICAN (NY) *	L	61-64
11/29	at Goldey-Beacom *	W	86-85
12/2	vs. Maine-Machias	W	101-87
12/3	at Husson	W	77-74
12/6	at Nyack *	W	80-69
12/9	BOWIE STATE	W	91-78
12/15	HOLY FAMILY *	W	90-69
12/19	BLOOMFIELD *	L	78-87
12/29	at Rollins	L	58-79
12/30	vs. Montevallo	W (ot)	93-91
1/9	at USP *	L	78-81
1/11	at Teikyo Post*	L	71-78

# Year-by-Year

1/13	at Felician *	L^	55-94	
1/17	at Dominican (NY) *	L	75-84	
1/20	at Bowie State	L	52-68	
1/23	at Bloomfield *	L	72-80	
1/25	at Wilmington (DE) *	W	81-69	
1/27	USP *	W	65-42	
1/30	CALDWELL*	L	48-52	
2/3	GOLDEY-BEACOM *	W	75-58	
2/6	TEIKYO POST *	L	55-79	
2/7	NYACK *	W	81-65	
2/10	FELICIAN *	W	72-62	
2/12	at Caldwell *	L	46-63	
2/14	WILMINGTON (DE) *	W	70-67	
2/17	at Holy Family *	L	53-65	
3/10	vs. St. Rose@	L	58-62	
* Central Atlantic Collegiate Conference (10-10)				
∧ Felician later forced to forfeit				

^ Felician later forced to forfeit@ ECAC Tournament

Coach: Jim Catalano

# 2001-02 (14-13) 11/16 EAST STROUDSBURG L (2 °J °J °75 11/18 at St. Anselm L 47-69 11/27 NYACK\* W 79-74 12/1 at Wilmington (DE) \*^ L 60-71 12/5 DOMINICAN (NY) \* L 54-56

12/5	DOMINICAN (NY) *	L	54-56
12/7	vs. Pitt-Johnstown	L	62-63
12/8	vs. East Stroudsburg	L	49-63
12/10	at Felician *	W	77-74
12/13	at Caldwell *	L	56-57
12/22	USP *	W	65-59
12/29	at Nova Southeastern	W	70-65
12/30	at Barry	L	70-88



Rob Ukawuba

1/3	TEIKYO POST *	L	71-73		
1/5	at Holy Family *	L	52-74		
1/8	at Bloomfield *	W	61-57		
1/10	at Dominican *	W (ot)	) 75-67		
1/15	FELICIAN *	W	76-70		
1/23	at Nyack *	W	61-51		
1/26	CALDWELL*	L	60-63		
1/31	at Goldey-Beacom *	W	77-57		
2/2	HOLY FAMILY *	W	74-72		
2/5	at Teikyo Post *	W	81-77		
2/9	GOLDEY-BEACOM *	W	84-80		
2/12	at USP *	W	76-53		
2/14	BLOOMFIELD *	L	61-64		
2/16	WILMINGTON (DE) *	W	87-77		
2/23	at Shaw	L	71-87		
^ Wiln	^ Wilmington later forced to forfeit				
* Central Atlantic Collegiate Conference (14-6, 2nd/11)					
Coach:	Jim Casciano				

### 2002-03 (18-11)

2002-03 (18-11)					
11/22	vs. Stonehill	W	70-64		
11/23	at Mansfield	L (ot)	77-84		
12/2	NYACK*	W	83-71		
12/4	at Wilmington (DE) *	W	88-62		
12/7	at Dominican (NY) *	W	78-75		
12/10	SHAW	L (ot)	72-84		
12/14	MANSFIELD	L	59-68		
12/28	vs. Queens (NY)	L	42-56		
12/29	vs. Daemen	L (ot)	76-81		
1/5	USP *	W	75-69		
1/7	at Caldwell *	L	46-53		
1/9	TEIKYO POST *	W	83-69		
1/14	at Bloomfield *	W	78-75		
1/16	DOMINICAN (NY)*	W	71-61		
1/18	at Holy Family *	L	61-79		
1/21	FELICIAN *	W	75-70		
1/25	GOLDEY-BEACOM *	W	91-68		
1/28	at Nyack *	W	91-66		
2/1	CALDWELL *	W	59-50		
2/3	at Felician *	W	81-73		
2/5	at Teikyo Post *	L	65-68		
2/8	at Holy Family *	W	61-60		
2/11	at USP *	L	72-74		
2/13	at Goldey-Beacom *	W	73-64		
2/15	BLOOMFIELD *	W	98-64		
2/19	at West Chester	W	79-76		
2/22	WILMINGTON (DE) *	W	105-77		
2/27	vs. Felician +	L	68-74		
3/15	at Mansfield^	L	73-83		
* Central Atlantic Collegiate Conference (16-4, 1st/11)					
+ CACC	Tournament at Caldwell				
^ ECAC	Tournament				
Coach: Jim Casciano					
	2003-04 (10-18)				

### 2003-04 (10-18)

50-71 59-91 79-65 83-76 62-68

1/19	AMERICAN INT'L	L
1/21	vs. Queens (NC) &	L
1/22	vs. Goldey-Beacom&	W
1/25	at Nyack *	W
2/3	WILMINGTON (DE) *	L

12/13	at Felician *	L	74-91
12/20	at Philadelphia	L	73-87
1/2	vs. Shaw %	L	63-81
1/3	vs. North Florida %	L	63-73
1/8	TEIKYO POST *	L	83-93
1/13	BLOOMFIELD *	W (ot)	118-115
1/15	at Dominican (NY) *	W (ot)	70-67
1/17	at Holy Family *	W	79-71
1/20	CALDWELL *	L	63-65
1/24	at Goldey-Beacom *	W	73-50
1/27	NYACK *	L	63-65
1/29	at USP *	L	64-66
1/31	at Caldwell *	L	68-78
2/2	DOMINICAN (NY) *	L	67-73
2/4	at Teikyo Post *	L (ot)	91-101
2/7	HOLY FAMILY *	W	86-84
2/10	USP *	W	74-73
2/14	at Bloomfield *	L (ot)	98-100
2/18	WEST CHESTER	L	50-76
2/21	at Wilmington (DE) *	L	66-69
2/24	FELICIAN *	W (ot)	78-70
2/26	GOLDEY-BEACOM *	W	84-70
3/3	at Teikyo Post+	L	69-95
* Centra	al Atlantic Collegiate Conference (9	9-11, 7t	h/11)
&-West	Chester (PA) Trn		
%-Floric	la Gulf Coast Trn (Ft. Myers)		
+ CACC	Tournament		
Coach: Jir	m Casciano		

### 2004-05 (11-17)

11/19	vs. Saint Anselm ^	L	61-83
11/20	at Saint Michael's (VT) ^	L	72-82
11/23	PHILADELPHIA	W (ot)	64-63
11/30	at Felician *	L	53-56
12/2	GOLDEY-BEACOM *	W	77-69
12/4	Holy Family *	W	68-65
12/7	at Post *	W	90-85
12/11	USP *	W	63-57
12/18	BRYANT	L	47-85
12/21	at American International	L	68-84
12/29	at Bryant #	L	39-78
12/30	at Franklin Pierce #	L	57-61
1/5	WILMINGTON (DE) *	W	87-82
1/11	at Caldwell *	L	54-75
1/15	at Bloomfield *	L	78-80
1/18	DOMINICAN (NY) *	W (ot)	76-72
1/20	at Nyack *	L	53-63
1/25	FELICIAN *	L	56-77
1/27	at Goldey-Beacom *	W (ot)	83-80
1/29	at Holy Family *	L	81-84
2/1	POST *	L	66-73
2/5	USP *	W	72-71
2/12	at Wilmington (DE) *	W	69-54
2/15	CALDWELL *	W	62-55
2/19	BLOOMFIELD *	L	69-74
2/22	at Dominican (NY) *	L	69-74
2/25	NYACK *	L	71-79
3/1	at Caldwell\$	L	71-85
* Centra	l Atlantic Collegiate Conference (1	0-10,T	6th/11)
^Clarior	Doc Jacobs Classic at Saint Micha	ael's	



**Emmanuel Tselentakis** 

### #Comfort Suites Holiday Classic at Bryant \$CACC Tournament Coach: Jim Casciano

### 2005-06 (8-19)

11/18	vs. St. Michael's (VT) ^	W (ot)	79-75
11/19	at West Chester ^	L	52-58
11/22	at Molloy	W	74-70
11/29	CALDWELL*	L (ot)	65-71
12/1	Holy Family *	L	52-74
12/3	at Goldey-Beacom *	W	53-51
12/6	at Bloomfield*	L	83-100
12/10	NYACK *	L (ot)	80-85
12/29	at Rollins &	L	57-67
12/30	vs. Mansfield &	W	71-69
1/7	at USP *	L	56-69
1/10	WILMINGTON (DE) *	W	82-69
1/12	at Philadelphia *	L	62-68
1/17	FELICIAN *	W (ot)	87-82
1/19	at Post *	L	64-78
1/21	DOMINICAN (NY) *	L	62-72
1/24	at Wilmington (DE) *	L	75-79
1/26	BLOOMFIELD *	L	75-81
1/28	GOLDEY-BEACOM *	L	49-55
1/31	at Nyack *	W	70-69
2/2	USP *	L	46-60
2/4	at Felician *	L	66-75
2/7	at Dominican (NY) *	L	71-74
2/11	PHILADELPHIA *	L	65-69
2/14	at Holy Family *	L	61-67
2/18	at Caldwell *	L	70-82
2/25	POST *	W	74-68

12/13

12/30

12/31

1/2

1/5

1/12

1/15

RUTGERS

at UCF^

at Navy

at Penn

COLUMBIA

CORNELL

Texas-Pan American^

*CACC (5-17, 12th place) ^ West Chester Tournament at West Chester, PA & Rollins Tournament at Rollins Coach: Jim Casciano					
	2006-07 (5-24)				
11/11	at Manhattan	W	56-55		
11/14	RIDER	Ŵ	63-52		
11/17	at Columbia &	L	60-73		
11/18	vs. Saint Peter's &	L	57-75		
11/27	SIENA	Ľ	40-64		
11/29	at American	L	50-75		
12/1	MAINE	L	58-68		
12/4	LAFAYETTE	L	57-76		
12/6	at Army	L	40-60		
12/11	STONY BROOK	Ĺ	61-65		
12/21	at St. John's	Ĺ	50-68		
12/29		Ĺ	63-75		
12/30	vs. James Madison ^	Ē	66-70		
1/2	NAVY	L (ot)	50-52		
1/7	at Cornell	L (197	58-69		
1/10	LONGWOOD	Ŵ			
1/13	at IPFW	L	65-82		
1/16	at LaSalle	L	59-78		
1/23	at Siena	L	63-87		
2/1	at Utah Valley	L	55-86		
2/3	at Texas-Pan American	L	60-72		
2/8	SOUTH DAKOTA STATE	W	67-62		
2/10	NORTH DAKOTA STATE	L	57-80		
2/17	IPFW	L	47-52		
2/19	at Longwood	W	78-74		
2/24	UTAH VALLEY	L	47-77		
2/26	TEXAS-PAN AMERICAN	L	58-70		
3/1	at North Dakota State	L	52-104		
3/3	at South Dakota State	L	61-71		
First yea	ar of Division I competition				
& Deno	tes 3rd Annual Tyler Ugolyn Colum	bia Cla	ssic, NYC		
^ Deno	tes UCF Holiday Classic, Orlando, F	Ľ			
Coach: Ji	m Casciano				
11/10	2007-08 (0-29)		20.70		
11/10	MANHATTAN	L	28-70		
11/13	at Washington *	L	47-88		
11/14	vs. High Point *	L	53-76		
11/20	VERMONT	L	71-91		
11/24	AMERICAN	L	50-73		
11/26	at Lehigh	L	58-67		
11/28	at Rider	L	58-84		
12/1	at Maine	L	58-86		
12/3	at Lafayette	L	56-81		
12/6	ARMY at Fordham	L	44-55		
12/8	at Fordham	L	44-88		
12/10	at Stony Brook	L	53-62		

1/19	at Chicago State	L	62-79
1/26	TEXAS-PAN AMERICAN	L	42-52
1/29	LOYOLA (MD)	L	54-72
2/2	UTAH VALLEY	L	69-81
2/4	LONGWOOD	L	68-78
2/9	at Texas-Pan American	L	64-90
2/13	at La Salle	L	65-87
2/16	CHICAGO STATE	L	76-86
2/18	at Longwood	L	78-96
2/23	at Utah Valley	L	50-76
*2007	Dick's Sporting Goods NIT Season T	ïp-Off,	Seattle,
WA			

^UCF Holiday Classic, Orlando, FL

### Coach: Jim Casciano

(Note: Casciano took a temporary leave of absence for personal health reasons from November 11 to December 16, a period that included 12 games. Assistant coach Wendell Alexis served as interim coach during those 12 games and was assistant coach in the one game before and 16 games after Casciano's leave of absence).

#### 2008-09 (1-30)

11/15	MANHATTAN	L	32-56
11/17	at Penn State *	L	47-74
11/24	at Towson *	L	48-61
11/28	vs Hartford * (Palestra)	L	38-50
11/29	vs Monmouth * (Palestra)	L	47-55
12/2	STONY BROOK	L	39-60
12/6	at Maryland Eastern Shore	L	42-46
12/8	at St. John's	L	54-82
12/10	SAINT PETER'S	L	38-51
12/20	at Rider	L	49-70
12/23	at Rutgers	L	52-78
12/28	WAGNER	L	58-68
12/31	LEHIGH	L	38-66
1/3	at Vermont	L	47-73
1/7	YALE	L	51-80
1/9	at Columbia	L	50-73
1/14	at Loyola	L	62-70
1/17	PENN	L	40-59
1/21	BRYANT	W	61-51
1/24	at Longwood	L	51-63
1/28	MD EASTERN SHORE	L	67-73
1/31	at Chicago State	L	69-85
2/3	HOUSTON BAPTIST	L	49-65
2/12	UTAH VALLEY	L	40-61
2/14	CHICAGO STATE	L	68-84
2/17	at Bryant	L	46-70
2/21	at Houston Baptist	L	51-70
2/23	at Texas Pan-American	L	53-60
2/28	at Utah Valley	L	39-89
3/3	TEXAS PAN-AMERICAN	L	49-63
3/4	LONGWOOD	L	70-77
* Philly I	Hoop Group Classic games (first two	gam	es at
various o	campus sites-Penn State and Towsor	nnex	t two at
The Pale	stra, University of Pennsylvania)		

Coach: Jim Engles

L

L 61-76

L 55-84

L 68-79

L 52-64

L 33-64

55-66

L 50-82

### 2009-10 (10-21) 11/14 at Manhattan 11/16 ST. JOSEPH'S (NY) 11/21 LAFAYETTE 11/24 WAGNER 11/28 at Stony Brook 11/30 at Seton Hall 12/3 SUNY-COBLESKILL 12/5 VERMONT 12/9 at Saint Peter's 12/19 at Rutgers 12/21 at Virginia 12/28 at Wagner 12/30 NYU-POLY at Lehigh

L 58-70

W 96-54

L 52-69

W 56-51

L 46-60

L 53-93

W 78-40

L 49-88 L 54-65

L 62-71

L 37-68

W 65-56

W 67-31

L 79-86

L 70-75 96-49 60-63 50-69 54-66 65-57 56-72 45-68

> 50-89 82-89 47-72 83-92 73-47 79-60 96-84 81-88

172	accongn	-	15 00
1/5	at Boston College	L	32-89
1/9	at Yale	L	48-79
1/14	at Texas-Pan American *	L	53-66
1/16	at Houston Baptist *	L	62-75
1/23	CHICAGO STATE *	W	66-37
1/30	UTAH VALLEY *	W	71-46
2/6	LONGWOOD	L	55-64
2/11	at North Dakota *	ppd (sno	w)
2/13	at South Dakota *	ppd (sno	w)
2/18	Houston Baptist *	L	58-62
2/20	Texas-Pan American *	W	66-59
2/23	at North Dakota *	L	78-90
2/25	South dakota *	L	58-68
2/28	NORTH DAKOTA *	W	91-73
3/4	Utah Valley *	L	57-65
3/6	at Chicago State *	L	75-81
3/7	at South Dakota *	L	49-83
GREAT V	VEST CONFERENCE TOURNAMI	ENT	
hosted b	y Utah Valley in Orem, UT		
3/10	North Dakota	W	70-57
3/12	Houston Baptist	L	64-74
First yea	r postseason championship elig	ibility in D	ivision I
* Great	West Conference (4-8, T5th, 7)		

Coach: Jim Engles

1/2

### 2010-11 (15-15) 11/13 MANHATTAN

11/15	NYU-POLY	W
11/18	ARMY	L
11/27	at Vermont	L
12/1	at Rutgers	L
12/4	ST. JOSEPH'S (NY)	W
12/8	at Lafayette	L
12/19	at Seton Hall	L
12/22	at Maryland	L
12/28	LONG ISLAND	L
12/30	at St. Francis (NY)	L
1/4	LEHIGH	L
1/8	MARYWOOD	W
1/12	TEXAS-PAN AMERICAN*	W
1/15	HOUSTON BAPTIST*	W
1/18	at Longwood	L

1/22	at Chicago State*	W	86-83
1/24	CITY TECH (NY)	W	80-56
1/29	at Utah Valley	L	58-71
2/1	at Fairleigh Dickinson	W (ot)	
2/5	LONGWOOD	W	65-64
2/10	NORTH DAKOTA*	W	65-49
2/12	SOUTH DAKOTA*	W	76-68
2/17	at Houston Baptist*	W	72-66
2/19	at Texas-Pan American*	W (ot)	65-63
2/24	at South Dakota*	L	84-99
2/26	at North Dakota*	W	59-52
3/3	UTAH VALLEY*	L	56-61
3/5	CHICAGO STATE*	W	78-46
GREAT \	WEST CONFERENCE TOURNAM	ENT	
HOSTED	BY UTAH VALLEY in Orem, UT		
	vs. Houston Baptist	L	70-72
	West Conference (9-3, 2nd)		
	m Engles		
	2044 42 (45 47	•	
11/12	2011-12 (15-17 at Manhattan	) L	48-62
11/14	PENN STATE ABINGTON	W	113-6
11/17		L	58-79
	NYU-POLY	Ŵ	78-28
11/26	ST. FRANCIS (NY)	L	60-79
11/30	at Army	Ŵ	54-53
12/3	at Georgetown	L	44-84
12/5	at Seton Hall	L	44-04
		W	
12/12	( )		78-50
12/22	at Rutgers	L	53-77
12/28	FAIRLEIGH DICKINSON	W	66-53
12/30	at Long Island	L	74-84
1/2	LAFAYETTE	W	78-58
1/7	at Longwood	L	70-85
1/10	at CSU Bakersfield	L	70-71
1/14	SUNY COBLESKILL	W	95-57
1/19	HOUSTON BAPTIST*	W	85-62
1/21	TEXAS-PAN AMERICAN*	W	58-57
1/26	at North Dakota*	L	63-80
1/28	at Utah Valley*	L	58-81
2/1	COLGATE	L	73-76
2/4	at Chicago State*	W	73-64
2/9	UTAH VALLEY*	L (2ot)	
2/11	NORTH DAKOTA*	W	72-57
2/16	at Texas-Pan American*	L	67-75
2/18	at Houston Baptist*	L	68-75
2/22	CSU BAKERSFIELD	L (ot)	70-72
2/25	LONGWOOD	W	94-51
3/3	CHICAGO STATE*	W	58-50
GREAT \	WEST CONFERENCE TOURNAM	ENT	
	by CHICAGO STATE		
HOSTED	vs. Houston Baptist	W	65-64
HOSTED 3/8			
HOSTED 3/8 3/9	vs. Utah Valley	W (ot)	
HOSTED 3/8 3/9 3/10		L	60-75



**Tim Coleman** 

### 2012-13 (16-13)

11/10	at Providence		L	63-64
11/13	EASTERN NAZARENE		W	76-43
11/18	at South Carolina State		L	74-77
11/21	NEW HAMPSHIRE		W	69-67
11/24	SOUTH CAROLINA STATE		W	72-63
11/27	LYNDON STATE (VT)		W	98-42
12/1	at St. John's		L	49-57
12/4	at Seton Hall		L	59-68
12/11	ARMY		W	69-67
12/13	NORTH CAROLINA A&T		L	71-76
12/22	CITY COLLGE NEW YORK		W	71-43
12/28	at Villanova		L	60-70
12/30	ST. FRANCIS BROOKLYN		L	87-89
1/2	at Lafayette		L	66-83
1/5	at Utah Valley		W	57-52
1/12	CHICAGO STATE	W (30	ot) 83	-78
1/14	at Fairleigh Dickinson		W	66-63
1/17	PENN		L	53-54
1/21	at New Orleans	L	(3ot)	94-96
1/26	TEXAS-PAN AMERICAN*		W	64-51
1/30	FISHER (MA)		W	108-69
2/2	at Houston Baptist*		L	57-65
2/6	at Colgate		W	77-58
2/9	at Chicago State*		W	63-58
2/16	UTAH VALLEY*		W	63-55
2/23	NEW ORLEANS		W	84-64
3/2	HOUSTON BAPTIST*		W	69-58
3/9	at Texas-Pan American*		L	59-76
GREAT V	VEST CONFERENCE TOURNAM	IENT		

HOSTE	D BY CHICAGO STATE in Chicago		
3/15	vs. #4 Houston Baptist	L	61-62
*Great	West Conference (6-2, 1st out of 5)		
Great V	Vest Conference regular season title		
Coach: J	lim Engles		
	2013-14 (13-16)		
11/8	at Tulane	1	63-75

11/8	at Tulane	L	63-75
11/12	at UAlbany	L	65-71
11/15	at Army	W	89-85
11/17	at New Hampshire	W	71-63
11/19	at Maine	W	88-82
11/23	LAFAYETTE	W (ot)	91-88
11/26	CENTRAL CONN. STATE	L	71-74
12/1	UAlbany	L	55-66
12/4	MAINE	W	81-72
12/7	UMASS LOWELL	W	55-44
12/10	at Seton Hall	L	55-71
12/12	LIU BROOKLYN	L	93-96
12/21	HOLY CROSS	L	55-74
12/23	at St. Francis Brooklyn	L	65-77
12/28	at Butler	L	48-66
12/30	at Hofstra	L	64-75
1/4	at Saint Francis U (PA)	W	64056
1/13	CCNY	W	99-60
1/16	at North Carolina Central	L	55-71
1/18	at North Carolina A&T	L	82-88
1/25	at Penn	L	74-89
1/27	at Delaware State	W (ot)	65-59
1/29	DUQUESNE	L	64-71
2/3	at UMass Lowell	L	64-73
2/6	WHEELOCK	W	110-46
2/12	MAINE-FORT KENT	W	84-45
2/19	at Maryland Eastern Shore	W	77-76
2/22	FISHER (MA)	W	99-67
2/25	NO. CAROLINA CENTRAL	L	62-81
Coach: Jir	n Engles		

### 2014-15 (21-12)

11/14	at St. John's	L 58-77
11/17	MAINE	W 90-86
11/19	at UAlbany	L 48-65
11/22	UMASS LOWELL	L 61-63
11/24	at Marquette	L 57-62
11/29	at Duquesne	W 84-81
12/3	at UMass Lowell	L 67-71
12/6	at No. 17/16 Michigan	W 72-70
12/9	ST. FRANCIS BROOKLYN	W 68-66
12/12	at Holy Cross	L 66-76
12/14	at LIU Brooklyn	L 49-65
12/20	at Central Connecticut State	W 84-76
12/23	at No. 7 Villanova	L 67-92
12/28	at Lafayette	L 71-76
12/30	SAINT FRANCIS U	W 77-65
1/2	at UMBC	W 70-55
1/7	MARYLAND EASTERN SHORE	W 69-60
1/9	YALE	W 78-71

1/14	ST. JOSEPH'S COLLEGE (NY)	W 79-60
1/17	at Dartmouth	L 53-62
1/19	at Maine	W 65-55
1/25	at South Alabama	W 72-55
2/2	HAMPTON	W 86-67
2/3	DELAWARE STATE	W 69-51
2/7	FISHER (MA)	W 96-70
2/13	UALBANY	L 59-65
2/16	MAINE-FORT-KENT	W 89-55
2/28	SARAH LAWRENCE	W 90-55
3/4	HOWARD	W 71-62
3/16	NEW HAMPSHIRE#	W 84-77
3/23	CLEVELAND STATE#	W 80-77
3/28	CANISIUS#	W 78-73
3/31	at Northern Arizona#	L 61-68
#2015	CollegeInsider.com Tournament (3-1)	
Coach: Ji	m Engles	

# All-Time Varsity Roster (1924-1927; 1934-35;1936-1939; 1967-69; 1978-79 thru 2014-15)

### A

ACCURSO, Joe 00 01 02 ALONSO, Caesar 87 ANDERSON, Jerome 80 81 ANDREWS, Brent 94 ANDREWS, Lance 90 91 92 93

### B

BABER, Sean 96 BACKHUS, Fred 79 BAILEY, Jermaine 93 **BAKANAU 35** BALDYGA, Rich 80 81 82 83 BARKER, Clayton 03 05 06 07 BASTIAN, Quentin 13 BAUER, C. 24 BAULKMAN, M. 81 **BELTAIRE 27** BENN, Ralph 34 BERGEN, Terry 67 BERGMAN, Samuel 34 BIANCO, Mike 94 95 BILALI, Kujtim 79 80 81 82 BLACK, Tory 96 97 98 BOBER, John 68 BOLTON, Donald 38 39 BOND, Will 11 BONNER, Joe 93 BOOTH, Kevin 87 BORMAN, F. 24 BRANNICK, Jim 79 BREMDLAN, J. 25 BRIGUGILO, Al 80 BROWN, Charles 86 87 88 BROYER, Zach 92 BUBET, Wayne 82 83 BUCHANNAN, John 67 BURGAGNI, Nick 91 BURNS, Kevin 02 03 BUSH 25 26 27 **BUTTERFOSS**, Larry 68 BUYDOS, Ralph 62

### C

CABRERA, Rich 91 CAIOLA, Joe 79 80 CAMPOS, Daniel 00 CASALE, Tom 62 CASTLE, Keicy 01 CATALANO, Michael 97 98 99 00 **CHAIMOVITCH 35** CHANCE, Curtis 86 87 CHANCE, Ken 83 84 85 86 90 CHARLES, DeShawn 99 00 CHOMINSKY, Sam 73 COHEN, Ralph 37 COLEMAN, Brian 90 COLEMAN, Tim 14 15 COLEY, Anthony 98 01 CONKLIN, James 62 COWINS, Demond 01 02 03 04 CRAWLEY 27 CRESPO, Jose 96

# CRUSO, James 09

CULLEN, Walter 68

DAMITZ, F. 24 25 DARNELL, Matt 10 DAVIS. Shondell 91 92 DEAN, Ed 97 DEERING, Harry 89 DeFALCO, Randle 02 03 04 05 DeSTENO, Steve 67, 68 DEL TUFO, Lou 71 DEMPSEY, Will 97 98 99 00 DENCH, Brian 05 06 DIAZ, Mike 94 DiFRANCESCO, Bob 80 DIXON, Johnathan 06 DREYER, Paul 62 DROSOS, Gus 84 85 86 87 DUNCAN, Jake 14 DUNN, Marty 62 DUSHNEY, John 68 D'ZIO, Larry 88 89

# E

EADY, T. 82 83 EDWARDS, Kyle 05, 06, 08 ELLERBEE, Akida 93 95 96 ELLOR 39 ENGLE, Andrew 07 EPPS, Tyler 08 EYHERAMENDY, Olivier 00 01 02 03

# F

FABER 35 FEHN, Gil 37 38 39 FEINTUCH, Justin 00 01 02 FITZSIMMONS, Robert 10 FLORES, Chris 10 11 12 13 FORST, Keith 01 FOSTER, Victor 88 FRICK, Garrett 12

## G

GAGLIARDO, Sal 82 83 84 85 GALLAGHER, Andy 73 GALLAGHER, Tom 82 83 84 85 GALVAO, Joe 67, 68 GANN, Kevin 83 84 GAWLEY, Tom 67 GARRATT, John 37 38 GARRIS, Justin 08 09 GARRIS, Gary 09 10 GAZDEWICZ, Ben 67 **GIBBONS 27** GODFREY, Norm 37 GOEB, Bob 71 GOODSON, Jamal 94 GORDON, Wycliffe 97 GORESH, Keith 95 GORMAN 35 GRAUSAM, Bobby 73 GREEN, Corey 88 GREENE, John 91 93 94 95 GRENGER, Bob 88 GRIFFING, Bill 85 86 87 GRIFFING, Bob 87 GRITZMAN, Oren 99 GULLEY, Jeff 94 GUYDAN, Tim 80 81 82 83

# н

HAGGERTY, John 37 HALL, Kenny 96 HALL, Raymond 37 38 39 HAMEED, Quadir 95 HANSEN, John 37 HARRISON, Rob 97 HARRIS, Eugene 04 HAWA, Sam 80 HEATH, Jack 67, 68 HEDMEN, William 34 HENDERSON, Mark 80 81 HENDRICK, M. 83 HENRY, Jamal 96 HILL, Kenny 96 HINTON, John 77, 78 HIRST, Chas. 34 HLAVATY, Mike 79 HOFFMAN, H. 34 HOLIDAY, Daguan 12 13 14 15 HOLMES, Gerald 84 85 86 HOSKING, H. 25 HOWARD, Ky 13 14 15 HURT, James 05

### 

IFERGAN, Moti 99 00 IZEVBUWA, Osa 14

### J

JACKSON, Kevin 89 90 91 92 JAMES, Reggie 86 87 88 89 JEFFERSON, Rey 08 JOERREN 27 JOHNS, Akeil 98 JOHNSON, Brett 05 06 07 08 JOHNSON, Dytanya 11 JOHNSTON, James 38 JONES, Alex 92 93 JONES, Marques 12 JONES, Thomas 95 JOYCE, Brian 97 JURCISIN, Kenny 73 75

### K

KEARSE, Lamar 11 12 KELLY, Andy 84 KELLY, Christopher 95 KESSLER, Charles 38 39 KIELY, Yung-Kwang 02 03 KIESENBACK, Ken 67 KIVITT, Bob 67 KNUTSEN, Roy 62 KONEK, Jason 93 KOREN, Itay 99 00 KOSIEROWSKI, Stan 73 KURAN, Ron 86

### L

LASKY, Mark 92 93 LEAP, Dennis 82 LEBLEIN, R. 90 LEE, Mike 03 04 LEDESMA, Claudio 05 LEFFLER 35 LENNARD, Derek 88 90 LEWIS, Dan 07 LISOVICZ, Jim 79 LOPEZ, Nick 10 LORENG, Billy 79 LUETHOLD, Robert 68 LUNESKI 27 LYNCH, Art 68 LYNCH, Kevin 94 95 96 97 LYNCH, Lancy 82 LYN, Brendon 08 09 LYNN, Damon 14 15 LYNN, L. 82

### Μ

MACZKO, Mike 09 MADRIGAL, Franklin 96 MAGNUS, Courcy 05 06 07 08 MANNING, Michael 07 MANSON, Ira 91 MARCOTTE, Joe 94 95 MARTINEZ, Paul 85 MARTINS, Matt 00 01 02 MASON, Ira 91 MATHIS 35 MAYFIELD, Montana 14 15 McCARTHY, Sean 10 11 12 13 McGEE, Norm 85 86 87 88 McKAY, Josh 04 McMORRIN, Latif 98 99 00 MEIXNER, Tom 87 88 89 MELICK 27 MELLISH, Mars 02

MERRITT, Rod 86 87 88 89 MEYER, C. 25 MEYER, Hank 39 MEZZINA, Lou 89 90 91 92 MIKULAS, Jose 03 04 MILBOURNE SWAN, Marc 03 04 05 06 07 MILES, Chris 86 87 88 89 MILLER, Gary 73 MILLER, Gary 73 MILLER, PJ 10 11 12 13 MILOSEVIC, Nesho 07 08 MORMILE, John 90 91 MORRISON, Carl 80 81 82 83 MULDER, Bob 67, 68 MURDOCK, Darrow 88 89 MURDOCK, Russell 90 91 92

### Ν

NGOMA, Alphonse 99 NICHOLAS, Daron 95 NWEKE, Odera 12 13 14 15

### 0

O'BOYLE, lan 05 OHRI, Arjun 11 12 OLSEN, Rich 67, 68 ONYEBUCHI, Drew 11 ORTELLI, T. 90 OUTLEY, Charles 97

### Р

PALMER, Adam 93 PARNES 35 PASTOR, Nick 90 PATEL, Jay 80, 81 PATTON, L. 25, 26, 27 PETERS, Kraig 05 06 07 08 PETERSON, John 85 86 87 PETRIC, Andre 80 81 PICINICH, Jim 84 PICO, N. 25, 26, 27 PIERCE, Clarence 93 94 95 96 PIVKO 35 PLEASANT, Lamont 92 93 PORTO, Steve 98 POWELL, Curt 93 POWELL, Jeff 39

# All-Time Varsity Roster (1924-1927; 1934-35;1936-1939; 1967-69; 1978-79 thru 2014-15)

PRATOLA, Anthony 95 PREUSTER, W.J. 34 PRICE, Sean 98 PRINCE, Glenn 84 88 89 PROFET, Fritz 82 PUENTES, Leon 89 90 91 92 PUISHES 27

### R

RANDOLPH, Fred 93 RANFT, Mike 01 RANKINE, Dave 98 RASOOL, Ahmad 01 02 03 RECIO, Jose 71 REDDICK, Rashad 96 REINL, Matt 83 85 86 REGIS, Ryan 09 10 11 12 RENAUD, Phil 01 02 03 04 RICCIARDI, Steve 98 RIPOLL, John 79 80 81 ROBERTO, Jeff 91 92 93 94 ROGERS, Warren 84 85 86 87 ROSAMILIA, D. 24 **ROSEMOND**, Carlito 98 ROSS, Haason 89 RUCK, Thomas 60, 61 RUNFOLO, J. 81 RYAN, Mike 82 83 84 85

### S

ST. PIERRE. Bill 62 SAMUELS, Jim 73 SAMUELS, Phil 71 SCHEFFLER, Pete 80 81 82 83 SCHICKEL, Sammy 10 11 12 SCHICKEL, Teddy 09 10 11 12 SCHNEIDER, John 71 73 SCHNEIDER, John 71 73 SHABUNIA, Mark 73 SHINOL, Henry 62

### SHUSTOV, Vlad 15

SILCOTT, Kherel 11 12 SINCIRE, Teddy 00 SINGLETON, Andre 85 86 SKEMA, Paulius 08 09 SKURLA, Peter 38 39 SMALL, Bernie 71 SMITH, C E. 34 SMITH, Terrence 13 14 SOFMAN, Steve 83 84 85 86 SOLAR, David 94 95 SONNEMA, Jeff 95 96 97 98 SORIANO, Wilbur 92 SOUTH, Andrew 93 94 95 SPECKMAN 25 SPRUILL, Joe 04 05 STARR, Jeff 98 00 STATES, Owain 99 00 01 STEWART, Donald 91 92 93 STEWART, Eugene 89 STONE, Alex 06 07 STONKUS, Dan 07 08 09 10 STRAMBACK, George 67 SUAREZ, Orlando 79 SULLIVAN, John 62 SYDNOR, Nigel 13 14

### т

TARBOX 39 TASKA, John 37, 38 TAVARES, Anthony 97 98 TAYLOR, Brian 96 THOMAS, Ben 88 TOMPECK, Mark 79 TORRES, Ruben 73 TOTE, Bill 71 TOWNSEND 27 TREVINO, Pedro 01 TRIPLETT, Bill 88 89 90 91 **TSELENTAKIS, Emmanuel 14 15** 

### U

UBINSKI, Brian 95 96 97 UKAWUBA, Rob 14 15 ULANETSKY, H. 24 URBAN, Ricky 01 02 03 04

### V

VAN HOUTON 27 VENEY, P. 81 VERDERESE, Tony 62

### W

WALSH, John 63, 64, 65, 66 WARREN, A.J. 99 00 WEEKS, Kevin 96 WEINSTEIN, E. 25, 26, 27 WELGOS, Bob 62 WHITE, Henry 03 04 05 06 WIECKE, Robert 68 WIGGINS, David 99 WILKERSON, Isaiah 09 10 11 12 WILKINS, Skip 62 WILLIAMS, Barry 81 82 WILLIAMS, Robie 71 WILLIAMS, Vince 88 89 90 91 WILLIS, Winfield 14 15 WILSON, Jheryl 08 09 10 11 WISHART, Leonard 34 35 WOODS, Ryan 12 13

### Y

YANNI, Rich 79 80

### Z

ZANZALARI, Bob 79 80 81 82 ZARIN, Dave 37 38 39 ZENTE, Joe 79

Only second year of playing season listed; i.e. 03 = 2002-03 season.

Some players may have appeared in more seasons than listed. Years listed are only from verified rosters

Corrections welcome - please contact Stephanie Pillari at pillari@njit.edu

Current players bold

# The Highlanders in Post-Season

NCAA Division I	Туре	W-L	Notes	Won-lost by	Tournament
2015 CollegeInsider.com Tournament (CIT)	National	3-1	(lost in semifinal)	tournament	appearances
-				NCAA Division I	by year
NCAA Division II				2015 CIT (3-1); defeated	
2003 ECAC	Regional	0-1		New Hampshire, 84-77;	<b>Division I</b>
2001 ECAC	Regional	0-1		Cleveland State, 80-77;	CollegeInsider.com
1999 ECAC	Regional	1-1		Canisius, 78-73; lost at	Tournament
				Northern Arizona, 68-61	2015 (advanced to
NCAA Division III					semifinals)
1997 ECAC Metro NY/NJ	Regional	0-1		NCAA Division II	
1996 NCAA	National	0-1		ECAC (1-3)	<b>Division II</b>
1995 NCAA	National	3-1	(lost to Rowan in Round of Eight)		ECAC
1994 NCAA	National	0-1		NCAA Division III	1999
1993 NCAA	National	0-1	(1st-round bye; lost in Regional quarterfinal)	NCAA National (3-5)	2001
1992 ECAC Metro NY/NJ	Regional	2-1		ECAC Metro (14-7)	2003
1991 NCAA	National	0-1			
1990 ECAC Metro NY/NJ	Regional	1-1			<b>Division III</b>
1989 ECAC Metro NY/NJ	Regional	2-1			NCAA
1988 ECAC Metro NY/NJ	Regional	3-0	Champion		1991
1987 ECAC Metro NY/NJ	Regional	1-1			1993
1986 ECAC Metro NY/NJ	Regional	0-1			1994
1985 ECAC Metro NY/NJ	Regional	3-0	Champion		1995 (Elite Eight)
1983 ECAC Metro NY/NJ	Regional	0-1			1996
1982 ECAC Metro NY/NJ	Regional	2-0	Champion		
					ECAC
National Association of Intercolleg					III Metro Region
1954 District Tournament (National Tournam					(NY/NJ)
1953 District Tournament (National Tournam	nent field was	comprise	ed of 32 District champions)		1982 *
1949 District Tournament (no other details)					1983
					1985 *
ECAC is Eastern College Athletic Conferen	ce, which con	ducts pos	tseason basketball championships in NCAA		1986
Division II and III.					1987
The ECAC Division II field in 1999 and 200					1988 *
In Division III, where there are many more	teams, the EC	AC cond	ucts championships by region (Metro; New		1989
England; Southern; and, Upstate)					1990
			etro Region tournament, which drew teams from		1992
		stern Con	necticut, which played in a Metro-based confer-		1997
ence that year, was in the Metro tournamen	t field.				* champion

# All-Time Records vs. Opponents

Adelphi Albany Pharmacy	
	3-5
Alvernia	2-0
American	0-2
American (PR)	2-0
American International	0-2
Army	2.2
Babson	0-2
Bard	
Dalu	
Barry	0-1
Baruch	2-0
Binghamton	1-0
Bloomfield (aka Bloomfield Seminary)	17-30
Bloomfield Seminary	0.2
Bentley	1-4
Boston College	0-1
Boston University	0-0
Boston State	1-0
Bowie State	
Brooklyn	0-2
Bryant	
Butler.	0-1
Caldwell	2-11
UC Riverside	1-0
Cal. Maritime	1_0
Canisius	
Cathedral	2-1
Catholic	
CCNY	3-0
Centenary	2 1
Central Connecticut State	1-1
Central Florida	0_2
City Tech (NY)	1-0
Clarkson	1-0
Cleveland State	
Chicago State	6-6
Coast Guard	
Colgate	1-1
Colgate	1-1 . <b>.0-3</b>
Colgate	1-1 . <b>.0-3</b>
Colgate	1-1 . <b>.0-3</b> 2-0
Colgate	1-1 . <b>. 0-3</b> 2-0 9-3
Colgate	1-1 2-0 9-3 1-4
Colgate	1-1 2-0 9-3 1-4
Colgate	1-1 2-0 9-3 1-4 5-5
Colgate	1-1 <b>0-3</b> 2-0 9-3 1-4 5-5 0-2
Colgate	1-1 <b>0-3</b> 2-0 9-3 1-4 5-5 0-2
Colgate	1-1 <b>0-3</b> 9-3 1-4 5-5 0-2 0-2
Colgate	1-1 <b>2</b> -0 9-3 1-4 5-5 0-2 0-2 5-1
Colgate	1-1 <b>2</b> -0 9-3 1-4 5-5 0-2 0-2 5-1
Colgate	1-1 <b>0-3</b> 9-3 1-4 5-5 0-2 0-2 5-1 1-2
Colgate	1-1 <b>0-3</b> 2-0 9-3 1-4 5-5 0-2 0-2 5-1 1-2 0-2
Colgate	1-1 <b>0-3</b> 2-0 9-3 1-4 5-5 0-2 0-2 5-1 1-2 0-2
Colgate	1-1 <b>0-3</b> 2-0 9-3 1-4 5-5 0-2 0-2 0-2 0-2 0-2 0-2
Colgate	1-1 <b>0-3</b> 2-0 9-3 1-4 5-5 0-2 0-2 0-2 5-1 1-2 0-2 0-1 1-4
Colgate	1-1 <b>0-3</b> 9-3 1-4 5-5 0-2 0-2 5-1 1-2 0-2 0-1 1-4 2-2
Colgate	1-1 <b>0-3</b> 9-3 1-4 5-5 0-2 0-2 5-1 1-2 0-2 0-1 1-4 2-2
Colgate	1-1 <b>0-3</b> 9-3 1-4 5-5 0-2 0-2 5-1 1-2 0-2 0-1 1-4 2-2 1-0
Colgate	1-1 <b>0-3</b> 9-3 1-4 5-5 0-2 0-2 0-2 0-1 1-4 2-2 1-0 8-10
Colgate	1-1 <b>0-3</b> 9-3 1-4 5-5 0-2 0-2 0-2 0-1 1-4 2-2 1-0 8-10
Colgate	1-1 <b>0-3</b> 2-0 9-3 1-4 5-5 0-2 0-2 0-2 0-1 1-4 2-2 1-0 8-10 2-4
Colgate	1-1 <b>0-3</b> 2-0 9-3 1-4 5-5 0-2 0-2 0-2 0-1 1-4 2-2 1-0 8-10 2-4 57-17
Colgate	1-1 <b>0-3</b> 2-0 9-3 1-4 5-5 0-2 0-2 0-2 0-1 1-4 2-2 0-1 1-4 2-2 0-1 1-4 2-2 1-0 2-4 57-17 1-1
Colgate	1-1 <b>0-3</b> 2-0 9-3 1-4 5-5 0-2 0-2 0-2 0-1 1-4 2-2 0-1 1-4 2-2 0-1 1-4 2-2 1-0 2-4 57-17 1-1
Colgate	1-1 <b>0-3</b> 2-0 9-3 1-4 5-1 0-2 0-2 0-1 1-4 2-2 1-0 8-10 2-4 57-17 1-1 1-3
Colgate	1-1 <b>0-3</b> 
Colgate	1-1 <b>0-3</b> 
Colgate . Columbia Pharmacy . Concordia (NY) . Connecticut College . Cooper Union. Cornell . CSU Bakersfield . CW Post. Daemen . Dartmouth . DC Teachers . Delaware State . District of Columbia (aka DC Teachers) . Dominican (NY) . Dowling . Drew . Duquesne . East Stroudsburg . Eckerd . Elmira .	1-1 <b>0-3</b> 9-3 1-4 5-5 0-2 0-1 1-4 0-1 1-4 0-1 1-4 0-1 1-1 1-3 0-1 1-1 1-1 0-1 1-1 1-1 0-1 1-1
Colgate	1-1 <b>0-3</b> 9-3 1-4 5-5 0-2 0-1 4 0-1 4 0-1 0-2 0-2 0-2 0-2 0-1 4 0-1 4 0-1 00-1 00-1 00-1 00-1 00-1 00-1 00-1
Colgate	1-1 <b>0-3</b> 9-3 1-4 5-5 0-2 0-1 4 0-1 4 0-1 0-2 0-2 0-2 0-2 0-1 4 0-1 4 0-1 00-1 00-1 00-1 00-1 00-1 00-1 00-1
Colgate	1-1 <b>0-3</b> 9-3 1-4 5-5 0-2 0-2 0-2 0-1 1-4 2-2 0-2 0-1 1-4 1-4 57-17 1-1 1-3 0-1 1-0 1-0 1-0 1-0
Colgate	1-1 0-3 2-0 9-3 1-4 5-5 0-2 0-1 .
Colgate	1-1 0-3 2-0 9-3 1-4 5-5 0-2 0-1 .
Colgate	1-1 0-3 2-0 9-3 1-4 5-5 0-2 0-1 0-1 0-1 0-1 0-4 .0-4
Colgate	1-1 <b>0-3</b> 9-3 1-4 5-5 0-2 0-2 0-1 1-4 2-2 0-1 1-4 2-2 1-0 2-4 57-17 1-1 1-3 0-1 1-0 2-4 0-1 1-0 2-4 0-1 1-0 2-4 1-3 1-1 1-0 2-4 1-3 1-1 1-3 1-1 1-1 1-3 1-1 1-1 1-3 1-1 
Colgate	1-1 <b>0-3</b> 
Colgate	1-1 <b>0-3</b> 
Colgate . Columbia Pharmacy . Concordia (NY) . Connecticut College . Cooper Union. Cooper Union. Cornell CSU Bakersfield . CW Post. Daemen . Dartmouth . DC Teachers . Delaware State. District of Columbia (aka DC Teachers) . Dominican (NY) . Dowling . Drew . Duquesne. East Stroudsburg . Eckerd . Elmira . Eastern Nazarene. Fairleigh Dickinson . Fairleigh Dickinson . Fairleigh Dickinson . Fairleigh Dickinson . Fairleigh Dickinson . Felician . Fisher (MA) . Fitchburg State. Florida Gulf Coast.	1-1 <b>0-3</b> 9-3 1-4 5-5 0-2 0-1 00-1 00-1 00-1 00-1 00-1 00-1 00-1 00-1 00-1 00-1
Colgate	1-1 <b>0-3</b> 9-3 1-4 5-5 0-2 0-1 0-0.0 0-1 0-0 0-1 0-0 0-1 0-0 0-1 0-1 0-0 00-0 00-0 00-0 00-0 00-0 00-0 00-0 0000-0 0000-0 0000-0 0000-0 00000-0 00000000
Colgate . Columbia Pharmacy . Concordia (NY) . Connecticut College . Cooper Union. Cooper Union. Cornell CSU Bakersfield . CW Post. Daemen . Dartmouth . DC Teachers . Delaware State. District of Columbia (aka DC Teachers) . Dominican (NY) . Dowling . Drew . Duquesne. East Stroudsburg . Eckerd . Elmira . Eastern Nazarene. Fairleigh Dickinson . Fairleigh Dickinson . Fairleigh Dickinson . Fairleigh Dickinson . Fairleigh Dickinson . Felician . Fisher (MA) . Fitchburg State. Florida Gulf Coast.	1-1 <b>0-3</b> 9-3 1-4 5-5 0-2 0-1 0-0.0 0-1 0-0 0-1 0-0 0-1 0-0 0-1 0-1 0-0 00-0 00-0 00-0 00-0 00-0 00-0 00-0 0000-0 0000-0 0000-0 0000-0 00000-0 00000000
Colgate	1-1 <b>0-3</b> 9-3 1-4 5-5 0-2 0-1 4 0-1 00-1 00-1 00-1 00-1 00-1 00-1 00-1 00-1 00-1 00-1 00-1 00-1 00-1 00-1 00-1 00-1 00-1 00-1 0000-1 0000-1 0000-1 0000-1 0000-1 0000000-1 0000000000

Franklin Pierce	
Georgetown	.0-1
Glenville State	.0-1
Goldey-Beacom	
Goucher	
Hamilton	
Hampton	
Haverford.	.0-1
Hofstra.	0_1
High Point	0-1
Holy Cross	0-2
Holy Family	.6-6
Holy Names	.0-1
Houston Baptist	.5-9
Howard	. 1-0
Hunter	1-12
Husson	
Illinois Tech	. 1-3
Indiana Tech	.0-1
Inter-American	. 1-0
IPFW	.0-2
Jacksonville	
James Madison	
Jersey City State	
John Jay	.0-1
John Marshall	.0-1
Kean (aka Newark Normal, Newark Teachers, Nev	.u-z
State)	
Kent State	
Kentucky	
Kutztown	.0-1
Lafayette	.2-6
La Salle	
La Verne	.0-1
Lehman	
Lehigh	
Lipscomb	
LIŪ Brooklyn	
Longwood	
Lowell Tech	. 1-1
LUYUIA (IVID)	
lycoming	
Lycoming	. 1-0
Lyndon State (VT)	. 1-0 . 1-0
Lyndon State (VT) Maine	. 1-0 . 1-0 . 4-2
Lyndon State (VT) Maine Maine-Machias	. 1-0 . 1-0 . 4-2 . 1-0
Lyndon State (VT) Maine Maine-Machias Manhattan	.1-0 .1-0 .4-2 .1-0 .1-5
Lyndon State (VT) Maine Maine-Machias Manhattan Manhattan, SI	.1-0 .1-0 .4-2 .1-0 .1-5 .0-1
Lyndon State (VT) Maine Maine-Machias Manhattan Manhattan, SI	.1-0 .4-2 .1-0 .1-5 .0-1 11-3
Lyndon State (VT). Maine Maine-Machias Manhattan. Manhattan, SI Manhattanville. Mansfield. Marguette	.1-0 .4-2 .1-0 .1-5 .0-1 11-3 .1-3 .0-1
Lyndon State (VT). Maine Maine-Machias Manhattan, SI Manhattanville. Mansfield. Marquette Maryland.	.1-0 .1-0 .4-2 .1-0 .1-5 .0-1 11-3 .1-3 .0-1 .0-1
Lyndon State (VT) Maine Manhattan Manhattan. SI Manhattanville Mansfield. Marquette Maryland Maryland Eastern Shore	.1-0 .4-2 .1-0 .1-5 .0-1 11-3 .1-3 .0-1 .0-1 .2-2
Lyndon State (VT) Maine Maine-Machias Manhattan . SI Manhattan ville Mansfield Marquette Maryland Maryland Eastern Shore Marywood	.1-0 .4-2 .1-0 .1-5 .0-1 11-3 .1-3 .0-1 .0-1 .2-2 .1-0
Lyndon State (VT) Maine Maine-Machias Manhattan. SI Manhattan, SI Mansfield Marguette Maryland Maryland Eastern Shore Marywood Massachusetts Institute of Technology	. 1-0 . 4-2 . 1-0 . 1-5 . 0-1 11-3 . 1-3 . 0-1 . 0-1 . 2-2 . 1-0 . 2-1
Lyndon State (VT) Maine Maine-Machias Manhattan . SI Manhattan ville Marguette Marguette Maryland Maryland Eastern Shore Marywood Massachusetts Institute of Technology Medgar Evers	.1-0 .1-0 .4-2 .1-0 .1-5 .0-1 11-3 .1-3 .0-1 .0-1 .2-2 .1-0 .2-1 .1-0
Lyndon State (VT)	. 1-0 . 1-0 . 4-2 . 1-0 . 1-5 . 0-1 11-3 . 1-3 . 0-1 . 0-1 . 2-2 . 1-0 . 2-1 . 1-0 . 2-3
Lyndon State (VT). Maine . Maine-Machias . Manhattan. SI Manhattanville. Mansfield. Maryland . Maryland Eastern Shore . Marywood . Massachusetts Institute of Technology . Medgar Evers . Mercy (NY). Merrimack .	. 1-0 . 1-0 . 4-2 . 1-0 . 1-5 . 0-1 11-3 . 1-3 . 0-1 . 0-1 . 2-2 . 1-0 . 2-1 . 1-0 . 4-3 . 0-1
Lyndon State (VT). Maine . Maine-Machias . Manhattan, SI Manhattanville. Mansfield. Maryland . Maryland Eastern Shore Marywood . Massachusetts Institute of Technology . Medgar Evers. Mercy (NY). Merrimack . Michigan .	$\begin{array}{c} .1{\text{-}0}\\ .1{\text{-}0}\\ .4{\text{-}2}\\ .1{\text{-}0}\\ .1{\text{-}5}\\ .0{\text{-}1}\\ 11{\text{-}3}\\ .0{\text{-}1}\\ .1{\text{-}3}\\ .0{\text{-}1}\\ .2{\text{-}2}\\ .1{\text{-}0}\\ .4{\text{-}3}\\ .0{\text{-}1}\\ .1{\text{-}0}\end{array}$
Lyndon State (VT). Maine Maine-Machias Manhattan. Manhattan, SI Manhattanville. Marsfield. Maryland . Maryland Eastern Shore Marywood . Massachusetts Institute of Technology . Medgar Evers. Mercy (NY). Merrimack . Michigan . Molloy .	$\begin{array}{c} .1{\text{-}0}\\ .1{\text{-}0}\\ .4{\text{-}2}\\ .1{\text{-}0}\\ .1{\text{-}5}\\ .0{\text{-}1}\\ 11{\text{-}3}\\ .0{\text{-}1}\\ .2{\text{-}2}\\ .1{\text{-}0}\\ .2{\text{-}1}\\ .1{\text{-}0}\\ .4{\text{-}3}\\ .0{\text{-}1}\\ .1{\text{-}0}\\ .3{\text{-}4}\end{array}$
Lyndon State (VT). Maine Maine-Machias Manhattan. Manhattan. Manhattan, SI Manhattanville. Marguette Maryland . Maryland Eastern Shore Marywood . Massachusetts Institute of Technology . Medgar Evers Mercy (NY). Merrimack . Michigan . Molloy .	$\begin{array}{c} .1{\text{-}0}\\ .1{\text{-}0}\\ .4{\text{-}2}\\ .1{\text{-}0}\\ .1{\text{-}5}\\ .0{\text{-}1}\\ 11{\text{-}3}\\ .0{\text{-}1}\\ .1{\text{-}3}\\ .0{\text{-}1}\\ .2{\text{-}2}\\ .1{\text{-}0}\\ .2{\text{-}1}\\ .1{\text{-}0}\\ .4{\text{-}3}\\ .0{\text{-}1}\\ .1{\text{-}0}\\ .3{\text{-}4}\\ 1{\text{-}14}\end{array}$
Lyndon State (VT)	$\begin{array}{c} .1{\text{-}0}\\ .1{\text{-}0}\\ .4{\text{-}2}\\ .1{\text{-}0}\\ .1{\text{-}5}\\ .0{\text{-}1}\\ 11{\text{-}3}\\ .0{\text{-}1}\\ .1{\text{-}3}\\ .0{\text{-}1}\\ .2{\text{-}2}\\ .1{\text{-}0}\\ .2{\text{-}1}\\ .1{\text{-}0}\\ .4{\text{-}3}\\ .0{\text{-}1}\\ .1{\text{-}0}\\ .3{\text{-}4}\\ 1{\text{-}14}\\ 4{\text{-}14}\end{array}$
Lyndon State (VT)	$\begin{array}{c} .1{\text{-}0}\\ .1{\text{-}0}\\ .4{\text{-}2}\\ .1{\text{-}0}\\ .1{\text{-}5}\\ .0{\text{-}1}\\ 11{\text{-}3}\\ .0{\text{-}1}\\ .1{\text{-}3}\\ .0{\text{-}1}\\ .2{\text{-}2}\\ .1{\text{-}0}\\ .2{\text{-}1}\\ .1{\text{-}0}\\ .4{\text{-}3}\\ .0{\text{-}1}\\ .1{\text{-}0}\\ .3{\text{-}4}\\ 1{\text{-}14}\\ 4{\text{-}14}\\ .3{\text{-}5}\end{array}$
Lyndon State (VT). Maine Maine-Machias Manhattan. Manhattan. Manhattanville. Mansfield. Marguette Maryland Eastern Shore Marywood. Massachusetts Institute of Technology Medgar Evers. Mercy (NY). Merrimack . Michigan Michigan Molloy . Monmouth. Montclair State (aka Montclair Teachers). Montclair Teachers	$\begin{array}{c} .1{\text{-}0}\\ .1{\text{-}0}\\ .4{\text{-}2}\\ .1{\text{-}0}\\ .1{\text{-}5}\\ .0{\text{-}1}\\ 11{\text{-}3}\\ .0{\text{-}1}\\ .1{\text{-}3}\\ .0{\text{-}1}\\ .2{\text{-}2}\\ .1{\text{-}0}\\ .2{\text{-}1}\\ .1{\text{-}0}\\ .2{\text{-}1}\\ .1{\text{-}0}\\ .3{\text{-}4}\\ 1{\text{-}14}\\ 4{\text{-}14}\\ .3{\text{-}5}\\ .1{\text{-}0}\end{array}$
Lyndon State (VT). Maine . Maine-Machias . Manhattan. SI Manhattan, SI Manhattanville. Marguette . Maryland Eastern Shore . Maryland . Montolair State (aka Montclair Teachers). Montcalir Teachers . Montevallo. Mt. St. Mary's . Mt. St. Vincent .	$\begin{array}{c} .1{\text{-}0}\\ .1{\text{-}0}\\ .4{\text{-}2}\\ .1{\text{-}0}\\ .1{\text{-}5}\\ .0{\text{-}1}\\ 11{\text{-}3}\\ .0{\text{-}1}\\ .1{\text{-}3}\\ .0{\text{-}1}\\ .2{\text{-}2}\\ .1{\text{-}0}\\ .2{\text{-}1}\\ .1{\text{-}0}\\ .2{\text{-}1}\\ .1{\text{-}0}\\ .3{\text{-}4}\\ 1{\text{-}14}\\ 4{\text{-}14}\\ 4{\text{-}14}\\ .3{\text{-}5}\\ .4{\text{-}3}\\ 19{\text{-}2}\end{array}$
Lyndon State (VT). Maine . Maine-Machias . Manhattan Manhattan, SI Manhattanville. Marylandta. Maryland . Maryland Eastern Shore . Marywood . Marywood . Massachusetts Institute of Technology . Medgar Evers . Medgar Evers . Mercy (NY). Merrimack . Michigan . Molloy . Montclair State (aka Montclair Teachers). Montclair Teachers . Montcalir Teachers . Montevallo. Mt. St. Mary's .	$\begin{array}{c} .1{\text{-}0}\\ .1{\text{-}0}\\ .4{\text{-}2}\\ .1{\text{-}0}\\ .1{\text{-}5}\\ .0{\text{-}1}\\ 11{\text{-}3}\\ .0{\text{-}1}\\ .1{\text{-}3}\\ .0{\text{-}1}\\ .2{\text{-}2}\\ .1{\text{-}0}\\ .2{\text{-}1}\\ .1{\text{-}0}\\ .2{\text{-}1}\\ .1{\text{-}0}\\ .3{\text{-}4}\\ 1{\text{-}14}\\ 4{\text{-}14}\\ .3{\text{-}5}\\ .4{\text{-}3}\\ 19{\text{-}2}\\ .1{\text{-}0}\\ .4{\text{-}3}\\ 19{\text{-}2}\\ .1{\text{-}0}\\ .1{\text{-}0}\\ .1{\text{-}0}\\ .2{\text{-}1}\\ .1{\text{-}0}\\ .3{\text{-}4}\\ .3{\text{-}5}\\ .1{\text{-}0}\\ .4{\text{-}3}\\ .1{\text{-}0}\\ .1{\text$

New Jersey City (aka JC State, JC Teachers)	. 11-14
New Orleans	1-1
New York Maritime	. 28-5
New York Institute of Technology	
New York University	
Northern Arizona	
Northeastern Bible	
North Carolina A&T	0-2
North Carolina Central	0-2
North Dakota	5-3
North Dakota State	
North Florida	0-1
Norwich	
Nova Southeastern	1-0
Nyack	
Occidental	
Old Westbury	1-3
Pace	5-1
Panzer	3-10
Paterson State	
Paterson Teachers	5-3
Pattan	1-0
Penn	0-4
Penn State	0-1
Navy	
Penn State Abington	
Penn State-Capitol	
Philadelphia (aka Philadelphia Textile)	
Philadelphia Bible	
Pitt-Johnstown	
Plymouth State	0-1
	51-9
NÝU-Poly(aka Polytechnic, Brooklyn Poly)	
NYU-Poly(aka Polytechnic, Brooklyn Poly) Pratt	
Pratt Providence	9-11 <b>0-1</b>
Pratt	9-11 <b>0-1</b> 1-0
Pratt	9-11 <b>0-1</b> 1-0 0-1
Pratt	9-11 1-0 0-1 3-5
Pratt	9-11 1-0 0-1 3-5 0-1
Pratt	9-11 1-0 0-1 3-5 0-1 4-2
Pratt	9-11 1-0 0-1 3-5 0-1 4-2 0-1
Pratt	9-11 1-0 0-1 3-5 0-1 4-2 0-1 3-4
Pratt	9-11 1-0 0-1 3-5 0-1 4-2 0-1 3-4 0-2
Pratt	9-11 1-0 0-1 3-5 0-1 4-2 0-1 3-4 0-2 4-0
Pratt	9-11 1-0 0-1 3-5 0-1 4-2 0-1 3-4 0-2 4-0 0-2
Pratt	9-11 0-1 0-1 3-5 0-1 4-2 0-1 3-4 0-2 4-0 0-2 0-1
Pratt	9-11 0-1 0-1 3-5 0-1 4-2 0-1 3-4 0-2 4-0 0-2 0-1 0-3
Pratt	9-11 0-1 0-1 3-5 0-1 4-2 0-1 3-4 0-2 0-2 0-1
Pratt	9-11 0-1 0-1 3-5 0-1 4-2 0-1 3-4 0-2 0-2 0-1 0-2 0-1 0-2 0-1 0-2 0-1 0-2 0-1 0-2 0-1 0-2 0-1 0-2 0-2 0-1 0-2 0-1 0-2 0-1 0-2 0-2 0-1 0-2 0-1 0-2 0-2 0-1 0-2 0-2 0-1 0-2 0-2 0-1 0-2 0-1 0-2 0-1 0-2 0-2 0-1 0-2 0-1 0-2 0-1 0-2 0-2 0-3 0-2 0-3 0-3 0-3 0-3 0-5 0-3 0-5 0-3 0-5
Pratt	9-11 0-1 0-1 3-5 0-1 4-2 0-1 3-4 0-2 4-0 0-2 0-1 0-3 0-5 3-2 .31-18
Pratt	9-11 0-1 0-1 3-5 0-1 4-2 0-1 3-4 0-2 0-1 0-2 0-1 0-3 0-5 3-2 .31-18 5-6
Pratt	9-11 0-1 1-0 0-1 3-5 0-1 4-2 0-1 0-2 0-1 0-2 0-1 0-3 0-3 3-4 0-2 0-1 0-3 0-3 3-5 3-4 0-2 0-1 0-1 3-4 0-2 0-1 3-4 0-2 0-1 3-4 0-2 0-1 3-4 0-2 0-1 3-4 0-2 0-1 3-4 0-2 0-1 3-4 0-2 0-1 0-2 0-1 0-2 0-1 0-2 0-1 0-2 0-1 0-2 0-1 0-2 0-1 0-2 0-1 0-2 0-1 0-2 0-1 0-2 0-1 0-2 0-1 0-2 0-1 0-2 0-1 0-2 0-1 0-3 0-5 0-1
Pratt	9-11 0-1 1-0 0-1 3-5 0-1 4-2 0-1 3-4 0-2 0-1 0-2 0-1 0-3 0-3 0-3 0-3 0-3 0-1 3-4 0-2 0-1 3-4 0-2 3-4 0-2 3-4 0-2 0-1 3-4 0-2 3-4 0-2 0-1 3-4 0-2 0-1 3-4 0-2 0-1 3-4 0-2 0-1 3-4 0-2 0-1 3-4 0-2 0-1 0-3 0-2 0-1 0-3 0-2 0-1 0-3 0-2 0-1 0-3 0-5 0-2 0-1 0-3 0-5 0-5 0-1 0-5 0-1 0-3 0-5 0-5 0-1 0-5 0-5 0-1 0-3 0-5 0-1 0-5 0-5 0-1 0-5 0-1 0-5 0-1 0-5 0-1 0-5 0-1 0-5 0-1 0-5 0-1 0-5 0-1 0-5 0-1 0-5 0-1 0-5 0-1 0-1 0-5 0-1 0-1 0-1 0-5 0-1
Pratt	9-11 0-1 1-0 0-1 3-5 0-1 4-2 0-1 0-2 0-1 0-2 0-1 0-3 0-5 3-2 31-18 5-6 0-1 1-0
Pratt	9-11 0-1 1-0 0-1 3-4 0-1 3-4 0-2 0-1 0-3 0-5 3-2 31-18 5-6 0-1 1-0 0-1 0-3
Pratt	9-11 0-1 1-0 0-1 3-4 0-2 4-2 0-1 3-4 0-2 4-0 0-2 0-1 0-3 0-5 3-2 .31-18 5-6 0-1 0-1 0-1 0-3 0-5 3-2 0-1 0-1 0-3 0-5 0-1 0-1 0-2 0-1 0-2 0-1 0-2 0-1 0-2 0-1 0-2 0-1 0-2 0-1 0-2 0-1 0-3 0-5 0-5 0-5 0-5 0-5 0-5 0-5 0-5 0-5 0-5 0-5 0-1 0-5 0-5 0-5 0-5 0-5 0-1 0-5 0-5 0-5 0-1 0-5 0-5 0-1 0-1 0-5 0-5 0-1 0-5 0-5 0-1 0-1 0-5 0-5 0-1 0-1 0-5 0-5 0-1 0-1 0-5 0-5 0-1 0-1 0-5 0-5 0-1 0-1 0-1 0-1 0-1 0-1 0-1 0-1 0-3 0-5 0-1 0-1 0-1 0-3 0-5 0-1 0-1 0-3 0-5 0-1 0-1 0-3 0-5
Pratt	9-11 0-1 1-0 0-1 0-1 0-1 0-1 0-1 0-1 0-2 0-2 0-2 0-2 0-3 0-5 3-2 0-1 0-5 3-2 0-1 0-5 3-2 0-1 0-5 0-5 0-1 0-3 0-1 0-1 0-2 0-1 0-2 0-1 0-2 0-1 0-2 0-1 0-2 0-1 0-2 0-1 0-2 0-1 0-2 0-1 0-2 0-1 0-2 0-1 0-2 0-1 0-2 0-1 0-3 0-5 0-5 0-5 0-5 0-5 0-5 0-5 0-5 0-1 0-5 0-5 0-1 0-5 0-5 0-1 0-5 0-5 0-5 0-1 0-5 0-5 0-1 0-5 0-5 0-1 0-5 0-5 0-1 0-3 0-5 0-5 0-1 0-3 0-5 0-1 0-3 0-5 0-1 0-3 0-5 0-1 0-3 0-5 0-1 0-3 0-5 0-1 0-3 0-5 0-1 0-3 0-5 0-1 0-3 0-5 0-1 0-3 0-5 0-1 0-3 0-2 0-1 0-3 0-2 0-1
Pratt	9-11 0-1 1-0 0-1 3-5 0-1 4-2 0-1 3-4 0-2 4-0 0-2 0-1 0-3 0-5 3-2 .31-18 5-6 0-1 1-0 0-1 0-5 3-2 3-18 5-6 0-1 0-1 0-1 0-2 0-1 0-5 0-5 0-5 0-5 0-1 0-5 0-1 0-5 0-5 0-1 0-5 0-1 0-5 0-1 0-5 0-1 0-5 0-1 0-5 0-1 0-1 0-5 0-1 0-5 0-1 0-1 0-5 0-1 0-1 0-1 0-5 0-1 0-2 0-1 0-2 0-1 0-2 0-2
Pratt	9-11 0-1 0-1 0-1 3-5 0-1 3-4 0-2 4-0 0-2 4-0 0-2 0-1 0-3 3-2 3-2 3-1 0-1 0-1 0-1 0-2 0-1 0-5 0-5 0-1 0-2 0-1 0-5 0-1 0-2 0-1 0-2 0-1 0-2 0-1 0-2 0-1 0-2 0-1 0-2 0-1 0-2 0-1 0-2 0-1 0-2 0-1 0-2 0-1 0-2 0-2 0-2 0-2 0-2 0-2 0-2 0-2 0-2 0-2 0-2 0-2 0-2
Pratt	9-11 0-1 1-0 0-1 3-5 0-1 3-4 0-2 4-0 0-2 4-0 0-2 4-0 0-2 0-1 0-3 0-3 0-3 0-3 0-1 0-1 0-1 0-1 0-1 0-2 0-1 0-1 0-2 0-1 0-1 0-2 0-1 0-1 0-2 0-1 0-2 0-1 0-2 0-1 0-2 0-1 0-2 0-1 0-2 0-1 0-2 0-1 0-2 0-1 0-2 0-1 0-2 0-1 0-2 0-1 0-2 0-1 0-2 0-1 0-2 0-1 0-2 0-1 0-2 0-1 0-3 0-2 0-1 0-3 0-1 0-1 0-1 0-3 0-1 0-1 0-1 0-1 0-1 0-1 0-2 0-1 0-1 0-1 0-1 0-1 0-1 0-1 0-1 0-1 0-1 0-1 0-1 0-2 0-1 0-1 0-2 0-1 0-2 0-1 0-2 0-1 0-2 0-2 0-2 0-2 0-2 0-2 0-2 0-2 0-2 0-2 0-2 0-2 0-2 0-2 0-1
Pratt	9-11 0-1 1-0 0-1 3-5 0-1 3-4 0-2 4-0 0-2 4-0 0-2 4-0 0-2 3-4 0-2 3-4 0-2 3-4 0-2 3-4 0-2 3-4 0-2 3-4 0-2 3-4 0-2 3-4 0-2 3-4 0-2 3-4 0-2 0-1 0-3 0-5 0-1 0-1 0-2 0-1 0-2 0-1 0-2 0-1 0-2 0-1 0-2 0-1 0-2 0-1 0-2 0-1 0-2 0-1 0-2 0-1 0-2 0-1 0-2 0-1 0-2 0-1 0-2 0-1 0-3 0-2 0-1 0-3 0-1 0-1 0-1 0-3 0-2 0-1 0-1 0-1 0-2 0-1 0-2 0-1 0-2 0-1 0-2 0-1 0-2 0-1 0-2 0-1 0-2 0-1 0-2 0-1 0-2 0-1 0-2 0-1 0-2 0-1 0-2 0-2 0-2 0-2 0-2 0-2 0-2 0-2 0-2 0-2 0-1 0-2 0-2 0-1 0-2 0-2 0-1 0-2 0-1 0-2 0-1 0-2 0-1 0-2 0-1 0-2 0-1 0-2 0-1 0-2 0-1
Pratt	9-11 0-1 1-0 0-1 3-5 0-1 4-2 0-1 3-4 0-2 0-1 0-3 0-5 3-2 3-1 0-3 0-5 3-2 31-18 5-6 0-1 0-1 0-3 0-2 0-1 0-3 0-2 0-1 0-3 0-2 0-1 0-3 0-2 0-1 0-3 0-5 0-1 0-1 0-3 0-5 0-1 0-1 0-1 0-3 0-5 0-1 0-1 0-1 0-1 0-3 0-5 0-1 0-1 0-1 0-3 0-1 0-1 0-1 0-1 0-3 0-1 0-1 0-1 0-1 0-1 0-3 0-1 0-2 0-1 0-2 0-1 0-2 0-1 0-2 0-1 0-2 0-1 0-5 0-2 0-1 0-2 0-1 0-5 0-2 0-1 0-5 0-2 0-1 0-5 0-5 0-5 0-5 0-5 0-5 0-5 0-5 0-5 0-5 0-5 0-5 0-5 0-5 0-5
Pratt	9-11 0-1 1-0 0-1 3-4 0-1 3-4 0-2 0-1 3-4 0-2 0-1 0-3 0-5 3-2 31-18 5-6 0-1 0-3 0-5 0-1 0-3 0-2 1-0 0-1 0-3 0-5 0-1 0-3 0-5 0-1 0-3 0-5 0-1 0-1 0-3 0-5 0-1 0-3 0-5 0-1 0-1 0-3 0-5 0-1 0-3 0-5 0-1 0-1 0-3 0-5 0-1 0-1 0-3 0-5 0-1 0-1 0-3 0-5 0-1 0-1 0-3 0-5 0-1 0-1 0-3 0-5 0-1 0-1 0-1 0-3 0-5 0-1 0-1 0-1 0-1 0-1 0-3 0-5 0-1 0-1 0-1 0-1 0-1 0-3 0-2 0-1 0-1 0-3 0-2 0-1 0-3 0-2 0-1 0-3 0-2 0-1 0-3 0-2 0-1 0-3 0-2 0-1 0-3 0-2 0-1 0-3 0-2 0-1 0-3 0-2 0-1 0-5 
Pratt	9-11 0-1 1-0 0-1 3-4 0-2 4-2 0-1 3-4 0-2 4-0 0-2 0-1 0-3 0-5 3-2 .31-18 5-6 0-1 0-3 0-2 0-1 0-3 0-2 0-1 0-3 0-2 0-1 0-3 0-2 0-1 0-3 0-2 0-1 0-3 0-2 0-1 0-3 0-2 0-1 0-3 0-5 0-1 0-3 0-5 0-1 0-5 0-1 0-5 0-1 0-5 0-1 0-5 0-1 0-1 0-1 0-1 0-2 0-1 0-2 0-1 0-3 0-5 0-2 0-1 0-3 0-5 0-2 0-1 0-3 0-5 0-1 0-2 0-1 0-3 0-5 0-2 0-1 0-3 0-5 0-2 0-1 0-1 0-3 0-5 0-2 0-1 0-2 0-1 0-3 0-2 0-1 0-2 0-1 0-2
Pratt	9-11 0-1 1-0 0-1 3-4 0-2 4-2 0-1 3-4 0-2 0-1 0-3 0-5 3-2 .31-18 5-6 0-1 0-3 0-5 3-2 .31-18 5-6 0-1 0-3 0-2 0-1 0-3 0-2 0-1 0-3 0-2 0-1 0-3 0-2 0-1 0-3 0-2 0-1 0-3 0-2 0-1 0-5 0-1 0-5 0-1 0-5 0-5 0-5 0-1 0-5 0-5 0-5 0-1 0-5 0-5 0-1 0-5 0-5 0-5 0-5 0-5 0-5 0-5 0-5 0-5 0-5 0-1 0-5 0-5 0-5 0-1 0-5 0-5 0-5 0-5 0-5 0-2 0-1 0-5 0-5 0-5 0-5 0-5 0-2 0-1 0-5 0-5 0-5 0-2 0-2 0-5 0-2 0-2 0-1 0-2
Pratt	9-11 0-1 1-0 0-1 3-5 0-1 3-4 0-2 0-2 0-2 0-1 0-3 0-5 3-2 .31-18 5-6 0-1 0-1 0-3 0-2 0-1 0-5 3-2 3-2 1-0 0-1 0-5 2-2 0-1 0-5 2-2 0-1 0-5 2-2 0-1 0-1 0-2 0-1 0-5 2-2 0-1 0-5 2-2 0-1 0-5 2-2 0-1 0-5 2-2 0-1 0-5 2-2 0-1 0-5 2-2 0-1 0-5 2-2 0-1 0-5 2-2 0-1 0-5 2-2 0-1 0-5 2-2 0-1 0-5 2-2 0-1 0-1 0-5 2-2 0-1 0-5 2-2 0-1 0-5 2-2 0-1 0-5 2-2 0-1 0-5 2-2 0-1 0-5 2-2 0-1 0-2 0-1 0-5 2-2 0-1 0-2 0-1 0-1 0-2 0-1 0-2 0-1 0-2 0-2 0-1 0-2 0-2 0-2 0-2 0-2 0-2 0-1 0-2 0-2 0-2 0-2 0-2 0-2 0-1 0-2
Pratt	9-11 0-1 1-0 0-1 3-5 0-1 3-4 0-2 4-0 0-2 4-0 0-2 0-1 0-3 0-5 3-2 .31-18 5-6 0-1 0-1 0-1 0-5 3-2 3-2 3-6 0-1 0-5 2-2 0-1 0-1 0-2 0-1 0-5 2-2 0-1 0-1 0-2 0-1 0-5 2-2 0-1 0-5 2-2 0-1 0-1 0-2 0-1 0-5 2-2 0-1 0-1 0-5 2-2 0-1 0-1 0-5 2-2 0-1 0-1 0-5 2-2 0-1 0-1 0-5 2-2 0-1 0-1 0-5 2-2 0-1 0-1 0-5 2-2 0-1 0-1 0-5 2-2 0-1 0-1 0-5 2-2 0-1 0-1 0-5 2-2 0-1 0-1 0-1 0-5 2-2 0-1 0-1 0-2 0-1 0-2 0-1 0-2 0-1 0-2 0-1 0-2 0-2 0-1 0-2 0-2 0-1 0-2 0-2 0-2 0-1 0-2 0-2 0-1 0-2 0-2 0-1 0-2 0-2 0-1 0-2 0-2 0-1 0-2 0-2 0-1 0-2 0-1 0-2 0-1 0-2 0-1 0-2 0-1 0-2 0-1 0-2 0-1 0-2 0-2 0-1 0-2 0-2 0-1 0-2 0-2 0-2 0-1 0-2 0-2 0-1 0-2 0-2 0-1 0-2 0-2 0-1 0-2 0-1 0-1 0-1 0-1 0-1 0-1 0-1 0-1 0-1 0-2 0-1
Pratt	9-11 0-1 1-0 0-1 3-5 0-1 4-2 0-1 3-4 0-2 4-0 0-2 4-0 0-2 0-1 0-3 0-5 0-1 0-1 0-1 0-1 0-1 0-1 0-2 0-1 0-5 0-2 0-1 0-5 0-2 0-1 0-5 0-2 0-1 0-5 0-2 0-1 0-1 0-2 0-1 0-1 0-2 0-1 0-2 0-1 0-2 0-1 0-2 0-1 0-2 0-2 0-2 0-2 0-2 0-2 0-2 0-2 0-2 0-2 0-2 0-2 0-2 0-1 0-2 0-2 0-2 0-2 0-2 0-2 0-1 0-2 0-2 0-1 0-2 0-2 0-1 0-1 0-2 0-1 0-2 0-1 0-2 0-2 0-2 0-1 0-2 0-2 0-1 0-2 0-2 0-1 0-2 0-2 0-1 0-2 0-2 0-2 0-1 0-2 0-2 0-1 0-2 0-2 0-1 0-2 0-2 0-1 0-2 0-2 0-1 0-2 0-2 0-1 0-2 0-2 0-1 0-2 00-2 0-2 0-2 0-2 0-2 0-2 0-2 0-2
Pratt	9-11 0-1 1-0 0-1 3-4 0-1 3-4 0-2 0-1 3-4 0-2 0-1 0-3 0-5 3-2 31-18 5-6 0-1 0-3 0-2 1-0 0-2 0-1 0-3 0-2 0-3 0-3

Southern Vermont       1-0         St. Anselm       0-2         St. Francis Brooklyn       1-4         Saint Francis U (PA)       2-0         St. John's (NY)       0-4         St. Joseph's (Brooklyn)       4-0         St. Joseph's (LI)       6-0
St. Michael's (VT)
Saint Peter's
South Florida (USF)
Staten Island
Stetson
Stevens Tech
Stonehill
Stony Brook
SUNY Cobleskill
SUNY Purchase
Tampa
Teikyo Post
Texas-RGV (aka Pan American)5-10
Towson
Trenton State
Tulane0-1
UAlbany0-4
UConn-Stamford

UMass
UMass Lowell
UMBC1-0
USC Upstate0-0
United Wesleyan1-0
Upsala
USP
USMMA16-4
Utah Valley
Utica Tech1-1
Vassar
Vermont
Villanova
Virginia
Wagner
Washington
Washington (MD)0-1
Washington Square0-2
Webber
Webb Naval
Wesley
West Chester
Western Connecticut
Western Maryland1-0
West Virginia Wesleyan0-1
Wheelock
Wilkes

William Paterson    1-6      Wilmington (DE)    8-4
WPI
Worcester State
Yeshiva
York (PA)
York (NY)

### 2015-16 opponents in bold

Princeton JV0-3
Stevens Tech JV
YMCA
(the three opponents listed above are non-varsity. The NCAA
recognizes only results against 4-year varsity programs)

Total Division I (2006-pres.) – 96-177- .352 Total Division II (1997-2006) – 118-133 - .470 Total Division III (1974-1997) – 388-191 - .670 Total pre-NCAA – 264-270 - .494

Records listed are by era, not necessarily by affiliation of opponents.

# All-Time Records vs. Division I Opponents

American
Army
Boston College0-1
Boston University
Bryant
Butler
Canisius
(Cal State) CSU Bakersfield0-2
Chicago State7-5
Central Connecticut State
Central Florida (UCF)0-2
Cleveland State
Colgate
Columbia0-3
Cornell
Dartmouth
Delaware State2-0
Duquesne1-1
Fairleigh Dickinson
Florida Gulf Coast
Fordham0-1
Georgetown0-1
Hampton
Hartford0-1
High Point0-1
Hofstra0-1
Holy Cross
Houston Baptist
Howard
IPFW
Jacksonville
James Madison0-1

Kent State.       0-0         Kantucky.       0-0         Lafayette       2-6         La Salle       0-2         Lehigh       0-4         Lipscomb       0-2         LIU Brooklyn       0-4         Longwood       4-7         Loyola (MD)       0-2         Maine       4-2         Manhattan       1-5         Marquette       0-1         Maryland       0-1         Maryland Eastern Shore       2-2         Michigan       1-0         Monmouth       0-1         Navy       0-2         New Orleans       1-1         Northern Arizona       0-1
North Carolina A&T       0-1         North Carolina A&T       0-2         North Carolina Central       0-2         North Dakota       5-3         North Dakota State       0-1
North Florida         0-1           Penn         0-4           Penn State         0-1           Providence         0-1           Rider         1-2           Rutgers         0-5           Saint Francis U (PA)         2-0           Saint Peter's         0-3

Seton Hall       0-5         Siena       0-2         South Alabama.       1-0         South Carolina State       1-1         South Dakota.       1-3         South Dakota State       1-1         South Florida (USF).       0-0         St. John's (NY).       0-4         St. Francis Brooklyn       1-4
Stetson
Stony Brook0-4
Texas RGV (Pan American)
Tulane
UAlbany0-4
UMass
UMass Lowell
UMBC
USC Upstate0-0
Utah Valley
Vermont
Villanova
Virginia
Wagner
Washington
Yale1-2

### 2015-16 opponents in bold

(Note: records listed are for games when both teams were competing at the Division I level)

Total Division vs. DI-73-177-.292

# NJIT Hall of Fame

	Grad.			Years	Year of		Grad.			Years	Year of
Name	Year	Contribution	Sport (s)	Active	Induction	Name	Year	Contribution	Sport (s)	Active	Induction
BAKUN, Andrew I.	1982	Athlete/Asst. Coach	M-Soccer	1978-81/	2005	IRIS, Herb	1951	Benefactor			2007
				90-91		KAMINSKY, Nicholas J.	1978	Athlete	Baseball	1975-78	2006
BAKUN, Myron	1967	Athlete	M-Soccer	1964-66	1991	KASBARIAN, Raymond P.	1966	Founder/Athlete	Judo	1962-66	1989
BARTH, Roland E.	1960	Athlete	M-Fencing	1957-59	2009	KETZNER, Robert Shelby		Coach	Rifle	1962-86	1987
			M-Soccer	1956-59		KHOWAYLO, Alex	1969	Athlete	M-Soccer	1960-63	1996
BAUDER, Fred "Coach"		Coach	M-Basketball	1932-61	1989	LUBETKIN, Charles "Tudy"	1953	Athlete	M-Basketball/	1949-52	1994
BLUM, Raymond E.	1950	Distinguished Alumnus	Speedskating/		1996				M-Track		
		5	Cycling			LYNCH, Robert K.	1984	Athlete/Coach	M-Fencing	1977-80/	1993
BORJA, Hernan "Chico"	1981	Athlete	M-Soccer	1977-80	1986				5	86-91	
BORNAKO, Gregory "Egor"	1970	Athlete	M-Fencing	1966-70	1987	MacDONALD, Dan	1984	Athlete	Baseball	1981-84	1992
BOWSER, Hamilton V.	1952	Athlete	M-Fencing	1948-52	1989	OLSEN, Richard J.	1969	Athlete	M-Basketball	1965-69	1988
BRADLEY, Thomas	1978	Athlete	M-Swimming	1974-78	1990	OLSON, George R.	1977	Athlete	Baseball	1974-77	1987
BROWN, Andrew D.	1963	Athlete	M-Soccer	1956-59	2006	PAULIUS, Raymond V.	1985	Athlete	M-Soccer	1980-83	2006
CRIMMINS, David	1952	Athlete	M-Fencing	1948-52	2007	RODGERS, Tarik	1996	Athlete	M-Volleyball	1992-95	2010
CRUZ, Edward	1963	Athlete	M-Soccer	1959-62	1995	ROGERS, Warren	1988	Athlete	M-Basketball	1983-87	1993
DAWSON, Marilyn E.	1986	Athlete	WVB/WBKB/SB	1982-86	1991	ROMULUS, Rudy	1991	Athlete	M-Volleyball	1988-91	1996
DeNICOLA, Carmine P.	1978	Athlete	Baseball	1975-78	2005	ROSS, Jonathan A.	1956	Athlete	M-Soccer	1953-55	2010
DeNURE, Dave		Coach	M-Volleyball	1982-98	2009	SARLO, Paul A.	1992	Athlete	Baseball	1989-91	2005
			W-Volleyball	1986-90		SCHMID, John "Gene"		Asst Coach/Coach	Baseball	1968-72/	2002
			W-Basketball	1987-88		,				73-97	
DeVITO, Louis	1960	Athlete	M-Soccer/	1956-60	1992	SIMON, J. Malcolm		Coach	M-Soccer	1955-83	1994
			M-Fencing			, · · · ·		Director of Athletics		1983-94	
DIAS, Joe A.	1977	Athlete	M-Soccer	1973-76	1993	SKURLA, Peter J.	1941	Athlete	Bowling	1937-41	1992
DRURY, Eugene M.	1963	Athlete	M-Tennis	1960-63	1988	SORIANO, Gregory	1975	Athlete	M-Fencing	1968-72	2010
ENG, Katherine	1993	Athlete	W-Volleyball	1989-92	2007	SWANSON, Robert F.		Director of Athletics		1947-82	1986
ETIENNE, Yves	1979	Athlete	M-Volleyball	1976-78	1990	TAETZSCH, Robert	1952	Athlete	M-Fencing	1948-52	2007
FEHN, Gilbert F.	1940	Athlete	M-Basketball/	1936-40	1992	TAETZSCH, William	1952	Athlete	M-Fencing	1948-52	2007
			M-Tennis			TOSATO, Lawrence P.	1956	Athlete	M-Basketball/	1952-56	1987
FITZGERALD, Joseph M.		Coach/Asst. Coach	M-Basketball	1961-66/	1986				Baseball		
				52-61		TUBELLO, Jeffrey	1976	Athlete	Rifle	1972-76	1988
FLEISHER, Seymour "Zoom"	1951	Athlete	M-Basketball	1947-51	1992	VAN WRIGHT, Nevea	1997	Athlete	W-Basketball	1991-96	2005
GAGLIARDO, Salvatore A.	1985	Athlete	M-Basketball	1981-85	1995	WALSH, John J.	1966	Athlete	MSoc/MBKB/	1962-66	1986
GALLAGHER, Thomas G.	1985	Athlete	M-Basketball	1981-85	1991				Baseball		
GIOVANNOLI, Arnold L.	1953	Athlete	M-Basketball	1950-53	1993	WASNIEWSKI, Frank	1980	Athlete	M-Tennis	1977-80	1990
GOLDRICK PITT, Elizabeth M.	1990	Athlete	W-Volleyball/	1985-90	1995	WELGOS, Bob	1962	Athlete	M-Basketball/	1959-62	2005
			Softball/WBKB/W	Ten					Bowling		
GRAZIANO, Jean M.	1989	Athlete	Softball	1986-89	2009	WOROBEC, Myron S.	1966	Athlete	M-Soccer	1962-65	1994
GRUENEWALD, Wendy A.	1997	Athlete	WBKB/Softball/	1992-96	2003	YONEZUKA, Yoshishada		Founder/Coach	Judo	1962-?	1991
			W-Volleyball/W-So	occer		ZORN, Werner	1962	Athlete	M-Soccer	1958-61	1988
HAASE, Jay W.	1975	Athlete	M-Fencing	1971-75	1988						
HAMMOND, Kenneth W.	1979	Athlete	M-Soccer	1974-77	2003	Teams	Year	Accomplishments		Year o	Induction
HANDWERKER, Andy	1963	Athlete	M-Soccer	1959-62	2002	Men's Soccer	1960	NAIA co-National Chan	npion		988
HAUSSER, Paul C.		Administrator		1953-91	1990	Men's Basketball	1981-82	NJIT's first ECAC and IA	C champion		990
		Coach	Fencing/Baseball	1954-88/5	3-72	Baseball	1982	NJIT's second ECAC and	I IAC champion		993
HUBEY, Ali	1972	Athlete	M-Soccer	1968-71	1990						
HURTADO, Fabian	1975	Athlete	M-Soccer	1970-74	1987						

# Directions

### FOR GPS USERS

The address for Lubetkin Field at Mal Simon Stadium, the Estelle and Zoom Fleisher Athletic Center, and the Naimoli Family Athletic and Recreational Facility is 80 Lock Street, Newark, NJ, 07102.

### **BY CAR**

New Jersey Turnpike: Driving North from South Jersey: Take NJ Turnpike to Exit 13A Newark Airport. After toll stay to left and follow signs to Rt. 1 & 9 North. You will merge onto Rt. 1 & 9 North. Airport will be on right. Follow signs for downtown Newark and Rt. 21 North-(left lane exit ramp). Downtown Newark will be in front of you. NYC will be off to your right. Follow Rt. 21North (McCarter Highway). Turn left on Raymond Blvd. Follow Raymond Blvd. past Warren Street traffic light and Fleisher Athletic Center, Naimoli Center, and Lubetkin Field at Mal Simon Stadium will be to your right (one soccer goal line runs along Warren Street and the soccer sideline parallels Lock Street).

New Jersey Turnpike: Driving South from North Jersey: Take exit 15W to Route 280 West, then follow Route 280 West directions.

Route 280 West: After drawbridge, take Exit 15A (Rt. 21 South - McCarter Highway). Follow Rt. 21 South to Raymond Blvd. Turn right on Raymond Blvd. Follow Raymond Blvd. pass Warren Street traffic light and Fleisher Athletic Center, Naimoli Center, and Lubetkin Field at Mal Simon Stadium will be to your right (one soccer goal line runs along Warren Street and the soccer sideline parallels Lock Street).

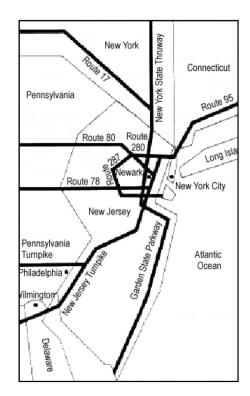
Route 280 East: Take Exit 15 (Rt. 21 South - McCarter Highway). Follow Rt. 21 South to Raymond Blvd. Turn right on Raymond Blvd. Follow Raymond Blvd. past Warren Street traffic light and Fleisher Athletic Center, Naimoli Center, and Lubetkin Field at Mal Simon Stadium will be to your right (one soccer goal line runs along Warren Street and the soccer sideline parallels Lock Street).

Garden State Parkway (North & South bound): Take exit 145 to Route 280 East, then follow Route 280 East directions.

Route 1 & 9 North & South: Take exit marked Newark, Rt. 21 North (McCarter Highway). Follow Rt. 21 North (McCarter Highway). Turn left on Raymond Blvd. Follow Raymond Blvd. past Warren Street traffic light and Fleisher Athletic Center, Naimoli Center, and Lubetkin Field at Mal Simon Stadium will be to your right (one soccer goal line runs along Warren Street and the soccer sideline parallels Lock Street).

Route 78 East: Take Route 78 East to Rt. 21 North. Turn left on Raymond Blvd. Follow Raymond Blvd. past Warren Street traffic light and Fleisher Athletic Center, Naimoli Center, and Lubetkin Field at Mal Simon Stadium will be to your right (one soccer goal line runs along Warren Street and the soccer sideline parallels Lock Street).

Route 22 East: Take Route 22 East to Route 21 North. Turn left on Raymond Blvd. Follow Raymond Blvd. past Warren Street traffic light and Fleisher Athletic Center, Naimoli Center, and Lubetkin Field at Mal Simon Stadium will be to your right (one soccer goal line runs along Warren Street and the soccer sideline parallels Lock Street).



Route 21 North: Follow Rt. 21 North to Raymond Blvd. Turn left onto Raymond Blvd. Follow Raymond Blvd. past Warren Street traffic light and Fleisher Athletic Center, Naimoli Center, and Lubetkin Field at Mal Simon Stadium will be to your right (one soccer goal line runs along Warren Street and the soccer sideline parallels Lock Street).

Route 21 South: Follow Rt. 21 South (McCarter Highway) to Raymond Blvd. Turn Right on Raymond Blvd. Follow Raymond Blvd. past Warren Street traffic light and Fleisher Athletic Center, Naimoli Center, and Lubetkin Field at Mal Simon Stadium will be to your right (one soccer goal line runs along Warren Street and the soccer sideline parallels Lock Street).

**New York Thruway:** Thruway to Exit 14A, Garden State Parkway. Follow Garden State Parkway directions above.

George Washington Bridge: NJ Turnpike South to Exit 15W. Follow Route 280 West directions above.

Lincoln Tunnel: West on Rt. 3 to Rt. 21 South. Turn right onto Raymond Blvd. Follow Raymond Blvd. past Warren Street traffic light and Fleisher Athletic Center, Naimoli Center, and Lubetkin Field at Mal Simon Stadium will be to your right (one soccer goal line runs along Warren Street and the soccer sideline parallels Lock Street).

From Brooklyn, Queens and Long Island: Take Verrazano-Narrows Bridge (Interstate 278) and follow 278 across Staten Island. Cross Goethels Bridge. Follow signs to New Jersey Turnpike North then follow New Jersey Turnpike directions above.

### PARKING

**Bus/Van Parking:** Visiting buses and vans may usually park on Lock Street adjacent to the athletic center. Please be careful not to block the parking space reserved for the doctor.

Visitor Parking: Visitor parking may be reserved in advance through your host. Otherwise, visitor parking at NJIT is available in the NJIT parking deck. Turn right onto Warren Street. Turn right onto Colden Street and proceed around the block to Summit Street. Parking Deck entrance is located to your right before the intersection with Warren Street.

**Parking for on-campus athletic contests:** NJIT is offering free offstreet parking for fans attending regular season home soccer and volleyball matches and basketball games. The parking entrance, marked by a yellow sign is located on New Street.

### **OTHER TRANSPORTATION SYSTEMS**

Newark Liberty International Airport: Minutes from the NJIT campus. A minibus (Newark Airlink) or taxi service connects the airport with Penn Station in Newark. Bus, Newark Light Rail, and taxi connections are available at the station.

Newark Penn Station: Located in downtown Newark, connections to the NJIT campus may be made by bus, Newark Light Rail, or taxi.

Morris & Essex Broad Street Station: A five-block walk to the NJIT campus via MLK Boulevard to Central Avenue. Taxi service is also available.

Newark Light Rail: From Penn Station in Newark, take the Warren Street stop for the NJIT campus. The Warren Street stop is on the sidewalk behind the press box for Lubetkin Field at J. Macolm Simon Stadium.

### **HOTELS DOWNTOWN**

Hilton Newark Gateway Gateway Center, Raymond Boulevard & McCarter Highway Newark, NJ, 973/622-5000

Robert Treat Hotel 50 Park Place, Newark, NJ, 973/622-1900

Hampton Inn & Suites Newark Riverwalk 100 Passaic Ave, Harrison, NJ, 973/483-1900

#### NEAR NEWARK LIBERTY INTERNATIONAL AIRPORT

Best Western Newark Airport West 101 International Way, Newark, NJ, 973/621-6200

Hilton Newark Airport 1170 Spring Street, Elizabeth, NJ, 908/351-3900

Holiday Inn Newark Liberty International Airport 160 Frontage Road, Newark, NJ, 973/589-1000



### 2015-16 Highlanders Men's Basketball

Back Row (I-r): Director of Basketball Operation Andrew McGlynn, Assistant Coach Brian Kennedy, James McMillon, Terrence Smith, Abdul Lewis, Vlad Shustov, Mohamed Bendary, Tim Coleman, Rob Ukawuba, Chris Jenkins, Assistant Coach Kim Waiters, Assistant Coach Jesse Agel

Front Row (I-r): Derrick McKnight, Reilly Walsh, Emmanuel Tselentakis, Ky Howard, Head Coach Jim Engles, Winfield Willis, Osa Izevbuwa, Damon Lynn, Seth Callahan

# 2015-16 HIGHLANDERS BASKETBALL

### NOVEMBER

Naismitl	h Men	norial Hall of Fame Classic	
Mon.	14	at Kentucky	8:00 p.m.
Wed.	16	at South Florida	7:00 p.m
Sat.	19	BOSTON U	7:30 p.m.
Mon.	21	LAFAYETTE	4:00 p.m.
Wed.	23	at Providence	6:30 p.m.
Naismith	h Men	norial Hall of Fame Classic	
Sun.	27	at UAlbany	7:00 p.m.
Tues.	29	MAINE-FORT-KENT	2:00 p.m.

### DECEMBER

5	UMASS LOWELL
7	KENT STATE
10	at St. Francis Brooklyn
12	at Columbia
20	at St. John's
28	STONY BROOK
30	at Saint Francis U (PA)
	7 10 12 20 <b>28</b>

### JANUARY

Sat.	2	UMBC
Wed.	6	at Yale
Sat.	9	USC UPSTATE (Alumni Day) *
Thur.	14	at Florida Gulf Coast *
Sat.	16	at Stetson *
Thur.	21	JACKSONVILLE *
Sun.	24	NORTH FLORIDA *
Wed.	27	LIPSCOMB *
Sat.	30	at Kennesaw State *

### FEBRUARY

Mon.	1	at Lipscomb *
Sat.	6	<b>KENNESAW STATE *</b>
Thur.	11	STETSON *
Sat.	13	FLORIDA GULF COAST *
Thur.	18	at North Florida *
Sat.	20	at Jacksonville *
Thur.	25	at USC Upstate *

### MARCH

Atlanti	c Sun (	Conference Tournament
Tues.	1	A-Sun Quarterfinals (at TBD)
Thur.	3	A-Sun Semifinals (TBD)
Sun.	6	A-Sun Championships (at TBD)

Head Coach: Jim Engels

Assistant Coaches: Brian Kennedy, Jesse Agel, Kim Waiters Director of Basketball Operations: Andrew McGlynn

**3:00 p.m. 7:00 p.m.** 7:00 p.m. 12:00 p.m. **7:00 p.m. 7:00 p.m.** 7:00 p.m.

4:00 p.m. 7:00 p.m. 4:00 p.m. 7:00 p.m. 3:15 p.m. 7:00 p.m. 6:00 p.m. 4:30 p.m.

6:30 p.m. (CT) 4:00 p.m. 7:00 p.m. 4:00 p.m. 7:00 p.m. 7:00 p.m. 7:00 p.m.