

NEW JERSEY INSTITUTE OF TECHNOLOGY

MEN'S BASKETBALL

2014-15 MEDIA GUIDE



HIGHLANDERS

njithighlanders.com





Follow us on Facebook: https://www.facebook.com/pages/NJIT-Mens-Basketball/117627308257939
Follow us on Twitter: https://twitter.com/NJITMBB

TABLE OF CONTENTS About NJIT 2-7 University Administration 8-11 Strength & Conditioning 14-15 Academic Enrichment 15-16 Athletic Administration & Coaching Staff .. . 18 NJIT in Division I 19-21 Sports & Entertainment Around Newark . . 28-29 Head Coach Jim Engles......30-33 Assistant Coaches34-36 Players......38-57 2013-14 Statistics and Results58 Single Game/Team Records/Postseason 59 All-Time Career Records 60-61 Division I Career Records.......62-63 Single Season Records..................64-65 Division I Season Records66-67 All-Time Records vs. Opponents 72-73 Year-by-Year......74-85 Hall of Fame......86

Directions to NJIT.....87

MEN'S BASKETBALL

Head Coach (alma mater, year):

Jim Engles (Dickinson, '90)

Phone/Email: 973-596-5727/engles@njit.edu

NJIT Career Record: 70-112 (6)

Assistant Coaches: Brian Kennedy (Monmouth, '90), Jesse Agel, (Vermont, '84), Dino Presley (Kutztown, '93)

Director of Basketball Operations: Jared Czech (Manhattanville, '13)

Captains: TBD

Letter winners returning/lost: 10/2

Starters returning/lost: 5/0 (total of 14 games

started by non-returning players)

2013-14 record: 13-16

QUICK FACTS

Location: University Heights, Newark, NJ

Founded: 1881

Enrollment: 10,130 (total)l 7,286 (undergraduate)

NJIT website: www.njit.edu
Nickname/Colors: Highlanders/
Red and White (Blue accent)
Home Court (capacity):

Estelle and Zoom Fleisher Athletic Center (1,500)

Affiliations: NCAA Division I

University President: Dr. Joel Bloom, EdD

Director of Athletics: Lenny Kaplan **Athletic Department Phone:** 973-596-3636

WHY HIGHLANDERS?

The home of NJIT, University Heights, was formerly known as the Newark Highlands and NJIT's mailing address used to be High Street, until the thoroughfare was renamed in memory of Dr. Martin Luther King, Jr.

In 2006-07, NJIT athletics, in keeping with its move to NCAA Division I, unveiled a new graphic identity, which included a new Highlanders logo. Developed by CN Foundry for NJIT, the logo depicts the traditional Highlander, whose ferocity and bravery against all odds are the stuff of legend.

MEDIA RELATIONS

NJIT Athletics website:

www.njithighlanders.com

Facebook & Twitter: @NJITHighlanders Assistant AD for Sports Information:

Tim Camp, 973-596-8461/timothy.camp@njit.edu **Assistant SID:** Stephanie Pillari, 973-596-8324/

pillari@njit.edu

Assistant SID: Courtney Caden, 973-596-8485/caden@njit.edu

MEDIA INFORMATION


This guide is designed to assist in coverage of NJIT basketball. For home games, the NJIT sports information office will provide official box score 10 minutes following each game. Coach Jim Engles and requested players will be available for interviews following a 10-minute cooling-off period. Radio broadcast requests should be made at least 10 business days prior to the contest.

Requests for coach and player interviews on non-game days should be made through the NJIT sports information office (973-596-8461).

CREDITS

The 2014-15 NJIT Men's Basketball Media Guide is a production of the NJIT Sports Information Office in cooperation of the Office of Strategic Communications. Written and edited by Tim Camp with Stephanie Pillari. Cover and interior design by Karyn Olsen Design. NJIT photographs and information courtesy of Strategic Communications. All interior team and action photography by Larry Levanti. Red Bull Arena photo courtesy of Getty/Images/RBNY.

About NJIT



NJIT is New Jersey's Science & Technology University. With roots going back to 1881, when it was founded as Newark Technical School, New Jersey Institute of Technology observed its 125th anniversary in 2006.

Located in University Heights, Newark, NJ, home to more than 30,000 college students, NJIT's campus is just 10 miles from New York City.

Playing a critical role in shaping New Jersey's future, NJIT, as a major public technological university, is an important pipeline for the flow of technology into society. The university's educational programs prepare students to be leaders in the technology-dependent economy of the 21st century. University researchers seek new knowledge to improve processes and products for industry. Through public and private partnerships and economic development efforts, the university helps to grow new business ventures that fuel the economy.

In recent years, NJIT has put tens of millions of dollars toward new and improved buildings and facilities on the 48-acre campus, including biomedical engineering labs and a campus center.

Instructional Programs

NJIT offers an ever-expanding array of educational programs, with many new programs added in the last five years and more to come. In 2014 NJIT lists 125 undergraduate and graduate degree programs through six schools:

Newark College of Engineering

College of Architecture and Design

College of Science and Liberal Arts

School of Management

Albert Dorman Honors College

College of Computing Sciences

NJIT has 277 tenured or tenure track faculty; 99 percent of whom hold doctoral degrees or the highest degree attainable in their field. The student-faculty ratio is 16:1, with over 7,000 undergraduate students and nearly 3,000 graduate students. Our students hail from 33 states and more than 100 countries to rank eighth in the nation for diversity.



Albert Dorman Honors College enrolls more than 500 students who take advantage of honors courses, research opportunities, advising and mentoring. Honors College students have SAT scores ranking in the top 10 percent nationally.

With nearly 50,000 alumni, NJIT is an acclaimed institution.

- BuzzFeed.com ranked NJIT as the #1 higher education value nationally when considering annual tuition cost and average starting salary of graduates.
- Top one percent for return on investment and eighth in alumni earning potential among public universities nationwide *PayScale.com*
- Top 10 percent nationally for return on investment and one of four best buys in New Jersey higher education –Bloomberg Businessweek
- Third in nation among America's Most Underrated Colleges BusinessInsider.com
- Top National University U.S. News and World Report
- 149th among national universities overall for its range of undergraduate majors and master's and doctoral degree programs and commitment to groundbreaking research U.S. News and World Report
- An "America's Top College" Forbes.com
- A Princeton Review Best College
- Top 200 American research universities –The Center for Measuring University Performance at Arizona State
- Top 50 among colleges without a medical school for research expenditures and top 10 among universities whose main research is in engineering *National Science Foundation*
- Top 10 among technological universities in faculty scholarly productivity Academic Analytics
- Top 100 producers of minority degrees, including fifth in the nation for bachelor's degrees in engineering technologies to all minority students *Diverse: Issues in Higher Education*

About NJIT

Research

NJIT's research expenditures totaled more than \$110 million in FY2014 and faculty members welcome student collaboration on research projects.

As of September 1, 2014, NJIT had 185 issued U.S. Patents and 133 pending U.S. patent applications.

Economic Development

NJIT is committed to economic development for Newark and the region. The university operates several outreach centers that provide direct technical assistance to the state's businesses with the goal of helping small and medium-sized companies. NJIT is also the home of New Jersey's oldest and largest incubator facility, and was one of the first institutions in the nation to adopt economic development as a fourth mission element, together with instruction, research and community service.

The Enterprise Development Center (EDC) at NJIT is New Jersey's largest high technology and life science business incubator, and one of the largest in the nation. EDC resident companies have attracted more than \$80 million in third-party funding since entering the incubator, and generated revenues of \$50 million last year. The approximately 90 member companies employ roughly 500 people.

The Career Edge

- NJIT was named in the top 1 percent for return on investment and 8th in alumni earning potential among public universities nationwide by *Payscale.com*.
- Students get a head start on their careers through cooperative education, salaried internships that relate specifically to their field of study.
- The 10 fastest-growing occupations for college graduates include NJIT's newest program areas—physician assistant and physical therapy—as well as computer-related occupations.
- Among the CEOs of the S&P 500 companies, engineering is the single most common undergraduate degree (22 percent of the group). More than half of the CEOs have undergraduate degrees in engineering, business management, science, math, or computing.

The Global Edge

The diversity in NJIT's student body and faculty prepares graduates to understand and succeed in the global marketplace.

The Technology Edge

NJIT has been designated one of the nation's most technologically sophisticated universities by Forbes.com and a Princeton Review survey and the university has received major funding from the National Science Foundation and the National Security Agency in recent years.

The Academic Edge

- NJIT named a Most Wired College by Princeton Review.
- NJIT was the first recipient
 of the Excellence in Technology Education Award presented by New Jersey Technology
 Council (NJTC), which annually recognizes outstanding technology companies and
 individuals who contribute to "growth, achievement, and excellence in diverse
 technology sectors of New Jersey."
- Forbes.com and a Princeton Review survey designated NJIT as one of the nation's
 most technologically sophisticated universities based on factors such as the ratio of
 computers to students, campus-wide and wireless networks, and technology-enhanced
 learning.
- NJIT has received major National Science Foundation (NSF) funding to define the next generation of computing applications. Most notable is the creation of SmartCampus, a wireless peer-to-peer, location-aware community system that immerses students in a world of wearable computers.
- NJIT has been designated a Center of Academic Excellence in Information Assurance (Homeland Security) Education by the **National Security Agency**.
- NJIT partners with Iowa State University in the Center for Information Protection (Homeland Security), an NSF-supported cooperative research center in information assurance.



About NJIT



The Regional Edge

New Jersey, with America's highest concentration of pharmaceutical, hi-tech, biotech, and medical device companies is the place to study technology. It has the nation's highest per capita number of engineers and scientists as residents, while also leading in per capita rate of patents issued. Further, the Newark-New York region is a living laboratory for architecture and building sciences, environmental engineering and transportation. .

The Research Edge

NJIT has been designated by the State of New Jersey as the Homeland Security Technology Systems Center and NJIT operates the world-renowned Big Bear Solar Observatory.

A History of NJIT

From the Industrial Revolution to the Information Age, New Jersey Institute of Technology has a rich history with its beginnings developing from the industrial age.


In 1881, an act of the New Jersey State Legislature, recognizing an urgent need, sought a home for what would be the state's technical school. The efforts of Newark's public and private sectors resulted with the opening of Newark Technical School, addressing the state's need.

Over time, the university expanded its curriculum and mission. In 1919, the university established baccalaureate programs in three engineering fields. By the middle of the 20th century, Newark Technical School was transformed into the robust Newark College of Engineering.

The post-war period was one of enormous activity with regular expansion of the campus, as

well as the introduction of doctoral level programs. In 1975, with the addition of the New Jersey School of Architecture, the institution had evolved into a technological university, emphasizing a broad range of degrees and dedication to significant research and public service. Newark College of Engineering, stronger than ever, remained intact, but a new university name -- New Jersey Institute of Technology – reflected the institution's expanded mission.

A broadened mission called for the creation of a residential campus and the opening of NJIT's first dormitory in 1980 began a period of steady growth that continues. Two new schools were established during the 1980s--the College of Science and Liberal Arts (1982) and the School of Industrial Management (1988). The Albert Dorman Honors College was established in 1994, and the College of Computing Sciences, was created in 2001. Beginning in 2009 the College of Architecture and Design was created to house the New Jersey School of Architecture and the new school of Art and Design.



Administration

Dr. Joel Bloom

President, New Jersey Institute of Technology

Appointed President of New Jersey Institute of Technology on January 12, 2012 by unanimous

vote of NJIT's Board of Trustees, Joel S. Bloom started his career in industry working as an economist.



He subsequently became an educator and administrator for the New York City public schools. Prior to coming to New Jersey, he worked as a research director and instructor at Teachers College, Columbia University.

In New Jersey, he managed state and federally-funded curriculum development and training centers for the state. From 1983 through 1990, Dr. Bloom served as assistant commissioner in the NJ Department of Education for the Division of General Academic Education. He was responsible for managing many of the education department's initiatives including competency testing, curriculum content standards, pre-school programs, establishment of 17 model effective schools, over 300 grants and contracts, and a \$24 million budget.

Immediately prior to his appointment as President, he served as Interim President from September 2011 until January 2012.

Prior to that, he was NJIT's Vice President for Academic and Student Services, as well as founding dean of the Albert Dorman Honors College.

Indeed, since joining NJIT in July 1990, Dr. Bloom has served the university in many capacities.

Promoted in 1996 to Vice President for Academi and Student Services, he was responsible for nine divisions of the university, including pre-college programs, enrollment management, continuing professional education, career development services, dean of student services, freshman studies, educational opportunity programs, library services, physical education and athletics.

Dr. Bloom was appointed as the first dean of the Albert Dorman Honors College in 1998, in addition to his vice president responsibilities. The Honors College enrolls over 650 students who come from 15 states and several foreign countries. The average SAT score is over 1340 and the majority of the incoming freshman class members graduated in the top 15 percent of their high school class. More than 50 percent of the Honors College students maintain a grade-point average higher than 3.5.

Dr. Bloom is chair of the Science Park Board, treasurer of the NJ President's Council, and treasurer of the NJEDge.Net Board. In addition, he serves as a member of the following boards: the Board for Communities and Schools, Newark Alliance, Philadelphia Alliance for Minority Participation, La Casa de Don Pedro, and the Association of Public and Land-grant Universities Presidents Council. Dr. Bloom has been the recipient of national and state education awards, as well as federal, foundation and corporate grant awards. He has published journal articles and presented papers on school improvement, curriculum development, college transition and student assessment.

Dr. Bloom holds a master's degree and a doctorate from Teachers College, Columbia University. He also earned master's and bachelor's degrees from Hunter College of the City University, New York City.

Charles J. Fey Vice President for Academic and Student Services



Dr. Fey joined NJIT in September 2012 with 39 years of leadership experience in student services as Vice President of Academic Support and Student Affairs.

At NJIT, he continues his commitment to creating a campus climate that promotes student achievement and student success. His personal philosophy of student engagement extends to the development of innovative programs that inspire challenging and engaging student experiences and encourage each student to reach for his/her dream and work until it is achieved.

Dr. Fey's strong record of accomplishments demonstrates his deep understanding of emerging issues and trends that affect metropolitan campuses and the students who attend them. In addition to his direct involvement with

students, Fey oversees numerous offices and departments at NJIT, including including Intercollegiate Athletics, Recreation and Intramurals, Physical Education.

Fey actively participates in student affairs business on a national level and holds or has held board positions in ACPA, NASPA, and APLU. He was the founding president of the Massachusetts College Personnel Association and was president of the Texas Association of College and University Personnel Association Fey has received numerous awards including the Esther Lloyd Jones Professional Service Award from ACPA; is a Diamond Honoree of ACPA's Foundation; twice received the Outstanding Service award from the Commission on Administrative Leadership of ACPA; and an exemplary service award from MCPA.

Fey earned his bachelor's degree in liberal arts and his masters of education degree in counselor education, college student personnel services, both from The Pennsylvania State University. He holds a doctorate in higher education administration from Texas A&M University.

Prior to NJIT, he was the Vice President for Student Affairs at The University of Akron; was Vice President for Student Affairs at University of Maryland, Baltimore County (UMBC); Dean of Students at the University of Texas at El Paso; served as Vice President and Dean of Student Life at Our Lady of the Lake University in San Antonio; Dean of Students at St. Mary's University, also in San Antonio; Associate Dean of Student Affairs at Keene (NH) State College; Director of Housing/Resident Life at Catholic University of America; and in numerous student affairs and other administrative posts at Newbury Junior College in Boston.

Married to Melba Ann Fey since 1985, Charlie and Melba have two daughters, Kelly Prestel, living in Boston, and Chelsea Fey, living in Arlington, VA and two sons, Lloyd Lopez and Matt Lopez, who live in San Antonio.

Administration

Lenny Kaplan *Director of Athletics*



Since taking over as head of NJIT's division of physical education and athletics in August 2000, Lenny Kaplan has been instrumental in guiding NJIT's reclassification to NCAA Division I.

First, Kaplan helped stabilize and expand a program that was entering its fourth year in Division II when he arrived in Newark. In late 2002, after discussions with then-President Dr. Robert A. Altenkirch and then-Vice President Dr. Joel Bloom, Kaplan took on the task of steering NJIT's programs into Division I, a process that reached fruition with the NCAA's granting active Division I status, with full championship eligibility effective September 1, 2009.

Throughout Kaplan's tenure, NJIT has enhanced the athletics program, particularly in areas that benefit the student-athletes directly. A hallmark in achieving that aim was

the Highlanders Athletics Campaign, which announced in the summer of 2009 that it had raised \$5.4 million against a goal of \$5 million. Of the \$5 million in the goal, \$3 million was for facilities, \$1.5 million for athletics scholarships, and \$500,000 for program support.

The sports offerings have expanded to its current 19 varsity programs, with the newest, men's lacrosse set to debut in 2015. Since 2004, NJIT has renovated its two main on-campus venues—Lubetkin Field at Mal Simon Stadium and the Estelle and Zoom Fleisher Athletic Center. Further, the newest facility, the Naimoli Family Athletic and Recreational Facility, a 25,600-square foot building opened in March 2011 as a heated and air conditioned space that includes indoor tennis courts used for intercollegiate competition.

On Kaplan's watch, the school signed a 10-year partnership to play all home baseball in the professional Bears and Eagles Riverfront Stadium and later agreed to host basketball in the Prudential Center, the downtown Newark home of the NHL's New Jersey Devils.

Under Kaplan's leadership, many teams achieved regional and national Division II ranking. Success for several women's teams was unprecedented, with basketball, tennis and soccer all reaching postseason play for the first time under his administration.

Additionally, men's volleyball captured a 2007 divisional championship in the Eastern Intercollegiate Volleyball Association and the next year reached the EIVA playoff semifinals hosted by eventual 2008 national champion Penn State.

In 2009-10, NJIT's first full year as an active member of NCAA Division I, the women's volleyball team and senior Sabrina Baby became the school's first national statistical champions at the Division I level, as team and individual leaders, respectively in digs per set. Baby was honored as NJIT's first CoSIDA Academic All-America in the Division I era, earning third-team national honors.

Christian Baumbach made history in 2009 when he was NJIT's first Division I individual sport conference champion, taking first place in the Great West Conference cross country race and in the prestigious IC4A University Division race, a competition held for the 101st time in 2009.

Kaplan guided the Highlanders into the all-sports Great West Conference and the women's tennis team won back-to-back GWC titles in 2011 and 2012. In 2012-13, both NJIT basketball teams captured GWC crowns, with the men winning their regular season title and the women's winning the GWC postseason tournament.

Two Highlanders men's basketball standouts—Isaiah Wilkerson (Class of 2012) and Chris Flores (Class of 2013)—received honorable mention on the Associated Press All-America team, the first such national honorees for NJIT at the Division Llevel.

Wilkerson continued his career as a professional in the NBA D-League and Flores and women's basketball star Rayven Johnson (Class of 2013) went overseas to professional careers in Germany.

In 2012-13, baseball pitcher Mark Leiter, Jr., was selected by the Philadelphia Phillies organization in the Major League Baseball First-Year Player draft and fellow pitcher Tripp Davis signed as a free agent with the Kansas City Royals organization.

In 2103-14, Marko Drijic became the first NJIT men's soccer player to be selected to the All-Region season honors from the NSCAA at the highest level, earning NSCAA/Continental Tire Division I Men's All-North Atlantic Region honors, while men's tennis player Markus Schultz advanced to the round of 16 at the 2013 USTA/ITA National Regional Championships, the furthest any NJIT tennis player has advanced at the ITA tournament.

Two members of the NJIT men's basketball team, Terrence Smith and Damon Lynn finished the 2013-14 season ranked in the top 4 in the nation—Smith third in individual field-goal percentage and Lynn fourth in 3-point field goals made. NJIT men's fencer David Kong whose weapon is the foil, earned a 16-place finish at the US National Championships and ranks 24th in the nation and 14th under 20. He placed 18th in the men's foil competition at the 2014 NCAA Fencing Championships, becoming the first NJIT fencer in 10 years to advance to the championships.

John Porteous became the first NJIT track and field athlete to qualify to the 2014 NCAA Track and Field Regional, earning a spot in the men's 400-meter hurdles.

Two NJIT sports, women's tennis and men's soccer, were invited to join automatic qualifying Division I conferences in their respective sports. Women's tennis is in the America East Conference, reaching the AEC final in 2014 and men's soccer is one of programs in the Sun Belt Conference, which is sponsoring the sport in 2014 for the first time since 1995.

Before coming to NJIT, Lenny Kaplan served 11 years at Manhattan College, where he began as Manhattan's director of operations and was assistant athletics director from 1991-2000.

Kaplan, a 1988 graduate of St. John's University with a degree in athletics administration, resides in Merrick, NY, with his wife, Nancy, and their sons, Michael and Joshua.

Athletics Senior Staff



Alexis Schug
Assoc. Director of Athletics/SWA
(973) 596-8452 schug@njit.edu



Tim Camp

Asst. Director of Athletics/Sports Information
(973) 596-8461 timothy.camp@njit.edu



Jayson Smikle
Assistant Athletic Director for Compliance
(973) 596-5278 jsmikle@njit.edu

Administration

Sports Medicine

NJIT sports medicine is moving forward with the growth of the Highlanders program. Head trainer Matt Koscs, MS/ATC, oversees the program, ably assisted by assistant trainers Paul Grayner, MEd/ATC; Melissa Maskery, MS, ATC; Brittany Vondran, MS/ATC; and, Kyle Tuohy, BS/ATC.



Matt Koscs, ATC, Head Athletic Trainer

Matt Koscs, who earned both his bachelor's and master's degrees from University of Delaware, has served NJIT as head trainer since July 2009, a year after he joined the staff as an assistant trainer.

As an undergraduate at Delaware, he was recipient of the Paris Delligatti Memorial Award for Excellence in Athletic Training. He earned his MS in Exercise Science from Delaware in 2008.

Prior to his arrival at NJIT, Matt served three years as the head athletic trainer at Hodgson Vocational Technical High School in Newark, DE, from 2005 to 2008.

In addition to his work at the high school level, he was head athletic trainer for the Delaware Dynasty semi-pro soccer team in Wilmington, as well as with the Kirkwood Soccer Club in New Castle in 2005 and 2006.

He was employed from 2005 to 2008 at Christiana Care Physical Therapy Plus, in Newark, DE, where he was an athletic trainer and was the Director of Athletic Training Services in a clinical setting.

He is a NATABOC certified athletic trainer, as well as holding additional certifications as a professional rescuer and in first aid.

He resides in Metuchen, NJ with his wife Kristin and daughters Eloise, Claire and Madeleine.



Paul Grayner, ATC, Assistant Athletic Trainer

Paul Grayner, who joined the NJIT staff as an assistant athletic trainer late in the 2008 calendar year, has a diverse background in athletic training, having served at the college and professional levels, as well as in a fitness center setting.

A graduate of Saint Leo College in Florida and holder of a master's degree from American University in Washington, DC, Grayner has served as both a head and assistant trainer in the past.

From the mid-1970s to the mid-1980s, he was a trainer in the minor league systems of the New York Yankees and New York Mets from 1977 to 1985 and in 1984 he was assistant trainer with the Mets. He later worked with the Long Island Knights professional basketball team.

At the collegiate level, he was head trainer at Division I Fairleigh Dickinson University in Teaneck, NJ from 1989 to 1998 and he earlier worked as an assistant trainer at Hofstra (1982-85) and Adelphi (1985) on Long Island before joining FDU as an assistant (1986-89).

In addition to his work in athletic training, Grayner is a financial services representative and a life insurance sales representative.

He resides in Dumont, NJ.



Brittany Vorndran, ATC, Assistant Athletic Trainer

Brittany Vorndran, who joined the NJIT staff as an assistant athletic trainer in the summer of 2012, earned her bachelor's degree, majoring in athletic training, from Bridgewater (MA) State University in 2010 and was the school's 2008-09 Athletic Training Student of the Year.

She earned her master's in Kinesiology at James Madison University in Harrisonburg, VA, in May 2012.

At James Madison, she worked with the cross country, track and field, tennis and cheerleading teams.

A resident of Millville, NJ, she has worked as a substitute teacher for the Millville Board of Education.



Melissa Maskery, ATC, Assistant Athletic Trainer

Melissa Maskery, who joined the NJIT staff as an assistant athletic trainer in the summer of 2013, earned her bachelor's degree, majoring in athletic training and minoring in strength and conditioning, from the

University of Delaware in 2011.

She earned her master's in athletic training at Temple University in May 2013.

As a graduate assistant, she worked in Philadelphia with several Division I teams at Drexel University and as an undergraduate, on the medical staff for Delaware's 2010 Division I Football Championship Series (formerly known as Division I-AA) national runner-up.

She has worked as a trainer at numerous summer camps and before coming to NJIT, she earned the 2013 Merit Award for Research in the College of Health Sciences & Social Work and was the recipient of Drexel University Dragon Award for Leadership.

She is married to Mark Mackey.



Kyle Tuohy, ATC, Assistant Athletic Trainer

Kyle Tuohy, a 2014 summa cum laude graduate of East Stroudsburg (PA) University, joined the NJIT athletic training staff in September 2014.

Tuohy, who will attend graduate school while working

at NJIT, won multiple awards from his alma mater, including the David Carylon Athletic Training Outstanding Student Award in May 2014.

He had varied clinical internship experience starting in the Fall Semester 2012 and continuing through his senior year.

His internships included stints with the East Stroudsburg women's basketball team; Parkland High School and Pen Argyl High School, both in Pennsylvania; the Tennessee Smokies professional baseball team, Class AA minor league affiliate of the Chicago Cubs; and Lafayette College in Easton, PA, where he worked closely with the Leopards football team in season and also worked with athletes from all in-season sports in the Fall Semester.

He holds several profession-related certifications, including from the National Athletic Trainers Association.



Louis Rizio, MD, Team Physician

Dr. Rizio is a board certified orthopedic surgeon and is fellowship trained in the field of sports medicine. He is a graduate of Rutgers and after earning his medical degree from the UMDNJ/New Jersey Medical School (recently

reorganized and renamed Rutgers Biomedical and Health Sciences), Dr. Rizio completed his orthopaedic residency at Tufts University in Boston.

Administration

He then completed a sports medicine fellowship at the University of Miami. During his fellowship, he was assistant team physician of the Miami Dolphins, University of Miami Hurricanes, and the Florida Marlins.

Dr. Rizio, who specializes in sports-related injuries, practices at the Sports Medicine and Orthopaedic Center in Livingston, NJ. Prior to starting his own practice, Dr Rizio was the Chief of Sports Medicine at the NJ Medical School from 2000-2005. He currently is a professional, college, and high school team physician.

In 2013, Dr. Rizio was honored by the magazine New Jersey Monthly on its "Jersey Choice Top Doctors" list.

Strength and Conditioning

There are many ways to make a team better and a vital path to improvement comes with the mantra "bigger, stronger, faster."

It's how teams get better from within by maximizing individual and team performance in competition. The Strength and Conditioning staff also works closely with the Athletic Training Staff in the areas of injury prevention and rehabilitation.

In the summer and fall of 2014, NJIT's Strength and Conditioning took new direction with the appointment of Bobby Fisk as Head Strength and Conditioning Coach and Drew Culp as Fisk's Assistant Coach.



Bobby Fisk, Head Strength & Conditioning Coach

Bobby Fisk, who was a basketball player in his own college days and coached the sport after college, comes to NJIT from Xavier University in Cincinnati, where he was assistant coach of strength and conditioning for

the entire Musketeers' program, which competes in the Big East Conference.

Fisk, a native of Schenectady, NY, spent over two years at Hobart and William Smith Colleges in Geneva, NY, where, as head strength and conditioning coach, he worked with successful teams, including women's soccer (William Smith College), which won the 2013 NCAA Division III National Championship; football (Hobart), which advanced to the 2012 Division III national quarterfinals and the regional finals in 2011 and 2013; and basketball, where Hobart reached the second round of the 2012 NCAA Tournament.

Moving to the Division I level with Xavier in 2013-14, Fisk worked with all 16 of the school's teams, with a primary assignment to women's basketball, men's and women's soccer, baseball, and men's and women's tennis.

He is a graduate of the State University of New York College at Oneonta (BS, Business Economics, 2008), Averett University of Danville, VA (MBA, 2010), and California University of Pennsylvania (MS in Exercise Science, Performance Enhancement & Injury Prevention, 2013)

As a student-athlete, Fisk was a men's basketball player at NCAA Division I UMBC in Baltimore for three years before transferring to Oneonta, where he was on the team for two years, serving as captain as a senior and earning All-State University of New York Athletic Conference honorable mention.

As a senior for Oneonta's Red Dragons, he finished 16th in the nation in Division III in 3-point shooting percentage (.441) and 22nd in 3-pointers made per game (3.2) as a senior at Oneonta.

After graduation from Oneonta, he entered coaching while pursuing his master's degree at Averett, serving that program as assistant men's basketball coach (two years) and head strength and conditioning coach (one year).

Having received his master's degree from

Averett in December 2010, he returned home to the Schenectady area and worked April 2011 to July 2011 as assistant strength and conditioning coach at nearby Siena College and with the minor professional basketball Albany Legends (head strength and conditioning coach).

Fisk holds multiple certifications and professional memberships.



Drew Culp, Assistant Strength & Conditioning

NJIT's head strength and conditioning coach Bobby Fisk named Drew Culp to be his assistant coach in September 2014.

Culp, who earned his bachelor's degree from Penn State University in 2010 and his master's degree from

Penn State in 2012, most recently served as a volunteer assistant strength and conditioning coach at nearby Seton Hall prior to accepting his position with NJIT.

At Seton Hall, Culp worked with the school's Big East Conference men's and women's basketball teams, as well as with the men's soccer team.

Between college and coming to New Jersey, Culp worked at Velocity Sports Performance in Irvine, CA. He was a Sports Performance Coach and Assistant Sports Performance Director. Specifically, he was the Head Strength and Conditioning Coach for the El Toro High School football team and also assisted in training National Football League combine athletes. He also offered private training to athletes in a range of sports and age levels.

Drew Culp was a graduate assistant strength and conditioning coach at Penn State, working with the Nittany Lions football team for over a year through preseason 2012 and working with 11 Olympic Sports teams in his final semester.

He holds multiple certifications, including both strength and conditioning and first aid and CPR.

Academic Enrichment



Sandra Taylor, Director of The Learning Center

Sandra Taylor was appointed as Director of The Learning Center in late September 2014 after serving as Interim Director for the previous 16 months.

She joined NJIT in January 2010 as Academic Advisor for Student-

Athletes working in NJIT's Center for Academic and Personal Enrichment (CAPE), which has since been renamed as The Learning Center.

She mentored student-athletes in the areas of academic support, personal development, leadership, and community service. She was instrumental in bringing the Chi Alpha Sigma Honor Society for student-athletes to campus and has been individually certified from the N4A (National Association of Academic Advisors for Athletics) as an academic advisor for student-athletes.

In May 2013, she was elevated to Interim Director of CAPE and presided over its transition to the Learning Center in August of 2014. The Learning Center provides academic support to all students, mentoring and workshops, tutoring in areas outside of math and writing, and testing accommodations for students with disabilities. She has served on NJIT's Strategic Planning, Academic Advising, Retention and Persistence, Customer Service, Student Satisfaction, and Athletic Oversight Committees.

Prior to joining NJIT, Taylor spent 17 years as a key member of the Manhattan College Department of Athletics. She earned both her bachelor's degree in secondary education and her master's degree in special education from Manhattan College and is working on her doctorate in educational leadership at St. Mary's University in Winona, MN.

Working in the athletics department at Manhattan, a founding member of the Metro Atlantic Athletic Conference, Taylor was Associate Director of Athletics and Senior Woman Administrator, having filled those posts from 1996 until joining NJIT in 2010,

Administration

For much of her time on the Manhattan staff (1995 to 2003), she was Chief Athletic Department Compliance Officer, with responsibility for Manhattan's adherence to NCAA Division I, MAAC and college regulations. She began her service at Manhattan as Athletic Department Ticket Manager, serving in that capacity from 1993 to 2003.

In her time at Manhattan, she served on numerous NCAA, conference and internal college committees, including service on the NCAA Division I Management Council from 2004 to 2007 and as chair of the NCAA Women's Lacrosse Committee from 2002 to 2006.

At the conference level, she chaired the MAAC Women's Basketball Committee from 1997 to 2009 and also served on four other sport committees, as well as on the MAAC Committee on Athletic Administration, with service as vice-chair in 2008-09.

Internally at Manhattan, her assignments included service on the Middle States Review in 2000 and on the NCAA Certification Committee.

Sandra and her husband, Ken, who is Associate Commissioner for Men's Basketball and Baseball at the MAAC, reside in Monroe Township, NJ, with their daughters, Katherine, who was born in May 2004, and Samantha, who was born in July 2009.



Mike Spisto, Eligibility Certification Officer/Academic Advisor for Athletics

Mike Spisto moved to administration as NJIT's Eligibility Certification Office/ Academic Adviser for Athletics in the Spring of 2013, working in the Center for Academic and Personal Enrichment (CAPE), now named

The Learning Center.

For the previous five years, he was the top assistant coach on the men's basketball staff, working with head coach Jim Engles in an association that culminated with the Highlanders capturing the 2013 regular season championship of the Great West Conference.

In addition to 14 years college coaching—five at NJIT—he served as Director of Athletics at the State University of New York at Delhi in the two years before he joined Engles' coaching staff with the Highlanders.

He had two stints as head coach at SUNY at Delhi sandwiched around three years as a Division I assistant with Rider and Albany (NY). He began his coaching career with two years an assistant at his alma mater. Division III SUNY Oneonta.

At Delhi, which is also an alma mater, he was head coach from 1999 to 2001, left to become a Division I assistant and then returned for another two-year stint as head coach from 2004 to 2006 before becoming AD at Delhi.

His head coaching record in four years at SUNY Delhi was 86-31 and both stints included championships and coaching awards. His first Division I coaching assignment came at Rider University in 2001-02, where he worked alongside Jim Engles as an assistant when Rider captured its first-ever Metro Atlantic Athletic Conference regular season championship.

Heading to the University at Albany (NY), he helped recruit the team that would win back-to-back America East Conference championships.

Spisto's coaching career began at Oneonta State following his 1997 graduation. In addition to his bachelor's degree from Oneonta, he earned an associate's degree from SUNY Delhi, as well as an MSS from United States Sports Academy.

He played at both Delhi and Oneonta and was allregion twice at Delhi, where he is the career assists leader. At Oneonta he was captain as a senior after winning an ECAC title his junior year.

Mike and his wife, Katie-Lynn, reside in Staten Island, NY, with their young children: sons Michael (9) and Christopher (6), and daughter Alyssa (2).

Remembering Joe Caiola



On June 29, 2014, NJIT athletics lost one of its top administrators, Assistant Director of Athletics Joe Caiola, who passed away unexpectedly at the age of 57 in Fort Myers, Florida.

As hard-working and vital a contributor as he was the department's day-to-day operation, more important to the many that knew him was the way Joe touched so many lives with his warm personality and kind spirit.

Born in Newark on February 16, 1957, Joe Caiola earned two degrees from NJIT, a Bachelor of Science, cum laude, with a major in engineering technology in 1980, and a Master of Science in Management in 1984. He previously earned an Associate in Applied Science in 1978 from Brookdale Community College (Lincroft, NJ) in 1978.

While he was an undergraduate at NJIT, Caiola was a two-year member of the men's basketball team. In his final college game on February 29, 1980, Joe exploded for a career-high 40 points against Concordia of New York. In addition to being Joe's personal career-best, that 40-point total is sixth on the all-time list for the Highlanders, who have fielded intercollegiate basketball teams since 1922.

Upon graduation from NJIT, Caiola embarked on a career in marketing and management in technical staff augmentation and contract engineering services. He held that position full-time for over a decade and later began working as a developer of single-family homes.

However, sports remained a passion for Joe and, along with his full-time work, he became a part-time coach in boys basketball in the mid-1990s.

Not long after, he returned to NJIT as an assistant men's basketball coach in 1997 and soon added responsibilities as an Assistant Director of Athletics. Having spent 17 years on the staff at NJIT, he was the longest-tenured employee of the department among administrators and coaches. At the time of his passing, Joe held the title of Assistant Athletics Director for Business, Facilities, and Events Management.

In addition to his work for NJIT, he was active in youth basketball and baseball in Edison, NJ, his hometown for the last 29 years of his life.

An avid bike rider who, on more than one occasion, rode from Edison to Newark and back, a round-trip of nearly 50 miles, Joe also continued to play recreational basketball in his 50s and played every year in the annual NJIT Alumni basketball games, which he helped organize. He played

throughout the most recent alumni game, held in February 2014.

Joe Caiola was a special person, universally well-liked among his NJIT co-workers and his friendliness and his kind spirit were evident almost immediately when he met new people.


He enthusiastically took on new tasks on the job, no matter how difficult, and he was always the first to help others. Many a co-worker could tell personal stories of how Joe helped them in a time of need.

He worked especially closely with the Highlander baseball program and often traveled to the team's away games. He was the administrator-incharge at several away Great West Conference baseball tournaments across the country and when NJIT hosted the 2013 Great West Conference Tournament, the last one for the GWC, he was Tournament Director, a post he also held when NJIT hosted previous baseball and soccer championship tournaments. Joe also accompanied other Highlander teams when they traveled to far away tournaments.

He is survived by his wife Carol and their two sons, Joe and Anthony. Both sons followed in their father's path, attending and graduating from NJIT. Joe, the elder of the Caiola brothers earned both bachelor's and master's degrees, while Anthony earned a bachelor's degree and played as member of the Highlanders baseball team for four years, completing his playing career in 2012.

His sons and their accomplishment were a special source of pride and joy for Joe. If you knew Joe well enough to speak to him regularly, you would hear news about all that his boys were doing as their lives progressed from high school all the way through college and entering the job market.

Joe is also survived by his parents, Nicholas and Filomena, and by his brother, Nicholas, Jr., in addition to numerous in-laws, nieces, nephews and cousins.



Athletic Administration & Coaching Staff

SENIOR ADMINISTRATION

Lenny Kaplan

Alexis Schug

Jayson Smikle

Tim Camp

Mike Siegel

Brian Callahan

ACADEMIC SUPPORT

Sandra Taylor

Mike Spisto

ATHLETIC TRAINING

Matt Koscs Paul Grayner Brittany Vorndran Melissa Mackey Kyle Tuohy Dr. Louis Rizio

COMPLIANCE

Alexis Schug

Jayson Smikle

Raquel Green

DEVELOPMENT

Darlene Lamourt

FLEISHER ATHLETIC CENTER

Shannon Abraham Jonathan Walker Danielle Dundas

SPORTS INFORMATION

Tim Camp

Stephanie Pillari

Courtney Caden

STRENGTH AND CONDITIONING

Bobby Fisk

Drew Culp

Director of Athletics Senior Associate Athletic Director

Associate Athletic Director/ Senior Women Administrator Assistant Athletic Director for

Compliance

Assistant Athletic Director for Sports Information

Faculty Athletic Representative Senior Women Administrator Assistant Director of Physical Education

Director of The Learning Center; Academic Advisor Athletics

Eligibility Certification Officer/Academic Advisor

for Athletics

Head Athletic Trainer Assistant Athletic Trainer Assistant Athletic Trainer Assistant Athletic Trainer Assistant Athletic Trainer Team Physician

Associate Athletic Director/ Senior Women Administrator Assistant Athletic Director for Compliance

Compliance

Compliance Coordinator

Development Officer for Athletics

Operations Manager Front Desk Receptionist

Assistant Athletic Director for Sports Information Assistant Sports Information Director

Assistant Sports Information Director

Head Strength and Conditioning Coach Assistant Strength and Conditioning Coach COACHING STAFF DIRECTORY

Head Coach Assistant Coach

Head Coach

Assistant Coach

Assistant Coach

Assistant Coach

Assistant Coach

Operations

Head Coach

Head Coach

Head Coach

Assistant Coach

Assistant Coach

Assistant Coach

Assistant Coach

Assistant Coach

Assistant Coach

Volunteer Assistant

Head Coach

Head Coach

Head Coach

Coach

Head Coach

Assistant Coach

Assistant Coach

Volunteer Divina

Assistant Coach

Volunteer Coach

Assistant Coach

Assistant Coach Assistant Coach

Director of Basketball

BASEBALL

Brian Guiliana Robbie McClellan Grant Neary

MEN'S BASKETBALL

Jim Engles Brian Kennedy Jesse Agel Dino Presley Jared Czech

WOMEN'S BASKETBALL

Steve Lanpher
Mark McCaleb
LaKea Jones
Epiphany Smith

MEN'S & WOMEN'S CROSS COUNTRY

Al Alonso John Crawford

MEN'S AND WOMEN'S FENCING

Yefim Litvan
Jason Henderson
Henry Kennard
Danielle Henderson

MEN'S SOCCER

Didier Orellana David Janezic Evan Brandsdorfer Chris Condron

WOMEN'S SOCCER

Mandi Risden Scott Waddell Tim Verschuren

MEN'S SWIMMING & DIVING

Michael Lawson Mark Albright Shawn Bryan Anthony Cacella

MEN'S AND WOMEN'S TENNIS

Ira Miller Livia Gherman

Gherman Assistant Coach

MEN'S AND WOMEN'S TRACK AND FIELD (INDOOR & OUTDOOR)

Al Alonso John Crawford Robert Willmott

.....

MEN'S VOLLEYBALL

Danny Goncalves Brennon Dyer

WOMEN'S VOLLEYBALL

Pete Volkert Ariel Scott Anthony Valbrun Alicja Pawelec Head Coach Assistant Coach Volunteer Coach

Head Coach Assistant Coach

Head Coach Assistant Coach Assistant Coach Volunteer Coach

18

NJIT & NCAA Division I


Beginning on September 1, 2009, the entire NJIT athletics program officially gained across-the-board active membership in NCAA Division I, completing a process that began officially in 2003.

NJIT, its teams and student-athletes enjoy the full benefits of Division I membership, including eligibility for Division I postseason championship competition and the inclusion of the Highlanders among the national Division I leaders in statistics maintained by the NCAA.

Within months of NJIT's active Division I membership, the school won its first national Division I statistical championships, as women's volleyball players Sabrina Baby led the nation in digs per set and her teammates captured the team crown for digs, as well.

The NCAA's decision to make NJIT a full member of Division I completed a specific timetable that required NJIT and its Department of Athletics to meet a series of annual benchmarks before proceeding to the next step in the process.

NJIT, which competed in NCAA Division II beginning in 1997-98 and in NCAA Division III for more than two decades before that, made its first formal move toward Division I reclassification with men's soccer paving



Daquan Holiday

the way in 2003. That move grew out of November 2002 meetings among then-President Robert A. Altenkirch, then Vice President Joel Bloom (who would later succeed Altenkirch as NJIT's President) and Director of Athletics Lenny Kaplan. From there came a proposal for Dr. Altenkirch to the Board of Trustees, which unanimously approved in February 2003 a plan to reclassify men's soccer to Division I. Little more than two years later, the NCAA approved NJIT's proposal to begin advancing its entire program to Division I.

Men's soccer achieved active Division I status in 2005 and NJIT women's soccer became postseason-eligible in 2007. The

NJIT & NCAA Division I



Damon Lynn

remaining programs also began reclassifying in 2005, with active status taking longer for an entire athletics program than under the single-sport- pergender track used for the two soccer programs.

In 2005-06 the lion's share of the competition for all but the men's soccer program came at the Division II level. In 2006-07, 2007-08, and 2008-09, NJIT's teams competed at the Division I level and fully complied with NCAA Division I rules, but were not eligible for championships at the top level.

Every facet of the program has been enhanced in the move to Division I with a special emphasis placed on studentathlete welfare. Facility upgrades have gone along with sports medicine staff expansion, a strength and conditioning program, and academic enrichment. NJIT has built a model NCAA Division I rules compliance regimen within its athletics program and across the entire university.

Further, the Board of Trustees embraced the transition to Division I as part of the University's strategic plan to enhance the quality of campus life for all students as NJIT makes the transition to

being a residential university.

NJIT's teams have competed throughout the United States, taking on opponents from schools that are instantly recognizable for their stature in academics and athletics.

NJIT student-athletes have faced opponents every lvy League institution, as well as the Patriot League, including Army and Navy, Buckell, Lafayette, and Lehigh.

The Highlanders have also competed against teams from every Division I conference with teams either in the Northeast or Mid-Atlantic States, including the America East, American Athletic, Atlantic 10, Big East, Colonial Athletic Association, Metro Atlantic Athletic, Mid-Eastern Athletic, and Northeast.

The eighth New Jersey-based institution in Division I, NJIT has competed against all seven of its home state peers, including Rutgers and Seton Hall.

In addition, Highlander teams have taken on squads from power conferences such as the ACC, Big Ten, Big 12, and Pac-12.

Two high-profile opponents, Maryland in men's soccer in 2005 and Penn State in men's volleyball in 2008, won national championships following the same regular seasons in which they faced NJIT.



Montana Mayfield

NJIT joined its first Division I conference in 2009-10 when the Great West became an all-sports conference and women's tennis captured back-to-back league titles in 2011 and 2012. In 2012-13, the final year of the GWC, NJIT men's basketball was regular season champion and NJIT women's basketball was GWC Tournament champion.

Moving on from the Great West, NJIT women's tennis joined the America East Conference in 2013-14 and finished as conference runner-up in 2014, the Highlanders' first try at the AEC title. NJIT men's soccer began play as a member of the Sun Belt Conference in 2014, with the Sun Belt champion earning an automatic qualifying berth in the Division I College Cup field.

Also in 2013-14, NJIT men's swimming and diving became one of three new members in the Coastal Collegiate Swimming Association (CCSA), a 15-member Division I association.

Athletics Facilities

The New Jersey Institute of Technology teams play home games and practice in a combination of facilities on campus and off.

The on-campus facilities include Lubetkin Field at Mal Simon Stadium for outdoor sports and the Estelle and Zoom Fleisher Athletic Center for indoor sports. In addition, NJIT in 2011 opened is the Naimoli Family Athletic and Recreational Facility, a multi-purpose indoor facility on the site of the former outdoor tennis courts.

Off-campus venues include Bears and Eagles Riverfront Stadium, a professional minor league stadium that is the home of NJIT baseball; the Prudential Center, home of the NHL Devils and NBA Nets, which has hosted selected NJIT basketball games; and, Branch Brook Park in Newark and Van Cortlandt Park in the Bronx, home sites for NJIT cross country. All except for Van Cortlandt Park are less than two miles from the NJIT campus.

Lubetkin Field at Mal Simon Stadium

The men's and women's soccer teams play their home games and practice on campus at Lubetkin Field at Malc Simon Stadium, a first-class venue for college soccer.

The field on the west end of NJIT's University Heights campus is an all-weather facility, with 24/7 availability for competition or practice. Outfitted with SprinTurf artificial grass in the summer of 2004, Lubetkin Field at Mal Simon Stadium also includes lighting for night contests, bleacher seating for more than 1,200 spectators, a press box and scoreboard.

The fully-enclosed facility, with its entrance a few feet opposite the entrance of the indoor Estelle and Zoom Fleisher Athletic Center, can take its place alongside any college soccer facility in the Northeast.

The home of Highlanders soccer served as the host site for the first-ever Great West Conference

women's soccer championship tournament in November 2009. Previously, NJIT hosted the three-day 2005 ECAC Division II women's soccer championship tournament.

In the fall of 2005, when the Northeast was hit with record rainfall, games went on without a hitch at Lubetkin Field, thanks to the quality of the surface. Indeed, with the rain disrupting schedules around the region, some crucial Big East contests involving Seton Hall were moved to NJIT's home field. Those games, too, went off without a hitch.



Lubetkin Field at Mal Simon Stadium

Estelle and Zoom Fleisher Athletic Center

The NJIT men's and women's basketball teams and men's and women's volleyball teams play their home games in the Fleisher Athletic Center gymnasium, while the swimming and diving team competes and practices in building's pool. The Fleisher Center also houses intercollegiate fencing, as well as all athletic department offices, varsity and general weight and fitness rooms, and the athletic training room.

In the summer of 2006, the gym underwent renovation to include installation of a new floor and baskets, new lighting, new sound system and new scoreboards, along with entirely new seating for approximately 1,500 spectators after the first phase of renovation. The back bay 'C gym' can be sectioned off from the main competition floor, making the facility useful for intramurals, physical education classes and campus recreation time, while being able to host multiple simultaneous events.

A six-lane swimming pool in Fleisher Athletic Center is home to the NJIT swimming and diving team. Fencing has its own area on the second floor of the building.

In addition to all athletic department offices, the Fleisher Athletic Center also houses the sports medicine staff in the Athletic Training Room and the varsity weight room, supervised by the head strength and condition coach. The building's third floor is home to a fitness center, which is open for use by all students and staff.



Athletics Facilities

The Naimoli Family Athletic & Recreation Facility

Opened in 2011, the facility is approximately 25,600 square feet. The Naimoli Family Center will be a multi-purpose space for athletics, community recreation, and gatherings involving large numbers of people.

Built on top of the old outdoor tennis courts adjoining the Fleisher Athletic Center, construction of this new building has been made possible, in part, by a generous gift from Vincent Naimoli '62, Chairman and CEO of Anchor Industries International and Chairman Emeritus/Founder of the Tampa Bay Rays major league baseball team.

The facility houses courts for tennis and is available for other athletic and recreational activities, including practice for basketball and volleyball. It is heated and air conditioned, with flooring appropriate for the intended athletics and recreational activities.

Its indoor tennis courts offer vital year round practice and playing opportunities for NJIT's intercollegiate tennis teams, which have been consistently successful in the transition to Division I. In 2011, the women's tennis team became NJIT's first conference championship team in the Division I era.




The Naimoli Family Athletic & Recreation Facility

Branch Brook Park and Van Cortlandt Park

A hallmark of the NJIT cross country program under veteran coach Al Alonso is its ability to host cross country competition that have made Highlander-sponsored races a popular destination for schools from throughout the New York/New Jersey area.

In 2009, NJIT hosted the Great West Conference championships at Van Cortlandt Park in the Bronx, and the course, which is home to some of the most prestigious events in the sport, is also the home venue for other annual NJIT-hosted races. Branch Brook Park, which is a public park of Essex County,

reaches into several towns, including Newark, with the park entrance less than a mile from the NJIT campus.



NJIT Athletics Weight Room at Estelle and Zoom Fleisher Athletic Center

Track Facilities

The NJIT men's and women's indoor track & field team trains at the Jersey City Armory which is home to a 6-lane indoor 200m track while the outdoor track & field team trains at the Nat Turner Park 6-lane outdoor 400m track.



Prudential Center

In October 2007, the Prudential Center ushered in a new era in sports and entertainment in Newark and the entire northern New Jersey area.

Prudential Center is the cornerstone in the revitalization and renaissance of downtown Newark. In addition to the arena, Newark will soon add scores of condominiums, restaurants, themed bars and mixed retail establishments. Prudential Center, one of the finest arenas in the country, is New Jersey's home for hockey, basketball, concerts and numerous other events.

A public/private partnership between the City of Newark and Devils Arena Entertainment made the \$375 million Prudential Center a reality that is changing the face of downtown Newark and making it a destination place for sports and live entertainment in the region.

"The Rock" is located about a mile from NJIT's University Heights campus and is known best as the home of the National Hockey League New Jersey Devils and the former home of the National Basketball Association New Jersey Nets.

The arrival of the spectacular Prudential Center nearly coincided with NJIT's arrival as an NCAA Division I institution--the first in Newark and the newest in New Jersey in more than 20 years. The Rock opened one year after NJIT began Division I competition as part of its NCAA reclassification which is now complete.

In the arena's inaugural year, NJIT played host to six basketball games on four dates, including four men's basketball games and two women's games. Included was the first women's basketball game in the building's history, when the Highlanders entertained Cornell on January 15, 2008.

The Highlanders hosted additional basketball games in subsequent years and have played there each year of the building's existence. Further, NJIT's club ice hockey team plays all of its home games

in the full-size Devils practice rink facility (AmeriHealth Pavilion), which adjoins the main arena and has an 800-seat capacity. And one of the special events held in the main arena is NJIT's annual commencement.

Athletics Facilities

Bears and Eagles Riverfront Stadium: Home of the NJIT Highlanders

Joe Torre, then the manager of the New York Yankees, visited New Jersey Institute of Technology on December 8, 2005 to herald a new partnership between NJIT's baseball team, the Highlanders, and Newark professional baseball.

Torre was on hand as the Highlanders signed a 10-year contract to play their home games at Bears & Eagles Riverfront Stadium in Newark.

"I think this partnership is nothing but aces," Torre said during a press conference at NJIT. "It's a partnership between two class organizations that will make for nothing but a lot of fun for everyone."

For the previous two years, the Highlanders played their home games at the stadium. But the team's longer-term commitment to play at the stadium came as NJIT elevated its baseball program to Division I.

"NJIT is bringing Division I baseball to this great stadium," said NJIT President Robert A. Altenkirch, "which will generate the highest level of excitement. It's a great partnership that allows NJIT to play intercollegiate baseball in a great facility, maybe the best for college baseball in the country."

Bears and Eagles Riverfront Stadium, the \$30 million state-of-the-art home of professional baseball in Newark, officially opened to the public on July 16, 1999.

With a seating capacity of 6,200 Bears and Eagles Riverfront Stadiums affords everyone in attendance an up-close view of the action. The ballpark also has 20 luxury suites, a picnic area, a party deck, a concert stage situated behind the outfield wall and a major league-caliber press box featuring two radio booths and two television booths.

The name, Bears and Eagles Riverfront Stadium, honors Newark's rich baseball history. The original Bears were a farm team for the New York Yankees up until 1949 and the Eagles were a very successful Negro League team that played in Newark until 1950.





About Newark







Newark: The Renaissance City

NJIT is located in the heart of New Jersey's largest city, Newark, with a population of over 300,000, making it the 65th-largest city in the United States. A major urban center, Newark is a city on the move.

Attractions in Newark include:

- The Prudential Center, a major indoor entertainment and sports venue housing New Jersey Devils hockey and major concerts and other premier events
- New Jersey Performing Arts Center
- The Newark Museum
- The Newark Public Library
- Symphony Hall
- Branch Brook Park
- Art galleries, restaurants, shopping
- The Ironbound neighborhood, renowned

for its dining and vibrant nightlife

• An urban architectural laboratory

Newark: New Jersey's College Town

Some 30,000 undergraduate, graduate, and professional students attend classes in the University Heights section, which is home to NJIT, Rutgers-Newark, Rutgers Biomedical and Health Services, and Essex County College.

Adjacent to NJIT to the east, is the Newark campus of Rutgers University and the two schools enjoy an exceptionally close and productive relationship. NJIT and Rutgers students have library privileges at both campuses. NJIT students may also enrich their educational experience by enrolling in Rutgers-Newark courses and in full degree programs in disciplines not offered by NJIT, such as art, music, geology, and psychology.

Each year, the two universities co-sponsor a common season of theatrical productions, as well as 'World Week', a joint program of honors colloquia, and a variety of other cultural and social activities.

NJIT also enjoys a cooperative relationship with its neighbor to the west in the University Heights area, UMDNJ, with several joint degree programs.

New Jersey/New York Metropolitan Region

NJIT and Newark are a part of a region that is a magnet not only to the rest of the United States, but also to the world.

In Newark and neighboring northern New Jersey alone, attractions such as the Prudential Center, New Jersey Performing Arts Center, Meadowlands Sports Complex, Red Bull Arena, Liberty Science Center, and numerous others are minutes away by car and in most cases accessible by public transportation. Literally dozens of shopping malls are within a 20-minute drive of Newark, as well.

Midtown Manhattan, with all that it and the rest of New York City offer, is less than 15 miles from the NJIT campus.

NJIT students have regular access to discount tickets for Broadway shows, museums, concerts, and sporting events.

The school also sponsors weekend trips throughout the northeastern United States, with activities such as skiing, boating, swimming, hiking, and more.

The spectacular Jersey shore is less than an hour away by car and winter sports are within a couple of hours drive to the west and north.

Sports & Entertainment Around Newark

NJIT, with its campus in Newark, NJ, sits in a region that abounds with major professional sports unlike any other in the United States and perhaps in the world. There are nine teams in the major professional leagues (MLB, NFL, NBA, and NHL) located in New York City, northern New Jersey and Long Island.

Only one of nine major teams is more than 25 miles from Newark, but most, including MetLife Stadium (Giants and Jets NFL football), Madison Square Garden (NBA Knicks, NHL Rangers), are much closer.

The three closest professional sports venues (listed below) are within three miles of NJIT's campus and can be accessed in a matter of minutes at low cost by public transportation, beginning with Newark Light Rail, from campus.


Prudential Center

The home of the National Hockey League New Jersey Devils is in downtown Newark at the corner of Mulberry and Edison streets, about one mile from the NJIT's University Heights campus.

Opened in October 2007, 'The Rock' is the centerpiece of the city's Downtown Core Redevelopment Project. In addition to NHL hockey, it has hosted numerous entertainment and sporting events, including NJIT basketball.

NJIT played basketball in the Rock in the inaugural year and in each year since. Indeed, NJIT hosted the first women's basketball game ever played in the Prudential Center on January 15, 2008 (NJIT vs. Cornell).

The arena, with full-capacity seating for 18,500 spectators, features a 4,800 square-foot exterior LED screen, as well as the latest in ice-surface technology and a gourmet restaurant overlooking the ice for Devils games. The building contains 850,000 square feet of space, 9,000 tons of steel, eight million pounds of structural steel and 25,000 cubic yards of concrete.



Sports & Entertainment Around Newark



Red Bull Arena

Located in Harrison, NJ, just across the Passaic River from Newark and less than three miles from the NJIT campus, the new home of the New York Red Bulls (opened in March 2010) sets the standard for soccer venues across North America.

The state-of-the-art soccer-specific facility is a major component of a multi-billion dollar development.

Red Bull Arena has a number of key design elements which give its seating bowl a close-to-the-action feeling and the unique stadium roof design extends from its leading edge over the entire seating bowl and then curve down to the concourse.

The overall seating capacity for soccer is 25,000, including 30 luxury suites (20 lower level and 10 upper level) and 1,116 club seats. Other amenities include three stadium clubs and two retail outlets.



Bears and Eagles Riverfront Stadium

Bears and Eagles Riverfront Stadium, the \$30 million state-of-the-art home of professional baseball and, since 2004, the home of NJIT Highlanders baseball, officially opened to the public on July 16, 1999. With a seating capacity of 6,200, "The Den" affords fans an up-close view of the action. The ballpark also has 20 luxury suites, a picnic area, a party deck, a concert stage situated behind the outfield wall and a major league-caliber press box.

In December 2005, NJIT and the Bears held a joint press conference to herald a new partnership that includes a 10-year deal that extends Bears and Eagles Riverfront Stadium as the home of NJIT Highlanders baseball.

Head Coach Jim Engles



Commitment, hard work, attention to detail. They are all familiar concepts in the world of sports.

When his players look at Jim Engles in his seventh season at the helm of New Jersey Institute of Technology men's basketball, they see those concepts put into action as the coach strives to build the Highlanders into a

consistently successful Division I program.

Since being introduced as NJIT's head coach in a press conference on April 10, 2008, he has remade the program, achieving important milestones on an ongoing upward trajectory.

Stepping in at NJIT for the 2008-09 season, he inherited a program that was 0-29 the year before, in its second season of Division I competition. On top of that, the top two scorers (the only double-figure scorers) and the top rebounder were gone from the winless team.

In that first year, the improvement was modest in terms of wins (one), but the specter of the program's long losing streak that covered parts of three years was put to rest. At least as important, Engles and his staff put in place a regimen that would set the tone for future improvement.

From one win in Engles' first season, the Highlanders won 10 in his second and 15 each in his third and fourth seasons. In his fifth season, 2012-13, NJIT men's basketball reached a level that would have been unimaginable just a few years before.

The 2012-13 team won 16 games, tops for the program since it began Division I competition in 2006-07. That was up one from the 15 the Highlanders reached the previous two seasons. But included in the record 16 wins was 6-2 record in the Great West Conference, which gave the

program its first championship in Division I.

Within the 16-13 overall record were losses in four games against teams from the vaunted Big East Conference. In defeat, the NJIT team gained credibility in the college basketball world at-large. There was a 64-63 loss at Providence that ended with NJIT taking a final shot that, had it gone in, would have produced an upset win. Later, there was an 8-point loss at St John's in a game the Highlanders trailed by a single point with 3:52 remaining. There was a 9-point loss at Seton Hall and a 10-point loss at Villanova.

After five years of upward win totals, mathematical reality in 2013-14 finally saw an Engles-coached team win fewer games than it had won the season before. Having won 16 games in 2012-13, NJIT made a small drop to 13 in 2013-14. But a look at the facts shows another great job from Engles and his staff. More than two-thirds of the points from 2012-13 were scored by players who were not on the 2013-14 team that won 13 games. Indeed, the 2013-14 Highlanders had no seniors and just two juniors.


Taking on his first head coaching position at age 39, Engles agreed to lead the Highlanders after having been an assistant coach at the Division I level for 18 years, the last five as the lead assistant at Columbia.

The hard work showed in small ways from the start of his first season with more competitive performances on the court and finally paid tangible dividends on January 21, 2009, with a 61-51 home win over Bryant that generated a torrent of positive local, regional and national coverage at the end of a long winless streak that stretched back to February 2007, 33 games before Engles was named head coach.

The new regimen paid more dividends in the second year (2009-10), as the Highlanders made the big jump from one win the previous season to 10, plus single-digit road losses to Rutgers of the Big East and Lehigh, which would make the 2010 NCAA Tournament as champion of the Patriot League.

The upward trend continued with a 15-win season in 2010-11, including a 9-3 finish in the Great West Conference,





good for second-place in the GWC outright. The Highlanders were 13-5 from January 8 on, including a 6-game winning streak from February 1 to February 19. Underlining the program's emerging consistency, NJIT did not suffer back-to-back losses after January 4.

Engles' work was recognized in several quarters, when he was one of just 11 coaches nationwide and one of just two outside of the BCS conferences to receive a vote in the AP Coach of the Year voting, won by Mike Bray of Notre Dame.

The website CollegeInsider.com tabbed Engles as its Great West Conference Coach of the Year and he was also one of 16 finalists for the 2011 Skip Prosser Man of the Year Award, also an honor bestowed by CollegeInsider.com.

The Highlanders reached the Great West Conference title game in 2012, falling to North Dakota (75-60).

Isaiah Wilkerson was named honorable mention All-America by Associated Press, thus becoming the first NJIT student-athlete named to an AP All-America team in the Division I era (since 2006-07). Wilkerson was voted Player of the Year in the Great West Conference and was a first-team All-conference pick for a second straight year. The 2012 NJIT graduate, one of Engles' first recruits has gone on to a pro career that continues in 2014-15.

NJIT won the Great West Conference regular season title in 2012-13.

Engles was one of 20 national finalists for the 2013 Skip Prosser Man of the Year award, which is presented by the website CollegeInsider.com. He also official Coach of the Year in the Great West Conference, as well as in selections by CollegeSportsMadness, CollegeInsider.com and CollegeHoopsDaily.com for the Great West.

Chris Flores was named National Association of Basketball Coaches (NABC) All-District 13 first-team, becoming the first NJIT player honored in the school's eight years of Division I competition. Flores also tabbed honorable mention All-American by Associated Press,

32

Great West Conference Player of the Year and also the consensus GWC Player of the Year in selections made by the media that pick their own GWC honorees, including: CollegeInsider.com, College Sports Madness, and CollegeHoopsDaily.com. Flores was one of six prospects who worked out for the Brooklyn Nets on in preparation for the 2013 NBA Draft and he is a professional player in Europe.

A 1990 graduate of Dickinson College, where he was a three-year letterwinner, Engles jumped into coaching at the Division I level in 1991 as a graduate assistant at Wagner College on his native Staten Island, NY. From that point on, he earned the respect of his peers throughout the region.

He became a full-time assistant at Wagner under head coach Tim Capstraw and remained with the Seahawks through the 1996-97 season, when he moved on to Rider University in Lawrenceville, NJ.

Engles stayed at Rider from 1997 to 2003, serving as the top assistant under head coach Don Harnum, who is now Director of Athletics at the school. Engles moved on to Columbia, where he joined the new staff under head coach Joe Jones in 2003-04.

In two of his stops—Wagner and Columbia, Engles was involved in noteworthy program turnarounds. And at Rider, he was with teams that averaged better than 15 wins per season in his six-year stint.

At Wagner, he was part of the best winning percentage turnaround in all of Division I basketball, as the Seahawks went from four wins in 1990-91 to 16 wins in 1991-92, his first season as a full-time coach. A year later, Wagner played for the Northeast Conference championship on national television and won a school-record 18 games.

At Columbia, he was part of a new staff that achieved instant results upon its arrival in 2003-04. The previous season, Columbia was 2-25 overall and winless in 14 Ivy League games. In Engles' first season, the Lions produced a 10-17 overall record, including a 6-8 mark in the Ivy League.

In 2006-07, Columbia posted a 16-12 record, the program's best in 15 years. In 2007-08, the Lions were 14-15 overall, plus 7-7 in the Ivy for a second straight year, matching the program's best league record since it was 10-4 in 1992-93.

His six-year run at Rider included the 2001-02 Metro Atlantic Athletic Conference regular season title with a 13-5 conference record and Rider's first-ever berth in the postseason National Invitation Tournament (1998 after an 18-win regular season).

Engles, who starred at St. Peter's High School on Staten Island has strong basketball bloodlines. His grandfather, Ken Engles, was a player and coach at Georgetown. And Jim's uncle, John, was a star at Penn under Hall of Fame coach Chuck Daly.

Jim and his wife, Meegan, reside in Convent Station, NJ, with their two daughters, Kelcie and Ryenn.

Jim Engles	Year-by-Year a	at NJIT
0	****	Ψ .

Season	Won	Lost	Notes
2008-09	1	30	
2009-10	10	21	
2010-11	15	15	One of 11 receiving a
			vote for AP National
			Coach of the Year
2011-12	15	17	Great West Conf.
			championship game
2012-13	16	13	Great West Conf.
			champion; GWC
			Coach of the Year
2013-14	13	16	

Assistant Coach Brian Kennedy



Brian Kennedy joined the Highlander men's basketball coaching staff in August of 2012 as an assistant under Jim Engles.

Kennedy has a rich background in basketball, dating back to his days as a player, first at Princeton University (1987) and later Monmouth (1988 through 1990), eventually serving as the Hawks' team captain.

Kennedy remained in basketball

after graduation from Monmouth, working with his family's basketball business, the Hoop Group, which later became the largest corporation dealing with camps, player development and tournaments.

Kennedy took his first job as an assistant coach in 1997 at DePaul University, joining the staff headed by his uncle Pat. In his five seasons in Chicago with the Blue Demons, Kennedy helped DePaul get back to the NCAA Tournament in 2000, the school's first appearance in March Madness in almost a decade. He also helped to guide the ascent of former DePaul players Quentin Richardson and Bobby Simmons into the NBA.

In 2002, Kennedy went back to the business world and spent seven years as a financial advisor for UBS and as a sales trader and investor for Institutional Equities in Connecticut.

Kennedy returned to his family business and served as an athletic director for The Hoop Group, but has now decided to return to coaching, joining the NJIT coaching staff.

Kennedy's brother Rob is the highly respected President of The Hoop Group and is a fine television basketball analyst for several different broadcasting organizations, including ESPN Full Court and Comcast.

Assistant Coach Jesse Agel



Jesse Agel, a coach at the Division I level since 1988 and head coach at Brown University from 2008 to 2012, joined the NJIT men's basketball coaching staff in July 2013.

Agel, who graduated from Stuyvesant High School in New York City and later from the University of Vermont in 1984, brings a thick resume of accomplishment with him to NJIT.

"This is a great situation for us because he is a veteran coach who has experienced a lot of success at the Division I level," said Engles, the consensus 2012-13 Great West Conference Coach of the Year, who has led NJIT since 2008 and was a Division I assistant himself from 1991 until taking over the Highlanders. "He knows how to build programs, as a head coach and as an assistant, and he will be able to help us in every aspect."

Entering the coaching ranks in Vermont, Agel led Harwood Union High School, coincidentally nicknamed the Highlanders, to a state championship and 21-2 record one season. He joined the UVM staff in 1988 as an assistant coach and was promoted to associate head coach of the Catamounts in 1996.

During that time he played an integral part in Vermont's rise to become arguably the best mid-major Division I program in the East for a four-year period in the early 2000s.

Each year from 2001-02 to 2004-05, captured an America East Conference championship, winning the regular season in 2001-02, three straight America East tournaments from 2003 to 2005 and a regular season title in 2004-05 for a regular season/postseason double in 2004-05.

During that run, Vermont had the America East Conference Player of the Year for four consecutive seasons. The Catamounts qualified for three consecutive NCAA Division I Tournament appearances, going to the Big Dance in 2003, 2004 and 2005, highlighted by a first-round upset win in 2005 against Syracuse, 60-57 in overtime. Sports Illustrated named that win over Syracuse, two years removed from winning the 2003 National Championship, as the sixth-greatest college basketball upset of the 2000s.

During Agel's last six years at Vermont, the program had 37 awards for individual players on the America East Conference Academic Honor Roll.

The head coach of Vermont, Tom Brennan, who retired in 2005, relied heavily on his associate coach, Agel, for all aspects of the Vermont program, which was the most successful in school history, setting new school records for wins each year in the magical run.

Two of the top basketball writers in the country praised Agel for his work outside of the spotlight. Wrote Bob Ryan of the Boston Globe in April 2005: "It was no secret that coach Brennan had his own M.O, what with his daily morning radio show and all, and that Agel was indeed Vermont's chief tactician." John Feinstein of the Washington Post echoed Ryan and added: "Brennan would be the first to tell you that his long-time assistant coach Agel does most of the planning and scouting and technical coaching."

Following Brennan's retirement from Vermont, Agel moved on to Brown, becoming an assistant coach at the Providence, RI, Ivy League University in 2006-07, assisting head coach Craig Robinson.

In Agel's two years as Brown's top assistant, the Bears set a school record for wins in a season, with 19, good enough for the fourth national postseason tournament bid in Brown men's basketball history that dates back to 1900. In that 19-win season in 2007-08, Brown did something that is practically unheard of in the Ivy League, sweeping Princeton and Penn, the league's historically dominant programs, 4-0.

Promoted to head coach when Robinson was named head coach at Oregon State in 2008, Agel guided Brown to a win over Princeton in his first year as head coach and also led the Bears past Harvard and its star, the future NBA sensation Jeremy Lin. Brown also won games against opponents from the highly-regarded Atlantic 10 Conference in back-to-back years under Agel, who recruited three All-Ivy players in three years, as well as the 2011 Rookie of the Year and a CoSIDA Academic All-American.



Assistant Coach Dino Presley



A veteran of 21 years as a college basketball coach, including 10 in the highly-competitive Atlantic 10 and Conference USA, Dino Presley signed on as an assistant coach with the Highlanders in the summer of 2014.

Presley came to NJIT from Marshall University in Huntington, WVA, where he was an assistant coach from 2010 until earlier in 2014 with the Conference USA program.

Included in his time with the Thundering Herd were back-to-back 21-win seasons and Marshall's first postseason tournament appearance in 24 years, a spot in the 2012 National Invitation Tournament.

A graduate of Kutztown University in Pennsylvania, Presley was a student assistant at the Division II school before landing a spot on the staff of Division I Hampton for the 1994-95 season.

The Philadelphia product then went home to coach at Parkway High School in the city and also in the renowned Sonny Hill League in the mid and late 1990s.

Staying in Philly, he returned to the Division I ranks, coaching at Drexel University for four years before heading south to Towson University in Maryland.

By then, Presley had forged a reputation as a strong recruiter, with Drexel's recruiting classes named best in the America East (Drexel's conference home at the time) his last two years with the Dragons.

He was recruiting coordinator at Towson and held the same title at his next stop, East Carolina, where he coached for two seasons before returning to Maryland in the same role at University of Maryland Baltimore County (UMBC)

Moving to upstate New York and St. Bonaventure of the Atlantic 10 Conference, Coach Presley had a hand in the recruitment of Andrew Nicholson, the star player on the Bonnies' 2011-12 Atlantic 10 champions and NCAA Tournament qualifiers. Nicholson, who was A10 Freshman of the Year and later conference Player of the Year, was taken 18th overall by the Orlando Magic in the 2012 NBA draft.

After four years in Olean, NY, with the Bonnies, Presley went to Marshall in West Virginia, where he worked from 2010 to 2014.

Director of Basketball Operations Jared Czech



Jared Czech joined the NJIT men's basketball coaching as Director of Basketball Operations in the summer of 2014.

The resident of South Plainfield, NJ, a 2013 graduate of Manhattanville College in Purchase, NY, spent the 2013-14 season as a graduate manager at the University of Denver, where he assisted head coach Joe Scott with the Pioneers Division I program. Coach Scott, in addition to leading the Denver

program, is also the former head coach at Air Force and Princeton.

First involved with coaching when he was a high school student at Rutgers Prep, Jared entered college coaching as a student assistant at Manhattanville, which plays in NCAA Division III.

He also coached AAU basketball with the NYC Gauchos, an organization that has countless alumni who went on to play college basketball and some who have gone on to play in the NBA, including emerging superstar Kyrie Irving of the Cleveland Cavaliers.

Beginning in May 2012, when he was an intern, Czech has worked for the Hoop Group, the world's largest basketball instruction organization.

Czech was a member of the men's lacrosse team during his undergraduate days at Manhattanville.

2014-15 Roster

	NUMERICAL										
NO.	NAME	YR	ΗТ	WT	POS	HOMETOWN/HIGH SCHOOL (LAST COLLEGE)					
0	Ky Howard	Jr	6-3	185	G	Philadelphia, PA/The Shipley School					
2	Tim Coleman	So	6-5	210	F	Union, NJ/St. Anthony, Jersey City					
4	Montana Mayfield	So	6-0	170	G	Philadelphia, PA/Abington Friends School					
5	Damon Lynn	So	5-11	165	G	Hillside, NJ/Union Catholic					
10	Daquan Holiday	Sr	6-8	205	F	Allentown, PA/William Allen					
11	Winfield Willis	Jr	6-0	180	G	Baltimore, MD/St. Paul's School (Clarion)					
15	Terrence Smith	Jr	6-6	195	F	Fort Lauderdale, FL/Dillard					
22	Odera Nweke	Sr	6-5	220	F/G	Richmond, TX/BF Terry					
23	Osa Izevbuwa	So	6-3	230	G	Staten Island, NY/McKee/Staten Island Tech (Williston State)					
24	Emmanuel Tselentakis	Jr	6-5	205	G	Thessaloniki, Greece/American College of Anatolia (Saint Louis)					
25	Rob Ukawuba	So	6-3	210	G	East Brunswick, NJ/East Brunswick					
33	Vlad Shustov	RFr	6-10	225	F	Tomsk, Siberia, Russia/Absegami (NJ) HS					
	Chris Jenkins *	So	6-4	215	G/F	Hillside, NJ/Gill St. Bernard's (Hofstra)					
				ΑL	PHAB	ETICAL					
NO.	NAME	ΥR	ΗТ	WT	POS	HOMETOWN/HIGH SCHOOL (LAST COLLEGE)					
2	Tim Coleman	So	6-5	210	F	Union, NJ/St. Anthony, Jersey City					
10	Daquan Holiday	Sr	6-8	205	F	Allentown, PA/William Allen					
0	Ky Howard	Jr	6-3	185	G	Philadelphia, PA/The Shipley School					
23	Osa Izevbuwa	So	6-3	230	G	Staten Island, NY/McKee/Staten Island Tech (Williston State)					
5	Damon Lynn	So	5-11	165	G	Hillside, NJ/Union Catholic					
4	Montana Mayfield	So	6-0	170	G	Philadelphia, PA/Abington Friends School					
15	Terrence Smith	Jr	6-6	195	F	Fort Lauderdale, FL/Dillard					
22	Odera Nweke	Sr	6-5	220	F/G	Richmond, TX/BF Terry					
33	Vlad Shustov	RFr	6-10	225	F	Tomsk, Siberia, Russia/Absegami (NJ) HS					
24	Emmanuel Tselentakis	Jr	6-5	205	G	Thessaloniki, Greece/American College of Anatolia (Saint Louis)					
25	Rob Ukawuba	So	6-3	210	G	East Brunswick, NJ/East Brunswick					
11	Winfield Willis	Jr	6-0	180	G	Baltimore, MD/St. Paul's School (Clarion)					
	Chris Jenkins *	So	6-4	215	G/F	Hillside, NJ/Gill St. Bernard's (Hofstra)					

^{*} will sit out the 2014-15 season due to NCAA transfer rules



Ky Howard Jr 6-4 185 G

Philadelphia/The Shipley School



2013-14: Third in scoring (9.1 ppg); third in rebounding (4.2 rpg); first in assists (NJIT DI-record 105; 3.9 apg) ... Played in 27 of the team's 29 games and started 26 ... Led the rebounding in 3 games, assists in 15 games, blocks in 3 games and steals in 2 games. ... Scored in double-figures 10 times, with two double-figure rebound games. ... Team-leading 10 rebs, plus 7 pts, 5 assists at UMES (2/19) ... 15 pts, 5 assists vs. Duquesne (1/29) ... 13 pts, 7 rebs, 5 assists at Delaware State (1/27) after 16 pts, 5 rebs, 4 assists at Penn (1/25) ... 11 pts, 7 rebs at NC A&T (1/18) ... 9 pts, 4 rebs, 3 assists at Hofstra (12/20) in essentially 1 half. Dealing with flu-like symptoms, he played 5 ineffective 1st-half minutes but got 7 pts in 18 mins in the second ... Tied career-best 7 assists in 35 minutes with just one miscue at Butler (12/28) ... 11 pts vs. Holy Cross (12/21) ... Back starting vs LIU Brooklyn (12/12) and scored 17 (8-11 FG) ... Returned as a reserve vs. Seton Hall (12/12) after missing 2 games injured ... DNP (injured) vs. Maine (12/4) and UMass Lowell (12/7) ... 6 assists, 0 turnovers vs. UAlbany (12/1) ... 17 pts (career-high), 9-10 FTs, 7 rebs, 4 assts vs. CCSU (11/26) ... 11 pts. 7 rebs. 6 assists at Maine (11/19) ... scored 13 at Army (11/15) including traditional 3-pt play that gave NJIT a 2-possession lead in last half-minute of win ... 15 at UAlbany on 6-7 from floor.

2012-13: CollegeHoopsDaily.com Great West Conference Rookie of the Year ... CollegeSportsMadness.com Freshman of the Year in Great West ... Official Great West Conference All-Newcomer team, while being a finalist

for the Newcomer of the Year and Sixth Man awards (conference included non-freshmen for official newcomer awards). ... Double-digit scorer 8 times... Led team in rebounding 7 times and grabbed 8+ boards 6 times... Started for the injured Ryan Woods at UTPA (3/9) and logged 8 pts, 8 rebs, 3 assists, 3 steals in a season-high 35 minutes... Terrific all-around game vs. New Orleans (2/23), posting 9 points, 8 rebounds and a season-high and game-high tying 7 assists; also 2 steals... Finished one rebound shy of a double-double with 10 points and a game-high 9 boards at Chicago State (2/9)... Logged 6 assists and a game-high tying 6 rebounds to go with 9 points and 2 steals at Colgate (2/6)... 12 points (4-7 FG, 4-4 FT) vs. UTPA (1/26). ... 11 points (3-4 FG) to go along with 4 rebounds and 2 assists in 33 minutes at New Orleans (1/21)... Posted 10 points (4-8 FG, 2-2 3PT) at Fairleigh Dickinson (1/14) ... 11 points and 8 rebounds in 26 minutes at Utah Valley (1/5)... Tallied 9 points while again grabbing 8 rebounds for a second straight game vs. St. Francis Brooklyn (12/30)... Grabbed a team-high 8 rebounds at Villanova (12/28)... Earned his 1st NCAA start at St. John's (12/1) ... 16 points (7-10 FG) vs. Lyndon State (11/27)... 10 points (3-4, 2-3, 2-2) with 6 rebounds vs. South Carolina State (11/24)... Got first 9 NCAA points plus 7 rebounds vs. Eastern Nazarene (11/12).

Prior to NJIT: Attended St. Thomas More Prep (CT) in 2011-12 and was New England Preparatory School Athletic Council (NEPSAC) honorable mention. ... High School: All-time leading scorer (1,261 points) at The Shipley School in Bryn Mawr, PA. ... Main Line Player of the Year ... played AAU ball for Team Phenom. ... also a member of the football and cross country teams.

Personal: Aidien Kyran Howard. ... son of Joanne Davis-Howard and Maurice Howard. ... business mgt major. ... Father played in college at Maryland and was a 1976 2nd round pick of the Cleveland Cavaliers. Also played for the New Orleans Jazz. ... brother (Ashley) is an assistant coach at Villanova.

Career Highs

Points: 17 vs. LIU Brooklyn – 12/12/13; vs. Central Conn. - 11/26/13Rebounds: 10 at UMES – 2/19/14; at Saint Francis (PA) – 1/4/14Assists: 7 at Butler – 12/28/13; vs. New Orleans – 2/23/13

Blocks: 1 - 8 times

Steals: 3 at Texas-Pan American – 3/9/13 (DI high); vs. CCNY – 12/22/12 3-pointers: 2 at FDU – 1/14/13; vs. SC State – 11/24/12

Minutes: 35 at Delaware State – 1/27/14; at Butler – 12/28/13; at Texas-Pan American – 3/9/13

Yr	GP/GS	FG-FGA	%	3FG-A	%	FT-FA	%	Reb-Avg.	Pts-Avg.	A-Blk-Stl
2012-13	29/3	80-173	.462	6-18	.333	44- 82	.537	132-4.6	210-7.2	67- 4-22
2013-14	27/26	79-178	.444	4-7	.571	84- 125	.672	113-4.2	246-9.1	105-4-19
Career	56/29	159-351	.453	10-25	.400	128-207	.618	245-4.4	456-8.1	172-8-41





Tim Coleman

6-5 210 F Union, NJ/St. Anthony HS (Jersey City)



Rookie provided versatility, toughness, and ingrained understanding of what it takes to be part of a winning team (won 93 of last 95 HS games).

2013-14: Appeared in 24 of team's 29 games, with 11 starts (DNP in 5 games due to injury (12/28 through 1/16) ... Second on the team in rebounds per game (4.9), blocked shots (29) and steals (28) ... Shot 74 percent at the foul line, fourth-best among players with at least 43 made. ... Had between 5 and 9 rebounds 12 times. ... Filled the box score with 13 pts, 14 rebs, 6 blks, 5 assts vs. NAIA Fisher (2/22) ... 9 pts at UMES (2/19) ... 13 pts, 8 rebs vs. US-CAA member UMFK (2/12) ... 13 pts, 5 rebs, 4 blocks vs. DIII Wheelock (2/6) ... 10 pts, 7 rebs, 3 blocks, 3 steals at Delaware State (1/27) ... Returned to the lineup as a sub at NC A&T (1/18; 7 pts, 4 rebs, career-high 4 steals in 17 mins) ... did not dress since St. Francis Brooklyn (12/23) due to injury sustained in practice and missed 5 games ... 8 pts, 7 rebs, 3 stls at Seton Hall (12/10) ... 13 pts, 6 rebs vs. UMass Lowell (12/7) ... 13 pts. 9 rebs vs. Maine (12/4) ... 12 pts, 6 rebs vs. CCSU (11/26) ... 11 pts, 6 rebs off bench vs. Lafayette (11/23) ... second start, 15 pts (6-10 FG) at UNH (11/17) ... Came off bench for team-best 6 rebs at Army (11/15) ... first start at UAlbany (5 pts in 19 mins on 11/12) ... Came off the bench in opener at Tulane (18 mins on 11/8)

Prior to NJIT: Coleman, a resident of Union, NJ, is a graduate of St. Anthony High School in Jersey City, where he was coached by Bob Hurley, a 2010 inductee into the Naismith Memorial Basketball Hall of Fame. Indeed, St. Anthony with over 1,000 wins and 27 state championships in Coach Hurley's 40-year tenure, is part of the conversation whenever experts discuss the greatest high school programs in the sport's history. ...Coleman, who was born in Newark in 1995, played on Friar teams that won the NJSIAA State Tournament of Champions following his sophomore and junior years and he entered his final high school game (a defeat in the Non-Public 'B' final) having been on the winning side in 93 of the previous 94 games. ... As a senior for St, Anthony, Coleman averaged 8 ppg and 5 rpg. One of his memorable efforts came in the New Jersey Non-Public 'B' North title game vs. fellow Jersey City power, Hudson Catholic, which entered the tilt with one loss. St. Anthony, ranked 1st in the state at the time, would defeat 2nd-ranked Hudson decisively, 57-42. ... Against a Hudson Catholic front line led by Top 75 national recruit Reggie Cameron, a 6-foot-8 power forward now at Georgetown, Coleman came up big. On that night, the 6-5 Coleman matched Cameron in points (12) and rebounds (10) and also posted a game-best four blocked shots. Coleman also grabbed 9 rebounds in a regular season tilt against nationally-ranked St. Benedict's Prep of Newark.

Personal: Timothy James Coleman. ... son of Genene Ware and Erwin Coleman. ... undecided major. ... born 1/4/95 in Newark, NJ.

Career Highs

Points: 15 at New Hampshire – 11/17/13
Rebounds: 14 vs. Fisher – 2/22/14
9 vs. Maine -12/4/13 (DI high)
Assists: 5 vs. Fisher – 2/22/14
3 at UMass Lowell – 2/3/14 (DI high)
Blocks: 6 vs. Fisher – 2/22/14
4 vs. Holy Cross – 12/21/13 (DI high)
Steals: 4 at NC A&T – 1/18/14
3-pointers: 2 vs Central Conn – 11/26/13
Minutes: 30 vs UMass Lowell - 12/7/13

Yr	GP/GS	FG-FGA	%	3FG-A	%	FT-FA	%	Reb-Avg.	Pts-Avg.	A-Blk-Stl
2013-14	24/11	61-147	.415	10-33	.303	57-77	.740	117-4.9	189-7.9	30-29-28





Damon Lynn So 5-11 165

Hillside, NJ/Union Catholic HS



First name is pronounced dah-MONN

G

2013-14: Led NJIT in scoring at 17.2 ppg, the highest individual average in the school's DI era (8 seasons, beginning in 2006-07) ... His 500 points were second-highest in DI era, topped only by Isaiah Wilkerson's 517 in 32 games in 2011-12. ... School-record 107 3-pointers, topping the old mark of 84 in the 23rd game ... With the 3-point basket in existence for its 28th season, Lynn's 107 3s are fourth-highest in NCAA DI history for a freshman. The record is held by Stephen Curry (Davidson, 2006-07) with 122, followed by Tajuan Porter (Oregon, also in 2006-07) with 110 and Keydren Clark (Saint Peter's, 2002-03) with 109. ... Lynn also completed his freshman season averaging 3.69 3-point baskets a game, which is 6th-best all-time among freshmen for the rule that was in its 28th season. ... Led NJIT in scoring 16 times, in rebounds 3 times, in assists 7 times and in steals 9 times ... Scored over 30 points once, 20-29 points 10 times and 10-19 points 14 times, with double-figures in 24 of 29 games. Three of his four single-digit scoring games came within a 4-game span December 7 to December 21. ... Team season leader with 35 steals and was second with 60 assists. ... His .778 free throw percentage was second among NJIT players with at least 40 made. Made a team-leading 91 in 117 attempts. ... 24 pts in season finale vs. NCCU (2/25), 6 steals, tying NJIT DI record ... 27 pts (8-13 FG; 7-11 3FG; 4-5 FT, including tying and winning with 2.3 secs left) at UMES (2/19) ... 12 pts. including dagger three in overtime, plus 3 steals in playing all 45 minutes of OT win at Delaware State (1/27). Fought

through hard-luck shooting night ... 25 pts (7-11; 3FG, 3rd highest for NJIT in DI era—since 2006-07—topped only by his school record 9 in the previous game) at Penn (1/25) ... NJIT DI record with 34 points (10-20 FG; school school-record 9 threes-18 attempts; 5-7 FT) at North Carolina A&T (1/18) ... In addition, NJIT record (all divisions; old record of 8 was done by DIII All-America Clarence Pierce twice—1994 and 1995) ", 19 pts (4-10 3FG) at NCCU (1/16), plus team-high 6 rebs. ... Team-high 18 pts, 5 rebs at Saint Francis U (1/4) ... Team-high 20 pts at Hofstra; tied existing NJIT record with 6 3s vs. a DI opponent ... Team-best 11 pts at Butler (12/28) ... 13 pts, 6 rebs at St. Francis Brooklyn (12/23) ... team-high 16 pts (4-9 3-pt FG) at Seton Hall (12/10) ... 19 pts, 4 assists vs. Maine (12/4) ... 24 pts vs. UAlbany (12/1) ... 18 pts vs. Central Conn—12 in last 1:14 on 4 3-pointers, plus 6 rebs (11/26) ... 21 pts, including go-ahead 3 with 1:05 left in OT vs. Lafayette (11/23); added 5 rebs ... 24 pts (6-10 FG; 4-7 3FG; 8-9 FT)—14 in 1st half at Maine (11/19) ... 13 pts—10 in 2nd half at New Hampshire (11/17) ... game-high 27 pts in win at Army (11/15) ... broke onto the college scene with 21 pts at Tulane in opener (11/8). ... Fourth freshman to score at least 20 vs. a Division I opponent since NJIT began DI competition in 2006-07 (feat had been done 9 times prior; 6 by Chris Flores; first was Wilkerson with 24 vs. Maryland Eastern Shore on Jan. 28, 2009).

Prior to NJIT: Named in March 2013 by The Star-Ledger as one of the state's top 10 boys high school players. ... Lynn had a stellar senior year, crossing 1,000 career points and averaging 24.4 ppg and 3.3 assists a game while leading Union Catholic to an 18-6 record playing in one of the state's strongest basketball areas. ...Lynn's season scoring high was 42 vs Marist (Bayonne) and he had 4 more games with more than 30 points, scored at least 20 points in 17 of his 23 games played and never scored less than 15. He made 90 3-point baskets as a senior, bringing his career total in that department to 198, according to the website of The Star-Ledger. According to nj.com, Lynn scored 1,344 career points. ...Star-Ledger All-State 2nd team, chosen from all groups, public and non-public, as well as prep, putting him among the Top 10 players in the Garden State. The Star-Ledger also tabbed Lynn for 2nd-team All-Non-Public, 2nd-team All-Senior, and 1st-team All-Union County. Lynn was also named All-Area 1st team by the Courier News, which covers Central Jersey. In early Jan. 2013, he was The Star-Ledger High School Top Performer for the week. ...One of his biggest efforts came on Jan. 13, when he scored 32, including a season-best 8 3-pointers in a 76-67 loss to Linden, a perennially power. After the final buzzer, veteran Linden coach Phil Colicchio (over 300 career wins), told The Star-Ledger: "No guard has ever done to us what that kid did today." ...Lynn comes from a basketball background, following his dad, El-Tariq Lynn, who won the 1991 North Jersey Group 2 state title with Hillside HS.

Personal: Damon Nariq Lynn. ... son of Keisha Allen and Al-Tariq Lynn. ... business major. ... born 3/5/95 in Newark, NJ.

Career Highs

Points: 34 at NC A&T – 1/18/14 – NJIT DI record

Rebounds: 6 at NCCU – 1/16/14; vs. St. Francis Brooklyn – 12/23/13; Central Conn - 11/26/13

Assists: 6 at UMass Lowell – 2/3/14

Blocks: 1 at UMES – 2/19/14

Steals: 6 vs. NC Central – 2/25/14 (tied NJIT DI record)

3-pointers: 9 (9-18) at NC A&T – 1/18/14 - NJIT record (all divisions)


Minutes: 45 at Delaware State - 1/27/14

Yr	GP/GS	FG-FGA	%	3FG-A %	FT-FA	%	Reb-Avg.	Pts-Avg.	A-Blk-Stl
2013-14	29/29	151-405	.373	107-282 .379	91-117	.778	80-2.8	500-17.2	60- 1-35





Daquan Holiday Sr. 6-8 205 F Allentown, PA/William Allen HS



2013-14: Shot 15-20 (.750) from field in last 7 games ... Led team in blocked shots (31), appearing in all 29 games as a sub ... 8 pts, 5 rebs, 4 blks vs. NAIA Fisher (2/22) ... 8 pts (season-high), 5 rebs vs. USCAA UMFK (2/14) ... 7 pts, 7 rebs in 15 mins. vs. DIII Wheelock (2/6) ... Season-best 7 pts vs. Duquesne (1/29) ... 4 blocks, 9 rebs vs. DIII CCNY (1/13) ... 2 blocks at Butler (12/29) ... 6 rebounds vs. Holy Cross (12/21) ... 3 blocks vs. CCSU (11/26) ... 11 rebs, 3-4 FG, 2 blocks vs. Lafayette (11/23) ... 4 blocks at Maine (11/19) in 12 minutes ... Came off the bench in opener at Tulane (6 pts, 9 rebs, 27 mins) ... Team-high 5 rebs at UAlbany (11/12/13).

2012-13: 2nd in the Great West Conference in blocks (1.5 bpg)... Also 7th in rebounding (4.9 rpg) ... After joining starting lineup (12/28): averaged 6 ppg, 5.7 rpg and 1.5 bpg ... Shot over 60 pct in same span; .574 for the season... Tied his D-I high with 10 points (5-6FG) and had 6 rebounds vs. UTPA (1/26)... Set a career-high with 10 points against a D-I opponent and had a team-high 7 rebounds, a career-high 4 steals and 2 blocks vs. Penn (1/17)... Set a program D-I record with 17 rebounds while adding 7 points and a career-high 7 blocks in a career-high 39 minutes vs. Chicago State (1/12)... Had a game-high and career-high 14 rebounds to go along with 4 points, 2 blocks and a steal in a career-high 31 minutes at Utah Valley (1/5). ... Posted 9 points (3-3 FG) with 2 rebounds and game-high 3 blocks at Lafayette (1/2)... Played 25 minutes in his second start vs. St. Francis Brooklyn; finished with 7 points, 3 rebounds and a block... Earned first career NCAA start at Villanova (12/28), finished with 4 points (2-2 FG), 4

rebounds, 2 blocks and a steal in 20 minutes... Filled stat sheet in 20 minutes vs. CCNY (12/22), recording 8 points, 6 rebounds, a game-high tying 4 blocks, 2 steals and an assist... Finished with 5 points, 6 rebounds and a team-high 4 blocks vs. North Carolina A&T (12/13)... Sat out 26 minutes before sparking comeback vs. Army (12/11) by recording 7 points, 5 rebounds and 2 steals in just 11 minutes. ... First career double-double with a career-high 11 points and 10 rebounds vs. Lyndon State (11/27). Added both a game-high 4 blocks and 3 steals... Scored 6 points in 8 minutes vs. New Hampshire (11/21)... Had 4 points and 5 rebounds at South Carolina State (11/18)... Posted 6 points, 5 rebounds and 3 blocks in 14 minutes vs. Eastern Nazarene (1/14)... Started season with a team-high 2 blocks vs. Providence (11/10).

2011-12: 6 pts (2-2 FG), 7 rebs in 23 mins at Chicago State (2/4) ... 7 pts (5-5 FT), 3 blks in 12 mins vs. Colgate (2/1) ... 4 pts, 6 rebs, 3 assts, 2 blks vs. SUNY Cobleskill (1/14/12) ... 6 pts, 3 rebs, blk in 7 mins vs. St. Joseph's, NY (12/22) ... 8 pts, 6 rebs, 2 assts, 2 steals in 12 mins vs. Penn State Abington in debut.

Prior to NJIT: Did not play organized basketball until high school. ... Was one of two seniors to go Division I off of his team at William Allen HS in Allentown, PA (other was Jalen Cannon to St. Francis Brooklyn) ... Averaged 9 ppg and 6 rpg for a team that finished 23-5 and won its District 4 A championship his senior year ... Senior scoring high was 19 points vs. Bethlehem Catholic and he had 19 rebounds against Norristown. Blocked 6 shots in consecutive games against Nazareth and Easton.

Personal: Daquan Samuel Holiday. ... son of Samuel Holiday and Alicia Holiday. ... communications major. ... born 3/15/94 in Brooklyn, NY.

Career Highs

Points: 12 vs. Penn State Abington – 11/14/11
10 – 3 times (DI high)

Rebounds: 17 vs. Chicago State – 1/12/13 – NJIT DI record
Assists: 2 – 5 times
Blocks: 7 vs. Chicago State – 2/12/13
Steals: 4 vs. Penn – 1/17/13
3-pointers: None

Minutes: 39 vs. Penn – 1/17/13

Yr	GP/GS	FG-FGA	%	3FG-A	%	FT-FA	%	Reb-Avg.	Pts-Avg.	A-Blk-Stl
2011-12	13/0	8- 12	.667	0-0	_	17-23	.739	28-2.2	33-2.5	8 - 8 - 4
2012-13	29/18	58-101	.574	0-0	_	40-64	.625	142-4.9	156-5.4	11-44-23
2013-14	29/0	35-74	.473	0-0	_	13-22	.591	98-3.4	83-2.9	11-31-18
Career	71/18	101-187	.540	0-0	_	70-109	.642	268-3.8	272-3.8	30-83-45





Winfield Willis 6-0 180 G Baltimore/St. Paul's School (Clarion University)



2013-14: Fourth on the team in points per game (8.0) appearing in all 29 games with 17 starts (including last 8 games in a row) ... led the regulars in free throw pct (82.7) ... second in 3-pointers (32), third in assists (54)... 9 pts, 4 assts, 3 stls vs. USCAA UMFK (2/12) ... 7 rebs (NJIT high), 7 pts at Saint Francis (PA) ... 9 pts at Hofstra (12/30) ... 12 pts vs. Holy Cross (12/21) ... Came off the bench for what was an NJIT Division I-record (later broken) 30 pts in 28 mins vs. LIU Brooklyn (12/12); the old record of 28 had been done 4 times; shot 10-17 FG; 5-8 3FG; 5-5 FT; added 4 assists, 0 turnovers ... Got 2nd NJIT start vs Maine (12/4) and delivered 12 pts (4-8 FG; 2-2 3pt FG) with 3 assts, 0 TO in 28 mins ... 13 pts vs. CCSU (11/26) ... 14 pts, 6 rebs, 3 steals vs. Lafayette (11/23) ... 12 pts, 2 assists, 0 turnovers at Maine (11/19) ... Started opener at Tulane (10 pts, 4-10 FG, 3 assists). ... Came off the bench 8 pts, 4 assts at UAlbany (11/12)

Prior to NJIT: Transfer from Division II Clarion University (2011-12). ...had one of the top seasons ever by a Clarion freshman, recording the second-most points by a Golden Eagle rookie with 446 (behind the school's all-time leading scorer who had 513 as a freshman). ...ranked 11th in the rugged Pennsylvania State Athletic Conference (PSAC) in scoring at 15.9 ppg, the 2nd-best freshman mark in the conference and the top rookie mark in the PSAC

Prep: Attended Westwind Prep (Arizona) (2010-11) where he averaged 11.5 ppg. ... National Prep School Tournament Quarterfinalist. ... High School: Maryland Interscholastic Athletic Association (MIAA) Champions (20-4) at St. Paul's School for Boys (2009-10) ... Willis converted a 3-point play with 5.2 seconds left in overtime to send the Crusaders past the upset-minded Archbishop Curley. ...two-time all-MIAA conference honoree. ... averaged 21 ppg, 5.2 rebs., 3.5 assists, 2.5 steals.

Personal: Winfield "Win" Timothy Willis II. ... son of Winfield Willis Sr and Patricia Lewis-Willis ... international business major. ... born 3/27/92 in Baltimore.

NJIT Career Highs

Points: 30 vs. LIU Brooklyn - 12/12/13 Rebounds: 7 at Saint Francis U – 1/4/14 Assists: 7 at New Hampshire – 11/17/13 Blocks: 1 - 2 times Steals: 3 vs. Lafayette – 11/23/13 3-pointers: 5 vs. LIU Brooklyn - 12/12/13 Minutes: 33 vs Lafayette – 11/23/13

At Clarion (PA-Division II)

4-Blk-Stl
58 -3- 28
A-Blk-Stl
54 -3- 23





Montana Mayfield So 6-0 170 G Philadelphia/Abington Friends School



2013-14: Did not see action in the first 8 games, but was a valuable contributor off the bench in 19 games from 12/4 on ... Solid floor leader as true point guard and shot 85.2 pct at the foul line (23-27) ... Made his last 10 free throws of the season. ... 13 pts (4-4 FG, 3-3 threes) vs. NAIA Fisher (2/22) ... 7 assists, 0 TOs vs. UMFK (2/12) ... 9 pts, 6 assists at Penn (1/25) for new career highs, erasing those set a game earlier (8 pts, 5 assists in 31 mins off bench at NC A&T (1/18) ... DI career-high 4 rebs at NCCU (1/16) ... 7 pts in 10 mins vs. LIU Brooklyn (12/12/) ... 3 assists in 19 mins at Seton Hall (12/10) ... in win over UMass Lowell on 12/7 (7 pts, 3-4 FG, 1-1 3FG, 2 assists, 1 turnover in 14 minutes) ... season debut in 9th game and delivered solid point guard play in 19 minutes off the bench vs. Maine on 12/4 (3 pts, 3 assists).

Prior to NJIT: One of the top Class of 2013 point guards in Philadelphia, Mayfield, a 6-0, 170-pounder, finished his high school career by leading Abington Friends School in Jenkintown, PA, to 21 wins ... He and his family are residents of Wyncote, which forms a border with the City of Philadelphia and is about 7 miles north from Center City Philadelphia. ...Last year for Abington Friends and coach Steve Chadwin, Mayfield averaged 13 points per game. Before Abington Friends, he played for Roman Catholic High School, perennially among the powers in the rugged Philadelphia Catholic League. His AAU team was Team Phenom, coached by Paul Gripper, that has sent dozens of players into high-level college basketball. ...Somewhat under the radar on the college recruiting scene early in his high

school career, Mayfield opened eyes in 2011 with a 31-point effort in an AAU tournament win against the Baltimore Panthers and Aquille Carr, a Top 50 Class of 2013 national recruit at point guard, who scored 21 in the game. Carr later bypassed college to play professionally overseas. ...By the time Mayfield was ready to head to college, he was ranked 20th in his class in the Philadelphia/Eastern Pennsylvania/South Jersey region by Hoop Scoop, a service that has covered college recruiting nationwide for 30 years. Another website, Philadelphia Sports Nation, ranked Mayfield 20th among 2013 graduates for the entire state of Pennsylvania. ...A special aspect of Philadelphia basketball is that despite a take-no-prisoners approach on the court, its players, coaches and organizers form a community across generations. Montana cited three mentors covering three generations as he was coming up in the game in Philadelphia. They were: the late John Hardnett, a coach who helped young men from the NBA down to boys not yet in high school and described by philly.com as a "hoops guru" when he passed away in 2010; Alvin Williams, who played 10 years in the NBA before retiring in 2007; and, Maalik Wayns, who went to the NBA after starring at Villanova.

Personal: Montana D. Mayfield. ... son of Dave and Barbara Mayfield. ... business major. ... born 10/20/93 in Philadelphia.

Career Highs

Points: 13 vs. Fisher (2/22/14)
9 at Penn – 1/25/14 (DI high)
Rebounds: 4 vs. NCCU – 1/16/14 (DI high); CCNY – 1/13/14
Assists: 7 vs. UMFK – 2/12/14
6 at Penn – 1/25/14 (DI high)
Blocks: None
Steals: 2- two times; 2 at Penn – 1/25/14 (DI high)
3-pointers: 2 vs. Wheelock – 2/6/14; 1 – 4 times (DI high)
Minutes: 31 at NC A&T – 1/18/14

Yr	GP/GS	FG-FGA	%	3FG-A	%	FT-FA	%	Reb-Avg.	Pts-Avg.	A-Blk-Stl
2013-14	19/0	26-62	.419	11-29	.379	23-27	.852	30-1.6	86-4.5	44-0-6





Terrence Smith Jr 6-6 195 F Fort Lauderdale, FL/Dillard HS



2013-14: School DI-record 62.9 pct field goal percentage, ranked third in the nation. ... Shot 47-58 (81 pct.) over the final 8 games. Missed one shot in each of his last 5 games ... Also a 73.4 percent shooter at the foul line fourth-best among the NJIT regulars ... Had two games with 10 field goals (10-15 vs. Lafayette, 11/23, and 10-12 vs. Duquesne, 1/29) ... Led the team in rebounds per game (6.0) ... Leading scorer 9 times and leading rebounder 12 times, also led team in blocks 8 times ... Reached double-figure points 18 times in starting all 29 games. ... 19 pts (9-10 FG) vs. NAIA Fisher (2/22) one game after 6-7 at UMES (2/19) ... 20 pts (10-12 FG), 9 rebs vs. Duquesne (1/29) ... 11 pts, 9 rebs, game-saving block on man 4 inches taller in OT win at Delaware State (1/27) ... 9 pts, 6 rebs at Penn (1/25) ... 9 pts, 9 rebs at NC A&T (1/18) ... 12 pts (5-7 FG), 8 rebs in 20 mins vs. DIII CCNY (1/13/14) ... 12 pts (6-8 FG), 6 rebs at Saint Francis (PA)-1/4 ... 9 pts and 7 rebs at Hofstra (12/30) in essentially one half. Started but left with flu-like symptoms after 4 mins and did not return until 2nd half, when he played 19 mins and scored all 9 pts and grabbed 6 rebs ... Scored 8 (4-7 FG) and had 5 rebs at Butler (12/28) in 18 minutes (foul trouble) ... third double-double (2nd straight, 4th of career) at St. Francis Brooklyn (12/23) on 18 pts (6-11 FG, 6-8 FT) and career-high 11 rebs. ... vs. Holy Cross (12/4) with 16 pts (7-10 FG) and 10 rebs ... 14 pts (7-9 FG) vs. LIU Brooklyn (12/12) ... 22 pts (9-10 FG, 4-5 FT), 8 rebs vs. Maine (12/4) ... Team-best 7 rebs vs. UAlbany (12/1) ... 6 rebs, 8 pts (season low) vs. CCSU (11/26) ... Career-high 24 pts vs. Lafayette (11/23); shot 10-15 FG, 4-5 FT; added 6 rebs .. Double-double (12 pts, 10 rebs) at Maine (11/19) ... 19 pts at UNH (11/17) ... career-high 19 pts (8-13 FG) at

UAlbany (11/12) ... 11 pts (5-6 FG) at Army (11/15) ... Started opener at Tulane (10 pts, 4 rebs, 18 mins, fouled out).

2012-13: Made his mark as a starter in the first 10 games, but missed the next 18 due to a stress fracture in his left foot; made a cameo appearance off the bench in the postseason conference tournament. ...Was 3rd in the GWC in rebounding at 7.0 rpg prior to the injury...... Posted 10 points and a team-high 10 rebounds at St. John's (12/1) for his first career double-double and NJIT's first of the season against a D-I opponent. Also logged a career-high 4 blocks... Had back-to-back games with 8 points (4-7 FG), 8 rebounds and 2 blocks vs. New Hampshire (11/21) and vs. South Carolina State (11/24)... Registered 8 points (4-7 FG) to go along with 8 rebounds and 2 blocks vs. New Hampshire (11/21)... Recorded a game-high 10 rebounds along with 4 points, 2 assists and 2 steals in his NCAA debut vs. Providence (11/10).

Prior to NJIT: Grad of Dillard HS in Fort Lauderdale, Florida ... selected Broward All-County and Big 8 all-team... Averaged 16 ppg and 12 rpg... Broward County Athletic Association All-Star South-Central MVP (team-high 14 points) ... 2012 Broward County Scholar Athlete ... played AAU ball for the South Florida Panthers ... Ranked as the 53rd best prospect in the state by floridahoops.com.

Personal: Terrence Durand Smith II. ... son of Lawanda and Eddie Henderson and Terrence Smith I. ... engineering major. ... born 11/4/93 in Coral Springs, FL.

Career Highs

Points: 24 vs. Lafayette – 11/23/13 Rebounds: 11 at St. Francis Brooklyn – 12/23/13 Assists: 2 – 5 times Blocks: 4 at St. John's – 12/1/12 Steals: 2 – 3 times 3-pointers: None Minutes: 43 at Delaware State – 11/27/14

Yr	GP/GS	FG-FGA	%	3FG-A	%	FT-FA	%	Reb-Avg.	Pts-Avg.	A-Blk-Stl
	-							_	59- 5.4	
2013-14	29/29	154-245	.629	0-0		47-64	.734	173-6.0	355-12.2	16- 14-14
Career	40/39	181-306	.592	0-0	-	52-72	.722	243-6.1	414-10.4	21-24-21





Odera Nweke So 6-5 230 F Ric

Richmond, TX/BF Terry



Name is pronounced o-DARE-a new-EE-kee.

2013-14: Did not play in first 7 games due to injury and was not himself once he returned, but showed progress and had a strong finish, starting the last 12 games ... Shot 16-23 (69.6 pct) over last 7 games...

Strong 8 pts (4-6 FG), 7 rebs (both season highs vs. DI foe) and tied career-high 3 steals at UMES (2/19) ... 11 pts, 7 rebs vs. USCAA UMFK (2/12) ... Career-best 5 assists vs. Wheelock (2/6) doubled his season total; added 6 pts, 7 rebs... 5 rebs vs. Duquesne (1/29) ... 5 rebs in start NC A&T (1/18) ... 12 pts (5-6 FG), 15 rebs, both career highs, as starter vs. DIII CCNY (1/13) ... 8 pts, 5 rebs at Saint Francis (1/4) ... Good second half at Butler (12/28). Finished with 4 pts and 5 rebs. ... Made first appearance as sub vs. UAlbany (12/1). Did not score but got 5 rebs in 17 mins ... Listed as a probable starter before the season opener, but did not dress first 7 games due to injury. Suited up vs. Central Conn (11/26), but did not play.

2012-13: Finalist for Great West Conference Defensive Player of the Year ... From 11/27-1/30, scored in 16 straight contests (74; 4.6 ppg) ... Posted another full stat-line in the GWC Title-clinching game vs. Houston Baptist (3/2), going for 7 points, 3 rebounds, 2 assists, a game-high 3 blocks and a steal in 22 minutes. All 7 points game at the foul line (0-2, 7-8)... Registered career-highs and game-highs in rebounds (11) and blocks (4) while contributing 5 points

vs. New Orleans (2/23)... Posted 10 points, 6 rebounds and a block at Chicago State (2/9)... Set his D-I career high with 3 blocks to go along with 5 points, 4 rebounds, 2 steals and an assist vs. UTPA (1/26)... Grabbed a career-high 9 rebounds and contributed 4 points and a team-high tying 3 steals vs. Chicago State (1/12)... Posted a career-high 11 points and a career-high tying 7 rebounds (5 offensive) at Utah Valley (1/5). Tied game with 2 FT at 3:18 and put NJIT ahead for good with offensive board ant put-back at 2:41... Netted 6 points and career-high 7 rebounds in 20 minutes vs. St. Francis Brooklyn (12/30)... Played 27 minutes at Villanova (12/28) and posted Division I career-highs in points (eight), rebounds (six) and steals (three) while also contributing an assist and a block... Posted 8 points and 6 rebounds in his first career NCAA start vs. CCNY (12/22)... Had 5 rebounds along with 3 points in back-to-back games at St. John's (12/1) and vs. Lyndon State.

2011-12: 9 points in debut vs. Penn State Abington (11/14) ... FT vs. Longwood (2/25) was first and only point vs. D-1 opponent... Scored 8 pts (4-4 FG) vs. SUNY Cobleskill (1/14)

Prior to NJIT: Averaged 13.5 points and 8 rebounds for BF Terry High in Rosenberg, TX (around 30 miles outside of Houston). Terry finished with a 24-11 record his senior year ... Scored in double-figures 28 times, with a high of 27 vs. El Campo, plus two 25-point games (vs. Angleton and vs. Jones). Topped 20 points in five games from January on ... Had 11 double-figure rebound games with a high of 16 vs. Fort Bend Hightower ... Blocked 55 shots and made 47 steals as a senior ... District Most Valuable Player, first-team all-area, and honorable mention all-state ... played AAU ball for the Danny Granger Hurricanes ... Comes from a basketball family. Cousin Ndudi Ebi is a professional player in France and was a 1st-round NBA draft pick by Minnesota in 2003. His brothers, Kem and Afam, were each Division I college players. Kem played at New Mexico and Afam played at Louisiana-Monroe.

Career Highs

Points: 12 vs CCNY - 1/13/14

11 at Utah Valley - 1/5/13 (DI high)
Rebounds: 15 vs. CCNY - 1/13/14

11 vs. New Orleans - 2/23/13 (DI high)
Assists: 3 vs. Fisher - 2/22/14

3 vs. South Carolina State - 11/24/12 (DI high)
Blocks: 4 vs. New Orleans - 2/23/13
Steals: 3 - 4 times
3-pointers: 1 at St. John's - 12/1/12
Minutes: 45 vs. Chicago State - 1/12/13

Yr	GP/GS	FG-FGA	%	3FG-A	%	FT-FA	%	Reb-Avg.	Pts-Avg.	A-Blk-Stl
2011-12	12/0	10-23	.435	0-4	.000	5- 7	.714	11-0.9	25-2.1	5- 2-3
2012-13	27/2	34-94	.362	1-1	1.000	47-74	.635	115-4.3	116-4.3	19-21-23
2013-14	22/12	27-56	.482	0-1	.000	22-34	.647	88-4.0	76-3.5	14 - 8-12
Career	61/14	71-173	.410	1-6	.167	74-115	.643	214-3.5	217-3.6	38-31-38





Emmanuel Tselentakis Jr 6-5 205 F Thessaloniki, Greece/(Saint Louis University)



Known to his team as "Manny" ... sell-en-TAHK-is

2013-14: Honored by the National Association of Basketball Coaches (NABC) on its annual Honors Court for his combined academic and athletics success in 2013-14. ... made his intercollegiate debut for the Highlanders in 2013-14, appearing in 26 of the team's 29 games, with five starts. His first start was in the third game on November 15 at Army ... 9 pts (4-7 FG) vs. DIII Wheelock (2/6) ... Huge contribution off the bench vs. UMass Lowell (12/7) with 13 pts (4-5 FG, 3-3 3FG, 2-2 FT). With team struggling, fired in 8 points in his first 4:39 after entering ... Solid off bench at Maine on 11/19 (5 pts; 2-3 FG; 2 assists; 0 turnovers; 2 steals in 16 mins) ... First start at Army (11/15) ... Came off the bench in the opener at Tulane (2 pts, 1 reb, 20 mins) ... Played 14 mins at UAlbany (11/12).

Prior to NJIT: ... Transfer from Saint Louis University (redshirt in 2011-12) and sat out 2012-13 at NJIT under NCAA transfer rules. High School: Attended American College of Anatolia while growing up in Greece. ... selected Athlete of the Year (2008 & 2011). ... named MVP in the Kalamata Tournament. earned Olympic bronze medal in first official youth Olympics in 2010. played for Greece in the U-18 European Championships. ... Club ball for the Academy of Asteria.

Personal: Emmanuel Anthony Tselentakis. ... son of Anthony and Linda Louise Tselentakis. ... international business major. ... grandfather (Richard Mitchell) graduated from NJIT (at the time called Newark College of Engineering) and mother (Linda Louise) played basketball for UVA. ... born 5/24/93 in Englewood, NJ, but spent most of his youth in his father's native Greece.

Career Highs

Points: 13 vs. UMass Lowell – 12/7/13
Rebounds: 5 at Saint Francis (PA) – 1/4/14
Assists: 4 at Saint Francis (PA) – 1/4/14
Blocks: 1 – 6 times
Steals: 2 vs. Holy Cross – 12/21/13; at Maine – 11/19/13
3-pointers: 3 vs. UMass Lowell – 12/7/13
Minutes: 25 vs. Wheelock – 2/6/14; 24 at Army – 11/15/13 (DI high)

Yr	GP/GS	FG-FGA	%	3FG-A	%	FT-FA	%	Reb-Avg.	Pts-Avg.	A-Blk-Stl
	-							48-1.8	_	





Rob Ukawuba So 6-3 210 G East Brunswick, NJ/East Brunswick



Oo-ka-WOO-ba

2013-14: Did not play in the first 17 games, but came off the bench in 10 of the last 12 ... Spectacular blocked shot on quick leap vs. NC Central that had the NCCU bench arguing for a goaltending call (2/25) ... 8 pts vs. USCAA UMFK (2/12) ... 9 pts vs. DIII Wheelock (2/5) ... Finally missed a shot in 4th college game (1/27) after making first 4 tries in 3 games ... Played last 7 minutes at NCCU (1/16) and hit two corner 3-pointers for 6 points ... College debut vs. CCNY (1/13/14) and threw down thunderous dunk for his first bucket just 36 seconds after checking in.

Prior to NJIT: Versatile swingman was one of New Jersey's top players a year ago at East Brunswick High School and is known for his toughness and athleticism... Ukawuba averaged 16.6 points, 6.8 rebounds, and 2.9 steals a game for East Brunswick, which posted a 26-4 record in 2012-13. He had nine games with 20 or more points and reached double-figure scoring in 29 of the 30 games. He had seven double-figure rebound games. According the MyCentralJersey.com, the website of several newspapers, he became East Brunswick's all-time leading scorer with 1,311 career points. ...Ukawuba reaped numerous honors for leading veteran coach Bo Henning's East Brunswick's Central Jersey Group 4 champions. The Star-Ledger of Newark named Rob third-team All-State for all groups, making him one of New Jersey's top 15 high school players in the eyes of the state's largest newspaper. In addition,

The Star-Ledger also named him first-team All-State in Group 4 (largest public schools); second-team All-State among senior players; and first-team All-Middlesex County. His local daily paper, the Home News Tribune, which is part of MyCentralJersey.com, selected Ukawuba for its All-Area first team. ...Born in New Brunswick, NJ, to parents who immigrated to the United States from Nigeria before he was born, Rob is a chiseled 6-foot-3, 210 pounder who followed his older brother into basketball. He spent the early part of his high school career playing around the basket, but has expanded his game to hone his perimeter skills and he made 25 3-point baskets as a senior, while also notching 66 assists. ...To get a sense of Ukawuba's pure athletic ability, as a senior he told a newspaper interviewer he "might try" track and field in the spring. He did just that in the spring and posted a high jump of 6'0" in the Greater Middlesex Conference Relays. That jump in high school, with limited competitive experience, would have been good for a Top Nine finish in the 2013 championships for local Division I college conference.

Personal: Robert Ukawuba. ... son of Charity and Hyacinth Ukawuba. ... undecided major. ... born 12/2/94 in New Brunswick, NJ.

Career Highs

Points: 9 vs. Wheelock – 2/6/14
6 at NCCU – 1/16/14 (DI high)
Rebounds: 3 vs. UMFK – 2/12/14; Wheelock – 2/6/14
2 at NCCU – 1/16/14
Assists: 3 vs. CCNY – 1/13/14; 1 – 3 times (DI high)
Blocks: 1 vs. CCNY – 1/13/14
Steals: 2 vs. Fisher – 2/22/14
1 at UMass Lowell – 2/3/14; at NCCU – 1/16/14 (DI high)
3-pointers: 2 at NCCU – 1/16/14
Minutes: 16 vs. Wheelock – 2/6/14
8 at UMass Lowell – 2/13/14; NCCU – 1/16/14 (DI high)

Yr	GP/GS	FG-FGA	%	3FG-A	%	FT-FA	%	Reb-Avg.	Pts-Avg.	A-Blk-Stl
2013-14	10/0	13-21	.619	4-6	.667	6-8	.750	12-1.2	36-3.6	7- 3- 5



Vlad Shustov RFr 6-10 225 F

RFr 6-10225 F Tomsk, Siberia, Russia/Absegami (NJ) HS



SHOE-stoy

2013-14: Did not appear in a game, but practiced throughout the season.


Prior to NJIT: Shustov, a 19-year old freshman who checks in at 6-foot-10 and 225 pounds, grew up in Tomsk, Siberia, a city of more than half a million people located about 1,800 air miles east of Moscow (which more than 4,600 air miles east of Newark). Before college, he lived in the Atlantic City, NJ, area for a couple of years and is a 2013 graduate of Absegami High School in Galloway, NJ. And before that, he studied and played ball near Moscow.... An independent scouting report on hoopgroup.com described him as "very fluid for his size and runs the floor very well." And, like many European trained big men, Shustov has a well-developed ability to shoot from the outside. Added the hoopgroup.com report: "(he is) a legitimate catch-and-shoot threat from the outside." Another scouting web site called him an "intriguing prospect...with oodles of upside if he works hard." ...In his native Russia, he competed in both national and international competition in the "School of Olympic Reserve" based in the Moscow region.

Personal: Vladmir S. Shustov. ... son of Sergey Shustov and Nadezda Shustovo. ... business major. ... born 4/26/94 in Tomsk, Russia.



Chris Jenkins

6-4 215 GF Hillside, NJ/Gill St. Bernard's (Hofstra)



2014-15: Will practice, but can not compete under NCAA transfer rules.

Prior to NJIT: Transfer from Hofstra University. ... played in 28 out of Hofstra's 33 contests averaging 5.4ppg with 42 three-point baskets made, ranking third on the team. ... High School: Attended Gill St. Bernard's High School in Gladstone, NJ, for his senior season (2012-13), where he helped guide the Knights to a 19-8 record and a No. 17 state ranking by the Newark Star Ledger...earned third-team all-Somerset county honors and ranked 29th best player in the state by ESPN...one of the state's top three-point shooters, sinking 59 for an average of (3.3pg), including seven in the NJSIAA/ShopRite South Jersey, Non-Public B semifinal against the Patrick School. ...averaged 12.9 points and 4.1 rebounds in 2012-13, while scoring a season-high 29 points (on nine three-pointers) against St. Joseph in the NJSIAA Tournament on February 27, 2013...he averaged 17ppg for Morristown-Beard as a junior before transferring to Gill St. Bernard's.



Osa Isevbuwa

6-3 230 G Staten Island, NY/Mckee/Staten Island Tech



Prior to NJIT: Transfer from Williston State Junior College in North Dakota. ... played in 32 games averaging 8.7ppg and 3.8rpg. ... scored in double-figures 12 times with a career-high 24 against Colorado Northwestern Community College. High School: Attended McKee/Staten Island Technical School in Staten Island, where the Warriors became the first Island PSAL school and sixth all-time to reach the semifinals of the leagues playoff New York State Sportswriters Association

. ...McKee/Staten Island went 21-0 against Island competition, capturing the SIHSL Championship for the second straight year. ...Izevbuwa led the Island averaging 25.5 points (766 points in 30 games) and became the 10th in Island history to score two 40-point games. ... he finished with 1,653 career points at McKee/Staten Island Tech, second best in SIHSL history and fourth best among Staten Island scoring leaders. all-State Class A New York State Sportswriters Association

New York State Sportswriters Association. ...played for the Staten Island Stingrays.

Personal: Osa Joshua Izevbuwa. ... son of Shareece Slayton. ... business and management major. ... born 2/24/94 in Staten Island.

2013-14 Statistics & Results

RECORD:	OVERALL	HOME	AWAY	NEUTRAL
ALL GAMES	13-16	7-6	6-10	0-0
CONFERENCE	0-0	0-0	0-0	0-0
NON-CONFERENCE	13-16	7-6	6-10	0-0

					Total		3-Poir	nt	F-Thro	W		Rebou	nds									
##	Player	gp-gs	min	avg	fg-fga	fg%	3fg-fga	3fg%	ft-fta	ft%	off	def	tot	avg	pf	dq	а	to	blk	stl	pts	avg
05	Damon Lynn	29-29	981	33.8	151-405	.373	107-282	.379	91-117	.778	15	65	80	2.8	32	0	60	53	1	35	500	17.2
15	Terrence Smith	29-29	773	26.7	154-245	.629	0-0	.000	47-64	.734	67	106	173	6.0	74	2	16	36	14	14	355	12.2
00	Ky Howard	27-26	704	26.1	79-178	.444	4-7	.571	84-125	.672	23	90	113	4.2	75	3	105	77	4	19	246	9.1
11	Winfield Willis	29-17	633	21.8	79-190	.416	32-82	.390	43-52	.827	6	49	55	1.9	65	3	54	39	3	23	233	8.0
02	Tim Coleman	24-11	489	20.4	61-147	.415	10-33	.303	57-77	.740	30	87	117	4.9	79	5	30	38	29	28	189	7.9
03	Nigel Sydnor	20-14	401	20.1	38-97	.392	11-34	.324	24-42	.571	15	36	51	2.6	40	1	17	21	0	9	111	5.6
01	Jake Duncan	24-2	316	13.2	42-99	.424	26-71	.366	17-23	.739	5	28	33	1.4	22	1	13	16	3	5	127	5.3
14	Montana Mayfield	19-0	316	16.6	26-62	.419	11-29	.379	23-27	.852	4	26	30	1.6	33	1	44	29	0	6	86	4.5
25	Rob Ukawuba	10-0	89	8.9	13-21	.619	4-6	.667	6-8	.750	2	10	12	1.2	9	0	7	5	3	5	36	3.6
22	Odera Nweke	22-12	380	17.3	27-56	.482	0-1	.000	22-34	.647	25	63	88	4.0	55	1	14	17	8	12	76	3.5
10	Daquan Holiday	29-0	414	14.3	35-74	.473	0-0	.000	13-22	.591	43	55	98	3.4	63	3	11	24	31	18	83	2.9
24	Emmanuel Tselentakis	26-5	354	13.6	23-64	.359	11-33	.333	8-12	.667	10	38	48	1.8	38	0	23	17	8	13	65	2.5
	Team										39	53	92					7			2	
	Total	0	5850		728-1638	.444	216-578	.374	435-603	.721	284	706	990	0.0	585	20	394	379	104	187	2109	0.0
	Opponents	0	5850		677-1600	.423	215-635	.339	492-707	.696	320	706	1026	0.0	541	-	389	391	131	182	2061	0.0

TEAM STATISTICS	NJIT	OPP
SCORING	2109	2061
Points per game	72.7	71.1
Scoring margin	+1.7	-
FIELD GOALS-ATT	728-1638	677-1600
Field goal pct	.444	.423
3 POINT FG-ATT	216-578	215-635
3-point FG pct	.374	.339
3-pt FG made per game	7.4	7.4
FREE THROWS-ATT	435-603	492-707
Free throw pct	.721	.696
F-Throws made per game	15.0	17.0
REBOUNDS	990	1026
Rebounds per game	34.1	35.4
Rebounding margin	-1.2	-
ASSISTS	394	389
Assists per game	13.6	13.4
TURNOVERS	379	391
Turnovers per game	13.1	13.5
Turnover margin	+0.4	-
Assist/turnover ratio	1.0	1.0
STEALS	187	182
Steals per game	6.4	6.3
BLOCKS	104	131
Blocks per game	3.6	4.5
ATTENDANCE	9574	33590
Home games-Avg/Game	13-736	16-2099
Neutral site-Avg/Game	_	0-0

Score by Periods	1st	2nd	ОТ	Totals
NJIT	975	1102	32	2109
Opponents	947	1091	23	2061

Opponent		Score	Att.
at Tulane	L	64-75	1480
at UAlbany	L	65-71	3141
at Army	W	89-85	1066
at New Hampshire	W	71-63	634
at Maine	W	88-82	1772
LAFAYETTE	Wot	91-88	712
CENTRAL CONNECTICUT	L	71-74	777
UALBANY	L	55-66	640
MAINE	W	81-72	688
UMASS LOWELL	W	55-44	517
at Seton Hall	L	55-71	6443
LIU BROOKLYN	L	93-96	777
HOLY CROSS	L	55-74	850
at St. Francis Brooklyn	L	65-77	305
at Butler	L	48-66	6504
at Hofstra	L	64-75	856
	W	64-56	726
•	W	99-60	522
at N.C. Central	L	55-71	2114
at North Carolina A&T	L	82-88	2855
at Penn	L	74-89	2455
at Delaware State	Wot	65-59	1007
	L	*	864
at UMass Lowell	L	64-73	241
	W		600
	W		500
at Maryland Eastern Shore	W	77-76	1991
	W	99-67	1012
N.C. CENTRAL	L	62-81	1115
	at Tulane at UAlbany at Army at New Hampshire at Maine LAFAYETTE CENTRAL CONNECTICUT UALBANY MAINE UMASS LOWELL at Seton Hall LIU BROOKLYN HOLY CROSS at St. Francis Brooklyn at Butler at Hofstra at Saint Francis U CITY COLLEGE OF NY at N.C. Central at North Carolina A&T at Penn at Delaware State DUQUESNE at UMass Lowell WHEELOCK U-MAINE-FORT KENT	at Tulane at UAlbany at Army wat New Hampshire at Maine LAFAYETTE Wot CENTRAL CONNECTICUT UALBANY MAINE UMASS LOWELL wat Seton Hall LIU BROOKLYN HOLY CROSS at St. Francis Brooklyn at Butler at Hofstra at Saint Francis U CITY COLLEGE OF NY wat N.C. Central at North Carolina A&T at Penn at Delaware State DUQUESNE at UMASS Lowell WHEELOCK U-MAINE-FORT KENT at Maryland Eastern Shore FISHER(MA)	at Tulane at UAlbany at UAlbany at Army w 89-85 at New Hampshire w 71-63 at Maine W 88-82 LAFAYETTE Wot 91-88 CENTRAL CONNECTICUT UALBANY L 55-66 MAINE W 81-72 UMASS LOWELL W 55-44 at Seton Hall L 55-71 LIU BROOKLYN L 93-96 HOLY CROSS L 55-74 at St. Francis Brooklyn L 65-77 at Butler L 48-66 at Hofstra L 64-75 at Saint Francis U W 64-56 CITY COLLEGE OF NY W 99-60 at N.C. Central L 55-71 at North Carolina A&T L 82-88 at Penn L 74-89 at Delaware State DUQUESNE L 64-73 WHEELOCK U-MAINE-FORT KENT at Maryland Eastern Shore FISHER(MA) W 99-67

^{* =} Conference game

Records

Individual Single Game Records Team Records

****school pre-NCAA era record (before 74-75)
*** school Division III era record (74-75 to 96-97)
** school Division II era record (97-98 to 2005-06)
* school Division I era record (2006-07 to present)

Points (40+)

45	Clayton Barker vs. Post (CT)**	2/25/06
44	Mike Grubbs***	1976-77
	Clarence Pierce vs. Stevens***	1/15/94
43	Clarence Pierce vs. Manhattanville	2/1/94
42	Chris Milles vs. USMMA-King's Point	2/8/88
41	Akida Ellerbee vs. Centenary (NJ)	1/18/96
40	Joe Caiola vs. Concordia (NY)	2/29/80

Rebounds

23	Andrew South vs. New York Maritime**	** 3/7/94
	Vic Foster vs. William Paterson***	1/18/88

Assists

17	Joe Marcotte vs. Southern Vermont***	2/26/94
	Clarence Pierce vs. Centenary (NJ)***	1/18/95
	Joe Marcotte vs. Yeshiva***	1/25/94

Blocks

16	Tory Black vs. Polytechnic***	2/5/97
14	Andrew South vs. Stevens***	2/14/94

Three-Pointers

9	Damon Lynn at North Carolina A&T*	1/18/14
8	Clarence Pierce vs. Mount St. Vincent***	*2/23/95
	Clarence Pierce vs. Manhattanville***	2/1/94

Points, Season	2,761	1994-95
Points, Game	139 vs. Purchase (30)	1/26/87
Points Allowed, Game	129 by Mercy (79)	2/23/77
Least PPG Allowed	52.3 (led NAIA)	1964-65
Most PPG	96.4	1986-87
Scoring Margin, Season	26.1	1988-89
Field Goals, Season	1,047	1988-89
FG Attemps, Season	2,236	1991-92
FG Percentage, Season	. 553	1988-89
Field Goals, Game	60 vs. Purchase	1/26/87
FG Attemps, Game	106 vs. Purchase	1/26/87
Three-Pointers, Season	281	1991-92
3FG Attemps, Season	772	1991-92
3FG Percentage, Season	.659	1986-87
Three-Pointers, Game	22 vs. Stevens	1/17/90
3FG Attemps, Game	44 vs. Pratt	11/26/91
Rebounds, Season	1,363	1994-95
Rebounds, Game	71 vs. Bard	2/19/94
Wins, Season	28 (28-2)	1994-95
Winning Percentage	.933 (28-2)	1994-95

The Highlanders in Post Season

ECAC Division II	ECAC Division III Metro Region (NY/NJ)
1999	1982*
2001	1983
2003	1985*
	1986
NCAA Division III	1987
1991	1988*
1993	1989
1994	1990
1995*	1992
1996	1997
*Elite Eight	* champion

All-Time Career Records

	Points (min. 1,000 pts)		Assists		
1875			992-96	611	Lance Andrews	1989-93
1875	1909	Demond Cowins 20	000-04	485	Ioe Marcotte	1993-95
1755		Chris Miles	985-89		5	
1724	1755	Lance Andrews 19	989-93	379	· · · · · · · · · · · · · · · · · · ·	2000-03
192-96						
161						
1570 Saiah Wilkerson 2008-12 1390 Warren Rodgers 1983-87 1395 1495-98 1345 Andrew South 1992-95 344 Andrew South 1992-95 1345 Andrew South 1992-95 1346 Andrew South 1992-95 1342 Bob Zanzalari 1378-82 112 Ryan Regis 2008-12 2002-12 Rem Khlbourne Swan 2003-07 83 Daquan Holiday 2011-pres. 1192 Sal Gagliardo 1981-85 76 Clarence Pierce 1992-96 1343 Largy Tosato 1952-56 54 Akida Ellerbee 1992-96 1433 Largy Tosato 1952-56 54 Akida Ellerbee 1992-96 1143 Largy Tosato 1988-92 1118 Rich Olson 1964-68 Steats 1392-96 1104 Lou Mezzina 1988-92 216 Clayton Barker 2002-07 1082 Ahmad Rasool 2000-03 212 Chris Flores 2009-12 1084 Almad Rasool 2000-03 212 Chris Flores 2009-12 1084 Almad Rasool 2000-03 212 Chris Flores 2009-12 1044 Lou Mezzina 1985-98 198 Ahmad Rasool 2000-13 1044 1,364						
1359 Marren Rodgers 1983-87 1980-81 1995-98 1359 1997 Wilson 2007-11 358 Tory Black 1995-98 1354 Andrew South 1992-95 344 Andrew South 1992-95 1250 Reggic James 1985-89 152 Demond Cowins 2006-04 1224 Rot Chance 1982-86 145 Danoud Cowins 2006-04 1224 Rot Chance 1982-86 145 Danoud Cowins 2006-10 1224 Rot Chance 1982-86 145 Danoud Cowins 2006-11 1224 Rot Milbourne Swan 2003-07 83 Daquan Holiday 2011-pres 2011-97 Rotagbiar R		· ·			3	
1345 Andrew South 1992-95 344 Andrew South 1992-95 1250 Reggie James 1988-89 152 Demond Cowins 2000-04 1231 Ken Chance 1982-86 145 Dan Stonkus 2006-10 1224 Bob Zanzalari 1978-82 112 Ryan Regis 2008-12 1202 Marc Milbourne Swan 2003-07 83 Daquan Holiday 2011-press 1172 Kraig Peters 2004-08 64 Sean McCarthy 2009-12 1177 Phil Renaud 2000-04 63 Latri McMorrin 1992-96 1133 Kevin Jackson 1988-92 Veals Versil 192-96 1134 Latry Tosato 1952-56 54 Akida Ellerbe 1992-96 1138 Rich Olson 1964-68 Seals Versil 192-96 1104 Lou Mezzina 1988-92 216 Clayton Barker 2002-03 1108 Arbold Growanoli 1945-53 273 Clarence Pierce <				Blocks		
1345					Tory Black	1995-98
1250 Reggie James 1985-89 152 Demond Cowins 2000-04 1231 Ken Chance 1982-86 145 Dan Stonkus 2006-10 1224 Bob Zanzalari 1978-82 112 Ryan Regis 2008-12 1202 Marc Milbourne Swan 2003-07 83 Daquan Holiday 2011-pres. 1179 Kraig Peters 2004-08 64 Sean McCarthy 2009-12 1177 Phil Renaud 2000-04 63 Latif McMorrin 1997-99 1143 Latry Tosato 1952-56 54 Akida Ellerbee 1992-96 1139 Kevin Jackson 1988-92 216 Clayton Barker 2002-07 1108 Rich Olson 1946-468 Steals 1982-96 1104 Lou Mezzina 1988-92 216 Clayton Barker 2002-07 1082 Ahmad Rasool 2000-03 212 Chris Flores 2009-12 104 Charles Brown 1988-92 216 Clayton Barker 2000-13					-	
1924						
1224 Bob Zanzalari 1978-82 112 Ryan Regis 2008-12 1202 Mare Milbourne Swan 2003-07 83 Daquan Holiday 2011-pres. 11922 Sal Gagliardo 1981-85 76 Clarence Pierce 1992-96 1199 Kenig Peters 2004-08 64 Sean McCarthy 2009-12 1177 Phil Renaud 2000-04 63 Latif McMorrin 1997-99 1143 Larry Tosato 1982-96 54 Akida Ellerbee 1992-96 1198 Kevin Jackson 1988-92 1118 Rich Olson 1964-68 Seath March Milbourne 1994-95 1108 Arnold Giovannoli 1949-53 273 Clarence Pierce 1992-96 1104 Lou Mezzina 1988-92 216 Clayton Barker 2000-07 1104 Lou Mezzina 1988-92 216 Clayton Barker 2000-07 1104 Charles Brown 1988-88 198 Ahmad Rasool 2000-03 212 Chris Flores 2009-12 1004 Charles Brown 1988-88 198 Ahmad Rasool 2000-03 216 Clayton Barker 2009-12 1004 Charles Brown 1988-88 198 Ahmad Rasool 2000-03 216 Clayton Barker 2009-12 1004 Charles Brown 1988-88 198 Ahmad Rasool 2000-03 2000-04 20		00 3				
102						
1922 Sal Gagliardo 1981-85 76 Clarence Pierce 1992-96 1179 Kraig Peters 2004-08 64 Sean McCarthy 2009-12 1177 Phil Renaud 2000-04 63 Latif McMorrin 1997-99 1143 Larry Tosato 1982-56 54 Akida Ellerbee 1992-96 1139 Kevin Jackson 1988-92 1118 Rich Olson 1984-68 Steals 1108 Arnold Giovannoli 1949-53 273 Clarence Pierce 1992-96 1104 Lou Mczzina 1988-92 216 Clayton Barker 2002-07 1004 Charles Brown 1985-88 198 Ahmad Rasool 2000-03 212 Chris Flores 2009-12 1004 Charles Brown 1985-88 198 Ahmad Rasool 2000-03 210 Chris Holors 1993-95 41 Marx Mellish MO3 sorred 346 points at Manbattan College (1997-2000) and 128 Jheryl Wilson 2007-11 564 at NJIT (2001-02) for a collegiate total of 1,110 126 Akida Ellerbee 1992-96 Arjun Orin (Class of '12) sorred 948 points at Nace (2008-10) and 682 at NJIT (2010-12) for a collegiate total of 1,239 228 Clarence Pierce 1992-96 118 Ryan Regis 2008-12 224 Arnold Giovannoli 1949-53 114 Lou Mczzina 1988-92 2008-12 225 Larry Tosato 1952-56 115 Jheryl Wilson 2007-11 226 Arnold Giovannoli 1949-53 114 Lou Mczzina 1988-92 2008-12 228 229 2						
1179						_
1177		_				
1143		0				
11139 Kevin Jackson 1988-92 1114 Rich Olson 1964-68 Steals 1118 Rich Olson 1949-53 273 Clarence Pierce 1992-96 1104 Lou Mezzina 1988-92 216 Clayton Barker 2002-07 1082 Ahmad Rasool 2000-03 212 Chris Flores 2009-12 1004 Charles Brown 1985-88 198 Ahmad Rasool 2000-03 218 Chris Flores 2009-12 1004 Charles Brown 1985-88 198 Ahmad Rasool 2000-03 2						
1118 Rich Ölson 1964-68 Steals 1108 Arnold Giovannoli 1949-53 273 Clarence Pierce 1992-96 1104 Lou Mezzina 1988-92 216 Clayton Barker 2002-07 1082 Ahmad Rasool^ 2000-03 212 Chris Flores 2009-12 1004 Charles Brown 1985-88 198 Ahmad Rasool 2000-03 *Rasool also scored 282 as a freshman at Wheeling Jesuit University for a collegiate 158 Dee Schawn Charles 1993-95 # Mars Mellish M'03 scored 546 points at Manhattan College (1997-2000) and 153 Joe Marcotte 1993-95 # Mars Mellish M'03 scored 546 points at Manhattan College (1997-2000) and 128 Jheryl Wilson 2007-11 564 at NJIT (2010-12) for a collegiate total of 1,110. 126 Akida Ellerbee 1992-96 *Arpin Ohri (Class of '13) scored 748 points at NYU-Poly (2007-09) and 291 125* Lance Andrews 1989-93 at NJIT (2011-2) for a collegiate total of 1,391. 122 Demond Cowins 2000-04 **Syan Woods (Class of '13) scored 709 points at Pace (2008-12 128 Ryan				34	Akida Elletbee	1992-90
1108				Ctools		
1104 Lou Mezzina 1988-92 216 Clayton Barker 2002-07 1082 Ahmad Rasool^ 2000-03 212 Chris Flores 2009-12 1004 Charles Brown 1985-88 198 Ahmad Rasool 2000-03 **Rasool also sorred 282 as a freshman at Wheeling Jesuit University for a collegiate 158 DeShawn Charles 1998-00 **total of 1,364.** 153 Joe Marcottte 1993-95 **# Mars Mellish M'03 scored 546 points at Manhattan College (1997-2000) and 128 Jheryl Wilson 2007-11 564 at NJIT (2001-02) for a collegiate total of 1,110.** 126 Akida Ellerbee 1992-96 ***Arjuin Obri (Class of '12) scored 948 points at NYU-Poly (2007-09) and 291 125* Lance Andrews 1992-93 at NJIT (2010-12) for a collegiate total of 1,239. 2000-09 122 Demond Cowins 2000-04 ***Syam Woods (Class of '13) scored 709 points at Pace (2008-10) and 682 at 18 Ryan Regis 2009-12 **Scoring Average (min. 45 games) 1952-56 115 Jheryl Wilson 2007-11 **2.5 Larry Tosato 1952-56					Clamanaa Diamaa	1002.06
1082 Ahmad Rasool^ 2000-03 212 Chris Flores 2009-12 1004 Charles Brown 1985-88 198 Ahmad Rasool 2000-03 2000-0						
1004 Charles Brown 1985-88 198 Ahmad Rasool 2000-03 ^Raxool also xored 282 as a freshman at Wheeling Jesuit University for a collegiate total of 1,364. 158 DeShawn Charles 1998-00 total of 1,364. 1,364 153 Joe Marcotte 1993-95 *Mars Mellish M'03 xored 546 points at Manbattan College (1997-2000) and 128 Jheryl Wilson 2007-11 564 at NJIT (2001-02) for a collegiate total of 1,110. 126 Akida Ellerbee 1992-96 *Arjun Obri (Class of '12) xored 948 points at NYU-Poly (2007-09) and 291 125* Lance Andrews 1989-93 at NJIT (2010-12) for a collegiate total of 1,391. 6 Cames Played NJIT (2011-13) for a collegiate total of 1,391. 6 Cames Played Scoring Average (min. 45 games) 118 Ryan Regis 2008-12 Scoring Average (min. 45 games) 118 Ryan Regis 2008-12 24.5 Larry Tosato 1952-56 115 Jheryl Wilson 2007-11 22.6 Arnold Giovannoli 1949-53 114 Lou Mezzina 1988-92 17.0 Demond Cowins 20						
Rasool also scored 282 as a freshman at W beeling Jesuit University for a collegiate total of 1,364. 158 DeShawn Charles 1998-00 total of 1,364. 153 Joe Marcotte 1993-95 # Mars Mellish M'03 scored 546 points at Manhattan College (1997-2000) and 291 128 Jheryl Wilson 2007-11 564 at NJIT (2001-02) for a collegiate total of 1,110. 126 Akida Ellerbee 1992-96 *Apiun Obri (Class of '12) scored 948 points at NYU-Poly (2007-09) and 291 125* Lance Andrews 1982-93 at NJIT (2010-12) for a collegiate total of 1,239. 122 Demond Cowins 2000-04 © Ryan Woods (Class of '13) scored 709 points at Pace (2008-10) and 682 at NIT (2011-13) for a collegiate total of 1,391. Games Played Scoring Average (min. 45 games) 118 Ryan Regis 2009-12 Scoring Average (min. 45 games) 118 Ryan Regis 2009-12 24.5 Larry Tosato 1952-56 115 Jheryl Wilson 2007-11 22.6 Arnold Giovannoli 1949-53 114 Lou Mezzina 1988-92 19.9 Clarence Pierce 1992-96 Bill Triplett 1987-91						
# Mars Mellish W103 scored 546 points at Manhattan College (1997-2000) and 128 Jheryl Wilson 2007-11 564 at NJIT (2001-02) for a collegiate total of 1,110. 126 Akida Ellerbee 1992-96 * Arjun Ohni (Class of '12) scored 948 points at NYU-Poly (2007-09) and 291 125* Lance Andrews 1989-93 at NJIT (2010-12) for a collegiate total of 1,239. 122 Demond Cowins 2000-04 e* Ryan Woods (Class of '13) scored 709 points at Pace (2008-10) and 682 at NJIT (2011-13) for a collegiate total of 1,391. 122 Chris Flores 2009-12						
# Mars Mellish M'03 scored 546 points at Manhattan College (1997-2000) and 128			ersuy jor a couegiaie			
564 at NJIT (2001-02) for a collegiate total of 1,110. 126 Akida Ellerbee 1992-96 *Arjun Obri (Class of '12) scored 948 points at NYU-Poly (2007-09) and 291 125* Lance Andrews 1989-93 at NJIT (2010-12) for a collegiate total of 1,239. 122 Demond Cowins 2000-04 & Ryan Woods (Class of '13) scored 709 points at Pace (2008-10) and 682 at The property of th	-		(4007.0000) 1			
Arjun Ohri (Class of '12) scored 948 points at NYU-Poly (2007-09) and 291 125* Lance Andrews 2000-04 **Arjun Ohri (Class of '13) scored 709 points at Pace (2008-10) and 682 at N]IT (2010-12) for a collegiate total of 1,391. **Ryan Woods (Class of '13) scored 709 points at Pace (2008-10) and 682 at N]IT (2011-13) for a collegiate total of 1,391. **Scoring Average (min. 45 games) Larry Tosato 1952-56 115 Jheryl Wilson 2007-11 22.6 Arnold Giovannoli 1949-53 114 Lou Mezzina 1988-92 19.9 Clarence Pierce 1992-96 Bill Triplett 1987-91 17.2 Tom Gallagher 1981-85 113 Isaiah Wilkerson 2008-12 17.0 Demond Cowins 2000-04 Kraige Peters 2004-08 **Rebounds** Rebounds** Rebounds** 112 PJ Miller 2009-12 1191 Rich Olsen 1964-68 Demond Cowins 2000-04 10?? Sal Gagliardo 1981-85 Phil Renaud 200-04 1026 Andrew South 1992-95 111 Jeff Roberto 1990-94 959 Demond Cowins 2000-04 110 Vinnie Williams 1987-91 787 Clarence Pierce 1992-96 733 Latif McMorrin 1997-00 656 Bill Triplett 1987-91 640 Lou Mezzina 1988-92 635 Bob Zanzalari 1978-82			(1997-2000) ana			
at NJIT (2010-12) for a collegiate total of 1,239. 122 Demond Cowins 2000-04 & Ryan Woods (Class of '13) scored 709 points at Pace (2008-10) and 682 at NJIT (2011-13) for a collegiate total of 1,391. Games Played Scoring Average (min. 45 games) 118 Ryan Regis 2009-12 Scoring Average (min. 45 games) 118 Ryan Regis 2008-12 24.5 Larry Tosato 1952-56 115 Jheryl Wilson 2007-11 22.6 Arnold Giovannoli 1949-53 114 Lou Mezzina 1988-92 19.9 Clarence Pierce 1992-96 Bill Triplett 1987-91 17.2 Tom Gallagher 1981-85 113 Isaiah Wilkerson 2008-12 17.0 Demond Cowins 2000-04 Kraig Peters 2004-08 1981-85 112 PJ Miller 2009-12 1191 Rich Olsen 1964-68 Demond Cowins 2000-04 10?? Sal Gagliardo 1981-85 Phil Renaud 2000-04 10?? Sal Gagliardo 1981-85 Phil Renaud 2000-04 10?6 Andrew South 1992-95			2007.00\ 1.204			
Second Noods (Class of '13) scored 709 points at Pace (2008-10) and 682 at N]IT (2011-13) for a collegiate total of 1,391. Scoring Average (min. 45 games) 118 Ryan Regis 2009-12 24.5 Larry Tosato 1952-56 115 Jheryl Wilson 2007-11 22.6 Arnold Giovannoli 1949-53 114 Lou Mezzina 1988-92 19.9 Clarence Pierce 1992-96 Bill Triplett 1987-91 17.2 Tom Gallagher 1981-85 113 Isaiah Wilkerson 2008-12 17.0 Demond Cowins 2000-04 Kraig Peters 2004-08 19.9 Sal Gagliardo 1981-85 112 PJ Miller 2009-12 19.9 Sal Gagliardo 1981-85 Phil Renaud 2000-04 10?? Sal Gagliardo 1981-85 Phil Renaud 2000-04 10?6 Andrew South 1992-95 111 Jeff Roberto 1990-94 1026 Andrew South 1992-95 111 Jeff Roberto 1990-94 1026 Andrew South 1992-96 110 Vinnie Williams 1987-91 1787 Clarence Pierce 1992-96 1788 Clarence Pierce 1992-96 1981-91 1798 Sal Latif McMorrin 1997-00 1798 Sal Latif McMorrin 1997-00 1798 Sal Cagnalari 1988-92 1798 Sal Cagnalari 1978-82	-		(007-09) ana 291			
NJIT (2011-13) for a collegiate total of 1,391. 122 Chris Flores 2009-12	-		1.40	122	Demond Cowins	2000-04
122 Chris Flores 2009-12			-10) and 682 at	O 101		
Scoring Average (min. 45 games) 118 Ryan Regis 2008-12 24.5 Larry Tosato 1952-56 115 Jheryl Wilson 2007-11 22.6 Arnold Giovannoli 1949-53 114 Lou Mezzina 1988-92 19.9 Clarence Pierce 1992-96 Bill Triplett 1987-91 17.2 Tom Gallagher 1981-85 113 Isaiah Wilkerson 2008-12 17.0 Demond Cowins 2000-04 Kraig Peters 2004-08 19.9 Lance Andrews 1989-93 Rebounds 112 PJ Miller 2009-12 1191 Rich Olsen 1964-68 Demond Cowins 2000-04 10?? Sal Gagliardo 1981-85 Phil Renaud 200-04 1026 Andrew South 1992-95 111 Jeff Roberto 1990-94 959 Demond Cowins 2000-04 110 Vinnie Williams 1987-91 733 Latif McMorrin 1997-00 656 Bill Triplett 1	NJ11 (20	111-13) for a collegiate total of 1,391.			-	2000 12
24.5 Larry Tosato 1952-56 115 Jheryl Wilson 2007-11 22.6 Arnold Giovannoli 1949-53 114 Lou Mezzina 1988-92 19.9 Clarence Pierce 1992-96 Bill Triplett 1987-91 17.2 Tom Gallagher 1981-85 113 Isaiah Wilkerson 2008-12 17.0 Demond Cowins 2000-04 Kraig Peters 2004-08 Lance Andrews 1989-93 Rebounds 112 PJ Miller 2009-12 1191 Rich Olsen 1964-68 Demond Cowins 2000-04 10?? Sal Gagliardo 1981-85 Phil Renaud 200-04 1026 Andrew South 1992-95 111 Jeff Roberto 1990-94 959 Demond Cowins 2000-04 110 Vinnie Williams 1987-91 787 Clarence Pierce 1992-96 733 Latif McMorrin 1997-00 656 Bill Triplett 1987-91 640 Lou Mezzina 1988-92 635 Bob Zanzalari 1978-82						
22.6 Arnold Giovannoli 1949-53 114 Lou Mezzina 1988-92 19.9 Clarence Pierce 1992-96 Bill Triplett 1987-91 17.2 Tom Gallagher 1981-85 113 Isaiah Wilkerson 2008-12 17.0 Demond Cowins 2000-04 Kraig Peters 2004-08 Lance Andrews 1989-93 Rebounds 112 PJ Miller 2009-12 1191 Rich Olsen 1964-68 Demond Cowins 2000-04 10?? Sal Gagliardo 1981-85 Phil Renaud 2000-04 1026 Andrew South 1992-95 111 Jeff Roberto 1990-94 959 Demond Cowins 2000-04 110 Vinnie Williams 1987-91 787 Clarence Pierce 1992-96 198-91 198-91 198-91 640 Lou Mezzina 1988-92 198-92 198-92 198-92 198-92 198-92 198-92 198-92 198-92 198-92 198-92 198-92 198-92 198-92 198-92 198-92 198-92 198-92 198-92	_					
19.9 Clarence Pierce 1992-96 Bill Triplett 1987-91 17.2 Tom Gallagher 1981-85 113 Isaiah Wilkerson 2008-12 17.0 Demond Cowins 2000-04 Kraig Peters 2004-08 Lance Andrews 1989-93 Rebounds 1964-68 Demond Cowins 2009-12 1191 Rich Olsen 1964-68 Demond Cowins 2000-04 10?? Sal Gagliardo 1981-85 Phil Renaud 200-04 1026 Andrew South 1992-95 111 Jeff Roberto 1990-94 959 Demond Cowins 2000-04 110 Vinnie Williams 1987-91 787 Clarence Pierce 1992-96 110 Vinnie Williams 1987-91 656 Bill Triplett 1987-91 110 1987-91 110						
17.2 Tom Gallagher 1981-85 113 Isaiah Wilkerson 2008-12 17.0 Demond Cowins 2000-04 Kraig Peters 2004-08 Lance Andrews 1989-93 Rebounds Rebounds 112 PJ Miller 2009-12 1191 Rich Olsen 1964-68 Demond Cowins 2000-04 1026 Andrew South 1991-95 111 Jeff Roberto 1990-94 959 Demond Cowins 2000-04 110 Vinnie Williams 1987-91 787 Clarence Pierce 1992-96 1987-91 1987-91 1987-91 656 Bill Triplett 1988-92				114		
17.0 Demond Cowins 2000-04 Kraig Peters 2004-08 Rebounds Lance Andrews 1989-93 Rebounds 112 PJ Miller 2009-12 1191 Rich Olsen 1964-68 Demond Cowins 2000-04 10?? Sal Gagliardo 1981-85 Phil Renaud 200-04 1026 Andrew South 1992-95 111 Jeff Roberto 1990-94 959 Demond Cowins 2000-04 110 Vinnie Williams 1987-91 787 Clarence Pierce 1992-96 1987-91 1987-91 1987-91 656 Bill Triplett 1988-92 1988-92 1988-92 1988-92 1988-92 635 Bob Zanzalari 1978-82 1978-82 1988-92 1988-						
Lance Andrews 1989-93 Rebounds Lance Andrews 1989-93 1191 Rich Olsen 1964-68 Demond Cowins 2000-04 10?? Sal Gagliardo 1981-85 Phil Renaud 200-04 1026 Andrew South 1992-95 111 Jeff Roberto 1990-94 959 Demond Cowins 2000-04 110 Vinnie Williams 1987-91 787 Clarence Pierce 1992-96 Pierce 1997-00 Pierce 1987-91 656 Bill Triplett 1987-91 Pierce 1988-92 Pierce 1988-92 635 Bob Zanzalari 1978-82 Pierce 1989-93 Pierce Pierce 1988-92				113		
Rebounds 112 PJ Miller 2009-12 1191 Rich Olsen 1964-68 Demond Cowins 2000-04 1027 Sal Gagliardo 1981-85 Phil Renaud 200-04 1026 Andrew South 1992-95 111 Jeff Roberto 1990-94 959 Demond Cowins 2000-04 110 Vinnie Williams 1987-91 787 Clarence Pierce 1992-96 Vinnie Williams 1987-91 656 Bill Triplett 1987-91 1987-91 640 Lou Mezzina 1988-92 635 Bob Zanzalari 1978-82	17.0	Demond Cowins 20	000-04			
1191 Rich Olsen 1964-68 Demond Cowins 2000-04 10?? Sal Gagliardo 1981-85 Phil Renaud 200-04 1026 Andrew South 1992-95 111 Jeff Roberto 1990-94 959 Demond Cowins 2000-04 110 Vinnie Williams 1987-91 787 Clarence Pierce 1992-96 1987-91 1987-91 1987-91 1987-91 1987-91 1987-91 1987-91 1987-91 1988-92 1988-						
10?? Sal Gagliardo 1981-85 Phil Renaud 200-04 1026 Andrew South 1992-95 111 Jeff Roberto 1990-94 959 Demond Cowins 2000-04 110 Vinnie Williams 1987-91 787 Clarence Pierce 1992-96 733 Latif McMorrin 1997-00 656 Bill Triplett 1987-91 640 Lou Mezzina 1988-92 635 Bob Zanzalari 1978-82				112	-	
1026 Andrew South 1992-95 111 Jeff Roberto 1990-94 959 Demond Cowins 2000-04 110 Vinnie Williams 1987-91 787 Clarence Pierce 1992-96 733 Latif McMorrin 1997-00 656 Bill Triplett 1987-91 640 Lou Mezzina 1988-92 635 Bob Zanzalari 1978-82						
959 Demond Cowins 2000-04 110 Vinnie Williams 1987-91 787 Clarence Pierce 1992-96 733 Latif McMorrin 1997-00 656 Bill Triplett 1987-91 640 Lou Mezzina 1988-92 635 Bob Zanzalari 1978-82						
787 Clarence Pierce 1992-96 733 Latif McMorrin 1997-00 656 Bill Triplett 1987-91 640 Lou Mezzina 1988-92 635 Bob Zanzalari 1978-82					5	
733 Latif McMorrin 1997-00 656 Bill Triplett 1987-91 640 Lou Mezzina 1988-92 635 Bob Zanzalari 1978-82				110	Vinnie Williams	1987-91
656 Bill Triplett 1987-91 640 Lou Mezzina 1988-92 635 Bob Zanzalari 1978-82						
640 Lou Mezzina 1988-92 635 Bob Zanzalari 1978-82						
635 Bob Zanzalari 1978-82		*				
616 Isaiah Wilkerson 2008-12						
	616	Isaiah Wilkerson 20	008-12			

Field Go	nals		331	Ryan Woods	2011-13
708	Clarence Pierce	1992-96	551	Tyur Woodo	2011 13
691	Demond Cowins	2000-04	Three-I	Point Percentage (min. 50 made)	
621	Chris Miles	1985-89	66.0	Reggie James (68-103)	1985-89
586	Chris Flores	2009-12	62.4*	Chris Miles (128-205)	1985-89
573	Isaiah Wilkerson	2008-12	44.9	Lance Andrews (229-501)	1989-93
522	Clayton Barker	2002-07	41.7	Ryan Woods (138-331)	2011-13
520	Andrew South	1992-95	41.5	DeShawn Charles (102-246)	1988-00
488	Reggie James	1985-89	40.1	Russell Murdock (91-224)	1989-92
479	Jheryl Wilson	2007-11	40.0	Arjun Ohri (70-175)	2010-12
435	Akida Ellerbee	1994-96	38.1	Damon Lynn (107-282)	2014-pres.
400*	Lance Andrews	1989-93	35.7	Chris Flores (237-664)	2009-13
400	Lance Andrews	1707-73	32.8	Clayton Barker (210-604)	2002-07
Eigld C	a al Attamenta		32.0	Clayton Barker (210-004)	2002-07
1572	oal Attempts Clarence Pierce	1992-96	Eraa Ti	hrows Made	
	Chris Flores	2009-12	478	Demond Cowins	2000-04
1462			416	Clarence Pierce	1992-96
1344	Isaiah Wilkerson	2008-12			
1342	Clayton Baker	2002-07	371	Tom Gallagher	1981-85
1259	Demond Cowins	2000-04	357	Clayton Barker	2002-07
1223	Jheryl Wilson	2007-11	343	Isaiah Wilkerson	2008-12
1116	Chris Miles	1985-89	332	Marc Milbourne Swan	2003-07
1053	Kraig Peters	2004-08	315	Chris Flores	2009-13
968	Andrew South	1992-95	279	Latif McMorrin	1998-00
923	Ahmad Rasool	2000-03	269	Jheryl Wilson	2007-11
			267	Ahmad Rasool	2000-03
	oal Percentage (min. 200 made)		265	Andrew South	1992-95
65.4	Bill Triplett (253-387)	1987-91	263*	Lance Andrews	1989-93
63.9	Marc Milbourne Swan (433-678)	2003-07			
59.5	Akida Ellerbee (435-731)	1994-96	Free-Tl	hrow Attempts	
58.5	Reggie James (488-834)	1985-89	740	Demond Cowins	2000-04
58.1*	Sal Gagliardo (386-664)	1981-85	528	Clarence Pierce	1992-96
			487	Marc Milbourne Swan	2003-07
Three-P	oint Field Goals		454	Clayton Barker	2002-07
259	Clarence Pierce	1992-96	452	Isaiah Wilkerson	2008-12
237	Chris Flores	2009-12	442	Chris Flores	2009-13
229	Lance Andrews	1989-93	428	Jheryl Wilson	2007-11
210	Clayton Barker	2002-07	422	Tom Gallagher	1981-85
151	Kraig Peters	2004-08	407	Latif McMorrin	1997-00
146	Isaiah Wilkerson	2008-12	371	PJ Miller	2009-12
138	Ryan Woods	2011-13			
137	Randle DeFalco	2001-05	Free-Tl	hrow Percentage (min. 75 made)	
132	Jheryl Wilson	2007-11	87.9	Tom Gallagher (371-422)	1981-85
128	Chris Miles	1986-89	84.0	Mars Mellish (100-119)	2001-02
			82.3	Darrow Murdock (144-175)	1987-90
Three-P	Point Attempts		81.2	Ryan Woods (108-133)	2011-13
687	Clarence Pierce	1992-96	79.0*	Chris Miles (181-229)	1985-89
664	Chris Flores	2009-13	78.8	Clarence Pierce (416-528)	1992-96
604	Clayton Barker	2002-07	78.6	Clayton Barker (357-454)	2002-07
501	Lance Andrews	1989-93	77.8	Damon Lynn (91-117)	2014-pres.
467	Kraig Peters	2004-08		• • •	•
439	Isaiah Wilkerson	2008-12	*Complet	te information unavailable. Total is likely h	igher, or average different, tha
409	Jheryl Wilson	2007-11	indicated.		3 <i>3</i> 7 ······
399	Randle DeFalco	2007-11			
398	Owain States	1998-99, 00-01			
370	Swani States	1770-77, 00-01			

Division I Career Records

(competition began in 2006-07)

D. t.		
Points	Cl.: El	2000.42
1724	Chris Flores	2009-12
1577	Isaiah Wilkerson	2008-12
1359	Jheryl Wilson	2007-11
819	PJ Miller	2009-12
682	Ryan Woods	2011-12
659	Kraig Peters	2006-08
603	Nesho Milosevic	2006-08
500	Damon Lynn	2013-pres.
456	Ky Howard	2012-pres.
	Lamar Kearse	2010-12
Scoring A	Verage	
	ames and 10ppg)	
14.1	Chris Flores (1724/122)	2009-13
13.7	Isaiah Wilkerson (1577/113)	2008-12
12.0	Ryan Woods (682/57)	2011-12
11.8	Jheryl Wilson (1359/115)	2007-11
11.4	Kraig Peters (659/58)	2006-08
10.4	Nesho Milosevic (603/58)	2006-08
10.4	resilo iviliosevie (003/30)	2000-00
Rebound	s	
(min. 300)		
616	Isaiah Wilkerson	2008-12
492	Jheryl Wilson	2007-11
482	Dan Stonkus	2006-10
472	Chris Flores	2009-12
436	Nesho Milosevic	2006-08
319	Ryan Regis	2008-10
ъ		
Rebound	_	
	games and 4 rpg)	2007.00
7.5	Nesho Milosevic (436/58)	2006-08
5.5	Isaiah Wilkerson (616/113)	2008-12
4.5	Dan Stonkus (482/107)	2006-10
4.3	Jheryl Wilson (492/115)	2007-11
Assists		
330	Chris Flores	2009-12
323	PJ Miller	2009-12
250	Jheryl Wilson	2007-11
199	Isaiah Wilkerson	2008-12
172	Ky Howard	2012-pres.
Blocks 145	Dan Stonkus	2006-10
143		2008-10
83	Ryan Regis	
	Daquan Holiday	2011-pres.
64	Sean McCarthy	2009-12

Nesho Milosevic

2006-08



Ky Howard

Steals (min	. 70)	
212	Chris Flores	2009-13
135	Isaiah Wilkerson	2008-12
127	PJ Miller	2009-12
128	Jheryl Wilson	2007-11
75	Justin Garris	2007-09
Games (mi	in. 100)	
122	Chris Flores	2009-12
118	Ryan Regis	2008-12
115	Jheryl Wilson	2007-11
113	Isaiah Wilkerson	2008-12
112	PJ Miller	2009-12
107	Dan Stonkus	2006-10
Field Goal	ls (top 5)	
586	Chris Flores	2009-12
544	Isaiah Wilkerson	2008-12
479	Jheryl Wilson	2007-11
296	PJ Miller	2009-12
232	Nesho Milosevic	2006-08
Field-Goa	1 Attempts (top 5)	
1462	Chris Flores	2009-12
1344	Isaiah Wilkerson	2008-12
1223	Jheryl Wilson	2007-11
695	PJ Miller	2009-12

613	Kraig Peters	2006-08
Field-Go	oal Percentage	
(min. 100	made per game and .400)	
.592	Terrence Smith (181/306)	2012-pres.
.473	Dan Stonkus (134/283)	2006-10
.452	Nesho Milosevic (232/513)	2006-08
.426	PJ Miller (296/695)	2009-12
.410	Ryan Woods (218/532)	2011-12
.405	Isaiah Wilkerson (544/1344)	2008-12
.401	Chris Flores (586/1462)	2009-12
Tri D	. F. 116 1 (: 400)	
	oint Field Goals (min. 100)	2000 12
237	Chris Flores	2009-12
146	Isaiah Wilkerson	2008-12
138	Ryan Woods	2011-12
132	Jheryl Wilson	2007-11
107	Damon Lynn	2013-pres.
106	Kraig Peters	2006-08
Three-Pe	oint Attempts	
664	Chris Flores	2009-12
439	Isaiah Wilkerson	2008-12
409	Jheryl Wilson	2007-11
331	Ryan Woods	2011-13
314	Kraig Peters	2006-08
282	Damon Lynn	2013-pres.



Tim Coleman

	Point Percentage (min. 60 made/.330	* /
.417	Ryan Woods (138/331)	2011-13
.400	Arjun Ohri (70/175)	2010-12
.379	Damon Lynn (107/282)	2013-pres.
.357	Chris Flores (237/664)	2009-12
.338	Kraig Peters (106/314)	2006-08
Free-T1	nrows Made	
343	Isaiah Wilkerson	2008-12
315	Chris Flores	2009-12
269	Jheryl Wilson	2007-11
223	PJ Miller	2009-12
135	Nesho Milosevic	2006-08
128	Ky Howard	2012-pres.
123	Kraig Peters	2006-08
Free-T1	nrow Attempts	
452	Isaiah Wilkerson	2008-12
442	Chris Flores	2009-12
428	Jheryl Wilson	2007-11
371	PJ Miller	2009-12
314	Kraig Peters	2006-08
236	Nesho Milosevic	2006-08
Free-T1	nrow Percentage (min. 50 made)	
.812	Ryan Woods (108/133)	2011-12
.778	Damon Lynn (91-117)	2013-pres.
.759	Isaiah Wilkerson (343/452)	2008-12
.753	Clayton Barker (55/73)	2006-07
.740	Tim Coleman (57/77)	2013-pres.
.722	Terrence Smith (52/72)	2012-pres.
.713	Chris Flores (315/442)	2009-12
	(/ /	

Single Season Records

****sch	ool pre-NCAA era record (before 74-75)		178	Lance Andrews	1991-92
	ol Division III era record (74-75 to 96-97)		169	Brian Joyce	1996-97
**school Division II era record (97-98 to 2005-06)			159	Clarence Pierce	1995-96
*school	Division I era record (2006-07 to present)		151	Russell Murdock	1989-90
	, , ,		147	DeShawn Charles	1999-00
Total Po	oints (top 10)		133	Ahmad Rasool **	2000-01
624	Clarence Pierce ***	1994-95			
598	Demond Cowins **	2003-04	Total B	Blocks (top 10)	
	Clarence Pierce	1995-96	198	Tory Black ***	1996-97
575	Chris Miles	1988-89	128	Andrew South	1993-94
570	Clayton Barker	2005-06	111	Andrew South	1992-93
564	Mars Mellish	2000-01	105	Andrew South	1994-95
557	Reggie James	1988-89	97	Tory Black **	1997-98
550	Demond Cowins	2002-03	63	Tory Black	1995-96
542	Lance Andrews	1990-91	56	Demond Cowins	2003-04
535	Akida Ellerbee	1995-96	49	Dan Stonkus *	2007-08
			44	Daquan Holiday	2012-13
Points I	Per Game (20 ppg or above)		41	Dan Stonkus	2006-07
24.3	Clarence Pierce ***	1993-94			
22.3	Gary Miller	1973-74	Total S	iteals (top 10)	
22.1	Clarence Pierce	1995-96	94	Brian Joyce ***	1996-97
21.9	Clayton Barker **	2005-06		Clarence Pierce	1995-96
21.4	Demond Cowins	2003-04	93	DeShawn Charles **	1999-00
20.9	Mars Mellish	2000-01	79	Mars Mellish	2001-02
20.8	Clarence Pierce	1994-95		Joe Marcotte	1994-95
20.5	Arnold Giovannoli	1952-53	76	Clarence Pierce	1994-95
20.0	Jerome Anderson	1980-81	74	Joe Marcotte	1993-94
			73	Ahmad Rasool	2000-01
	ebounds (at least 300)		71	Clayton Barker	2002-03
402	Joe Galvao ****	1968-69	70	Lance Andrews	1992-93
372	Andrew South ***	1993-94			
370	Bob Zanzalari	1979-80		t Field Goals (min. 70)	
338	Latif McMorrin	1998-99	107	Damon Lynn*	2013-14
335	Andrew South	1994-95	84	Ryan Woods	2012-13
319	Andrew South	1992-93		Clarence Pierce ***	1994-95
306	Demond Cowins **	2003-04	82	Mars Mellish **	2001-02
			79	Lance Andrews	1990-91
	ds Per Game (top 10)		77	Kevin Jackson	1991-92
22.3	Joe Galvao ****	1968-69	70	Chris Flores	2012-13
14.2	Bob Zanzalari***	1979-80			
13.8	Andrew South	1993-94		Played	2011 12
12.6	Bob Zanzalari	1980-81	32	Isaiah Wilkerson *	2011-12
12.4	Andrew South	1994-95		Chris Flores*	2011-12
12.3	Andrew South	1992-93		Lamar Kearse*	2011-12
11.3	Latif McMorrin	1998-99	21	Arjun Ohri*	2011-12
11.0	Latif McMorrin	1999-00	31	Chris Flores	2009-10
10.9	Demond Cowins **	2003-04		Gary Garris	2008-09
10.5	Clarence Pierce	1995-96	20	Justin Garris	2008-09
Total A	Total Assists (top 10)		30	many tied	
292	Joe Marcotte ***	1994-95	(au iotal	ls 31 or more done in Div. I)	
292	Lance Andrews	1992-93			
202	Mark Tompeck	1976-77			
193	Joe Marcotte	1993-94			
175	Joe marcolle	1773-74			



2011-12

2011-12 1991-92

2012-13

2013-14

Damon Lynn

Isaiah Wilkerson*

Isaiah Wilkerson*

Kevin Jackson Chris Flores*

Damon Lynn

Games Started

412

408

0.1	1000001	
	Gary Garris *	2008-09
30	several tied	
(31 both	done in Div. I)	
Field G	oals Made (top 5 totals)	
240	Chris Miles ***	1988-89
220	Akida Ellerbee	1995-96
216	Reggie James	1988-89
201	Demond Cowins **	2003-04
195	Demond Cowins	2002-03
	Chris Miles	1986-87
Field G	oal Attempts (min. 400)	
475	Clayton Barker **	2005-06
456	Mars Mellish	2001-02
453	Chris Miles ***	1988-89

Field Goal	Pct. (top 5 totals)	
71.3	Bill Triplett (169-237) ***	1989-90
66.1	Akida Ellerbee (185-280)	1994-95
66.1	Marc Milbourne Swan (127-192) **	2005-06
64.0	Sal Gagliardo (142-222)	1984-85
63.0	Terrence Smith (154-245) *	2013-14
	,	
3-Point FO	G Attempts (top 5 totals)	
282	Damon Lynn*	2013-14
223	Mars Mellish **	2001-02
215	Clarence Pierce ***	1994-95
207	Owain States	1998-99
201	Chris Flores	2012-13
	Ryan Woods	2012-13
	G Pct. (min. 30 made; top 5)	4000.00
67.0	Reggie James (59-88) ***	1988-89
66.1	Lance Andrews (37-56)	1989-90
63.1	Chris Miles (41-65)	1987-88
	Chris Miles (41-65)	1986-87
61.3	Chris Miles (46-75)	1988-89
Free Thro	ws Made (top 5)	
168	Demond Cowins **	2003-04
158	Demond Cowins	2002-03
157	Clarence Pierce ***	1995-96
137	Tom Gallagher	1984-85
134	Clarence Pierce	1994-95
131	Charefree Fierce	1,,,,,,
Free Thro	w Attempts (top 5)	
245	Demond Cowins **	2003-04
232	Demond Cowins	2002-03
221	Clarence Pierce ***	1995-96
182	Latif McMorrin	1999-00
179	Marc Milbourne Swan	2004-05
TD /751	D . (
	w Pct. (min. 35 made; top 5)	1004.05
90.4	Chris Kelley ***	1994-95
90.0	Chris Miles	1986-87
89.5	Tom Gallagher	1984-85
87.6	Tom Gallagher	1981-82
87.0	Tom Gallagher	1983-84

Division I Single Season Records

(competition began in 2006-07)

Points			Blocks	(min. 28)	
517	Isaiah Wilkerson	2011-12	49	Dan Stonkus	2007-08
500	Damon Lynn	2013-14	44	Daquan Holiday	2012-13
491	Chris Flores	2012-13	41	Dan Stonkus	2006-07
438	Chris Flores	2009-10	36	Dan Stonkus	2008-09
426	Jheryl Wilson	2009-10	31	Daquan Holiday	2013-14
418	Chris Flores	2011-12	29	Tim Coleman	2013-14
409	Isaiah Wilkerson	2010-11	28	Ryan Regis	2011-12
402	Ryan Woods	2012-13		Ryan Regis	2010-11
382	Jheryl Wilson	2010-11			
377	Chris Flores	2010-11	Steals ((min. 40)	
	Isaiah Wilkerson	2009-10	69	Chris Flores	2012-13
			56	Isaiah Wilkerson	2011-12
Scoring	Average (min. 20 games; 13 ppg)		55	Chris Flores	2009-10
17.2	Damon Lynn	2013-14	49	Gary Garris	2008-09
16.9	Chris Flores	2012-13	48	PJ Miller	2012-13
16.2	Isaiah Wilkerson	2011-12	46	Chris Flores	2010-11
14.4	Ryan Woods	2012-13	42	Chris Flores	2011-12
14.2	Jheryl Wilson	2009-10	41	Jheryl Wilson	2008-09
14.1	Chris Flores	2009-10		yy	
13.6	Isaiah Wilkerson	2010-11	Games	(min. 30)	
13.2	Jheryl Wilson	2010-11	32	Isaiah Wilkerson	2011-12
13.0	Isaiah Wilkerson	2009-10		Chris Flores	2011-12
10.0	Tourist Willies	2007 10		Arjun Ohri	2011-12
Reboun	nds			Lamar Kearse	2011-12
234	Nesho Milosevic	2007-08	31	Chris Flores	2009-10
212	Isaiah Wilkerson	2011-12		Gary Garris	2008-09
202	Nesho Milosevic	2006-07	30	Isaiah Wilkerson	2010-11
185	Isaiah Wilkerson	2010-11		Chris Flores	2010-11
176	Gary Garris	2008-09		PJ Miller	2010-11
173	Terrence Smith	2013-14		Jheryl Wilson	2009-10
167	Dan Stonkus	2006-07		Sammy Schickel	2009-10
107	Dan otomico	2000 07		,	
Rebour	nd Average (min. 20 games)		Field G	Goals (min. 120)	
8.1	Nesho Milosevic	2007-08	179	Isaiah Wilkerson	2011-12
7.0	Nesho Milosevic	2006-07	159	Chris Flores	2012-13
6.6	Isaiah Wilkerson	2011-12	154	Damon Lynn	2013-14
6.2	Isaiah Wilkerson	2010-11	152	Chris Flores	2011-12
6.0	Terrence Smith	2013-14	151	Damon Lynn	2013-14
5.8	Dan Stonkus	2006-07		Chris Flores	2009-10
5.7	Gary Garris	2008-09	150	Jheryl Wilson	2009-10
	•		149	Isaiah Wilkerson	2010-11
Assists	(min. 70)		142	Jheryl Wilson	2010-11
105	Ky Howard	2013-14	134	Nesho Milosevic	2007-08
104	Chris Flores	2011-12	125	Ryan Woods	2012-13
102	PJ Miller	2012-13	124	Chris Flores	2010-11
90	PJ Miller	2010-11	121	Isaiah Wilkerson	2009-10
83	Chris Flores	2012-13			
76	Jheryl Wilson	2009-10			
74	Chris Flores	2010-11			
73	Clayton Barker	2006-07			
	•				

Field-G	oal Attempts (min. 330)		Free-T1	hrows Made	
412	Isaiah Wilkerson	2011-12	115	Isaiah Wilkerson	2011-12
408	Chris Flores	2012-13	103	Chris Flores	2012-13
405	Damon Lynn	2013-14	101	Isaiah Wilkerson	2009-10
391	Jheryl Wilson	2009-10	93	Nesho Milosevic	2007-08
364	Chris Flores	2011-12	92	PJ Miller	2012-13
359	Chris Flores	2009-10	91	Damon Lynn	2013-14
356	Isaiah Wilkerson	2010-11	84	Ky Howard	2013-14
336	Jheryl Wilson	2008-09	82	Chris Flores	2010-11
331	Chris Flores	2010-11		Jheryl Wilson	2009-10
551	G.III.0 1 10100	2010 11	78	Chris Flores	2009-10
Field-G	toal Percentage (min. 2.5 made per game)		, ,		2002 10
.629	Terrence Smith (154/245)	2013-14	Free-T1	hrow Attempts	
.603	Marc Milbourne Swan (73/121)	2006-07	159	Nesho Milosevic	2007-08
.462	Ky Howard (80/173)	2012-13	141	PJ Miller	2012-13
.456	Nesho Milosevic (98/215)	2006-07	141	Isaiah Wilkerson	2011-12
.450	Nesho Milosevic (134/298)	2007-08	138	Isaiah Wilkerson	2009-10
. т. Э. О	resito iviliosevie (134/270)	2007-00	135	Chris Flores	2012-13
Three_l	Point Field Goals		126	Jheryl Wilson	2009-10
107	Damon Lynn	2013-14	125	Ky Howard	2013-14
84	Ryan Woods	2012-13	123	Jheryl Wilson	2008-09
70	Chris Flores	2012-13		Chris Flores	
62	Chris Flores	2012-13	118	Chris Flores	2010-11
58	Chris Flores	2009-10	Erron Ti	heavy Parantana (min 50 mada)	
				hrow Percentage (min. 50 made)	2012 13
56	Kraig Peters	2007-08	.829	Ryan Woods (68/82)	2012-13
54	Ryan Woods	2011-12	.816	Isaiah Wilkerson (115/141)	2011-12
51	Jheryl Wilson	2010-11	.798	Kraig Peters (71/89)	2007-08
50	Kraig Peters	2006-07	.778	Damon Lynn (91/117)	2013-14
47	Chris Flores	2010-11	.766	Isaiah Wilkerson (59/77)	2008-09
terte .			.763	Chris Flores (103/135)	2012-13
	Point Attempts	2012 11	.754	Kraig Peters (52/69)	2006-07
282	Damon Lynn	2013-14	.753	Clayton Barker (55/73)	2006-07
201	Ryan Woods	2012-13	.740	Tim Coleman (57/77)	2013-14
	Chris Flores	2012-13	.732	Isaiah Wilkerson (101/138)	2009-10
171	Chris Flores	2011-12			
169	Kraig Peters	2007-08	Di	vision I Firs	te
154	Chris Flores	2009-10			
145	Kraig Peters	2006-07		in—Game 1 vs. Manhattan, 56-55 (11	
140	Clayton Barker	2006-07		asket—Marc Milbourne Swan, layup (1	,
138	Chris Flores	2010-11		ebound—Swan (18:43 first half, defens	<i>'</i>
				ssist—Clayton Barker (17:19 first half,	assisted Dan Stonkus)
	Point Percentage (min. 35 made and .350)			eal— Courcy Magnus (15:49 first half)	
.415	Ryan Woods (54/130)	2011-12		locked Shot—Dan Stonkus (5:06 first	
.412	Ryan Woods (84/201)	2012-13		hree-Point Basket—Andrew Engel (1	
.404	Lamar Kearse (36/89)	2010-11		ead—8-7 on Engel's three-pointer with	
.386	Jheryl Wilson (51/132)	2010-11		t Lead of Opening Game—two point	ts (twice in the first half,
.379	Damon Lynn (107/282)	2013-14		nes in second half)	
.377	Chris Flores (58/154)	2009-10		t Deficit of Opening Game—14 (trail	led, 39-25, with 16:08
.373	Isaiah Wilkerson (44/118)	2011-12	remainii		
.368	Arjun Ohri (42/114)	2011-12	Game-V	Winning Basket—Clayton Barker layu	p for 56-55 lead with 31
.363	Chris Flores (62/171)	2011-12	seconds	remaining	
.355	Isaiah Wilkerson (43/121)	2010-11	First Pl	ayer to Reach Double-Figure Scoring	ng—Nesho Milosevic (layup
				12 remaining)	
			First Pl	ayer to Reach Double-Figure Rebou	ınding—Nesho Milosevic
			(4.50 ====	maining)	

(4:50 remaining)

 $\mathbf{57}$

Division I Superlatives

vs. Di	vision I Oppo	onents only
NJIT	TEAM	Opponents
97 vs. Utah Valley (L, 97-99, 2 ot; 2/9/12)	Points	104, North Dakota State, (3.1.07)
34 (34-55) Houston Baptist, (1/15/11)		
76 (29-76) at Longwood, (2/18/08)		
.618 (34-55) vs. Houston Baptist, (1.15.11)	FG Pct	
18 (18-36) vs. Longwood, (2/25/12)		
24 1 1/0/05/40		
36 vs. Longwood, (2/25/12)		39 (13-39), Army, (11/15/13)
36 at Maine, Vermont (12/1/07, 11/20/07)		
.643(9-14), at New Hampshire (11/17/13)		
31 (31-43) at Army (11/15/13)		
43 (31-43) at Army (11/15/13)		
		46 (34-46), Manhattan (11/13/10)
.889 (16-18) vs. Utah Valley (2/2/08)	FT Pct	
	(Min 10 Attempts)	
54 at Fairleigh Dickinson, (2/1/11)	Rebounds	55, Utah Valley, (1/28/12)
25 vs. Longwood/Chicago State	Assists	27, North Dakota State (3.1.07)
(2/25/12; 3/5/11)		
17 vs. Penn (1/17/13)	Steals	18, Chicago State (1/31/09)
13 at Fairleigh Dickinson (2/1/11)		
,	11	
NUT	vs. all oppon	
NJIT 24 Down a Lawrence NG A 8 T /4 /48 /440	TEAM	Opponents
34, Damon Lynn vs. NC A&T (1/18/14)		
12 (12-15) Jheryl Wilson vs. South Dakota (2/12/11)		13 (13-20), Earl Brown, Saint Francis U (1/4/14)
05 (7.05) Cl . D.1 . N. (4./0./07)		
25 (7-25), Clayton Baker vs. Navy (1/2/07)		
9 (9-18), Damon Lynn at NC A&T (1/18/14)		
18 (9-18), Damon Lynn at NC A&T (1/18/14)	•	
.714 (5-7) Isaiah Wilkerson vs. Chicago State (3/5/11)		769, (10-13), Patrick Mitchell, North Dakota (2/23/10)
44/4440 T : 1 W? 11 T 1: 1 /4/0/40	(Min 10 Attempts)	40 1 10 1 1/4/44/00
14 (14-16), Isaiah Wilkerson at Lehigh (1/2/10)		
16 (14-16), Isaiah Wilkerson at Lehigh (1/2/10)		
1.000 (12-12), Chris Flores vs. HBU (3/12/10)		
	(Min 10 Attempts)	(Note: Four players have gone 9-9 vs. NJIT)
17, Daquan Holiday vs. Chicago State (1/12/13)		
9, PJ Miller vs. Chicago State (1/12/13)		
		11, Pierre Curtis, James Madison, (12/30/06)
11, Ryan Toolson, Utah Valley (2/28/09)		
6, Damon Lynn vs. NC Central (2/25/14)		9, Paul Stoll, Texas-Pan American (1/26/08)
6, Chris Flores at Houston Baptist (2/2/13)		
6, Chris Flores vs. Penn (1/17/13)		
6, Chris Flores at North Dakota (2/26/11)		
6, Chris Flores at Rutgers (12/19/09)		
6, Andrew Engel vs. Lafayette (12/4/06)		
9, Sean McCarthy at FDU (2/1/11)	Blocked Shots	9, Hamady Ndiaye, Rutgers (12/19/09)

All-Time Varsity Roster (1924-1927; 1934-35;1936-1939; 1978-79 thru 2013-14)

A

ACCURSO, Joe 00 01 02 ALONSO, Caesar 87 ANDERSON, Jerome 80 81 ANDREWS, Brent 94 ANDREWS, Lance 90 91 92 93

В

BABER, Sean 96 BACKHUS, Fred 79 BAILEY, Jermaine 93 **BAKANAU 35** BALDYGA, Rich 80 81 82 83 BARKER, Clayton 03 05 06 07 BASTIAN, Quentin 13 BAUER, C. 24 BAULKMAN, M. 81 **BELTAIRE 27** BENN, Ralph 34 BERGMAN, Samuel 34 BIANCO, Mike 94 95 BILALI, Kujtim 79 80 81 82 BLACK, Tory 96 97 98 BOLTON, Donald 38 39 BOND, Will 11 BONNER, Joe 93 BOOTH, Kevin 87 BORMAN, F. 24 BRANNICK, Jim 79 BREMDLAN, J. 25 BRIGUGILO, Al 80 BROWN, Charles 86 87 88 BROYER, Zach 92 BUBET, Wayne 82 83 BURGAGNI, Nick 91 BURNS, Kevin 02 03 BUSH 25 26 27 BUYDOS, Ralph 62

C

CABRERA, Rich 91
CAIOLA, Joe 79 80
CAMPOS, Daniel 00
CASALE, Tom 62
CASTLE, Keicy 01
CATALANO, Michael 97 98 99 00
CHAIMOVITCH 35
CHANCE, Curtis 86 87
CHANCE, Ken 83 84 85 86 90
CHARLES, DeShawn 99 00
CHOMINSKY, Sam 73

COHEN, Ralph 37 COLEMAN, Brian 90 COLEMAN, Tim 14 COLEY, Anthony 98 01 CONKLIN, James 62 COWINS, Demond 01 02 03 04 CRAWLEY 27 CRESPO, Jose 96 CRUSO, James 09

D

DAMITZ, F. 24 25 DARNELL, Matt 10 DAVIS, Shondell 91 92 DEAN, Ed 97 DEERING, Harry 89 DeFALCO, Randle 02 03 04 05 DEL TUFO, Lou 71 DEMPSEY, Will 97 98 99 00 DENCH, Brian 05 06 DIAZ, Mike 94 DiFRANCESCO, Bob 80 DIXON, Johnathan 06 DREYER, Paul 62 DROSOS, Gus 84 85 86 87 DUNCAN, Jake 14 DUNN, Marty 62 D'ZIO, Larry 88 89

Ε

EADY, T. 82 83 EDWARDS, Kyle 05, 06, 08 ELLERBEE, Akida 93 95 96 ELLOR 39 ENGLE, Andrew 07 EPPS, Tyler 08 EYHERAMENDY, Olivier 00 01 02 03

F

FABER 35 FEHN, Gil 37 38 39 FEINTUCH, Justin 00 01 02 FITZSIMMONS, Robert 10 FLORES, Chris 10 11 12 13 FORST, Keith 01 FOSTER, Victor 88 FRICK, Garrett 12

G

GAGLIARDO, Sal 82 83 84 85 GALLAGHER, Andy 73



Daquan Holiday

GALLAGHER, Tom 82 83 84 85 GANN, Kevin 83 84 GARRATT, John 37 38 GARRIS, Justin 08 09 GARRIS, Gary 09 10 GIBBONS 27 GODFREY, Norm 37 GOEB, Bob 71 GOODSON, Jamal 94 GORDON, Wycliffe 97 GORESH, Keith 95 **GORMAN 35** GRAUSAM, Bobby 73 GREEN, Corey 88 GREENE, John 91 93 94 95 GRENGER, Bob 88 GRIFFING, Bill 85 86 87 GRIFFING, Bob 87 GRITZMAN, Oren 99 GULLEY, Jeff 94 GUYDAN, Tim 80 81 82 83

Н

HAGGERTY, John 37
HALL, Kenny 96
HALL, Raymond 37 38 39
HAMEED, Quadir 95
HANSEN, John 37
HARRISON, Rob 97
HARRIS, Eugene 04
HAWA, Sam 80
HEDMEN, William 34
HENDERSON, Mark 80 81
HENDRICK, M. 83
HENDRICK, Jamal 96

All-Time Varsity Roster (1924-1927; 1934-35;1936-1939; 1978-79 thru 2013-14)

HILL, Kenny 96 HINTON, John 77, 78 HIRST, Chas. 34 HLAVATY, Mike 79 HOFFMAN, H. 34 HOLIDAY, Daquan 12 13 14 HOLMES, Gerald 84 85 86 HOSKING, H. 25 HOWARD, Ky 13 14 HURT, James 05

IFERGAN, Moti 99 00

JACKSON, Kevin 89 90 91 92 JAMES, Reggie 86 87 88 89 JEFFERSON, Rey 08 JOERREN 27 JOHNS, Akeil 98 JOHNSON, Brett 05 06 07 08 JOHNSON, Dytanya 11 JOHNSTON, James 38 JONES, Alex 92 93 JONES, Marques 12 JONES, Thomas 95 JOYCE, Brian 97 JURCISIN, Kenny 73 75

KEARSE, Lamar 11 12 KELLY, Andy 84 KELLY, Christopher 95 KESSLER, Charles 38 39 KIELY, Yung-Kwang 02 03 KNUTSEN, Roy 62 KONEK, Jason 93 KOREN, Itay 99 00 KOSIEROWSKI, Stan 73 KURAN, Ron 86


L LASKY, Mark 92 93 LEAP, Dennis 82 LEBLEIN, R. 90 LEE, Mike 03 04 LEDESMA, Claudio 05 LEFFLER 35 LENNARD, Derek 88 90 LEWIS, Dan 07 LISOVICZ, Jim 79 LOPEZ, Nick 10 LORENG, Billy 79 LUNESKI 27 LYNCH, Kevin 94 95 96 97 LYNCH, Lancy 82 LYN, Brendon 08 09 LYNN, Damon 14 LYNN, L. 82

MACZKO, Mike 09

MADRIGAL, Franklin 96

M

MAGNUS, Courcy 05 06 07 08 MANNING, Michael 07 MANSON, Ira 91 MARCOTTE, Joe 94 95 MARTINEZ, Paul 85 MARTINS, Matt 00 01 02 MASON, Ira 91 MATHIS 35 MAYFIELD, Montana 14 McCARTHY, Sean 10 11 12 13 McGEE, Norm 85 86 87 88 McKAY, Josh 04 McMORRIN, Latif 98 99 00 MEIXNER, Tom 87 88 89 MELICK 27 MELLISH, Mars 02 MERRITT, Rod 86 87 88 89 MEYER, C. 25



Montana Mayfield

MEZZINA, Lou 89 90 91 92
MIKULAS, Jose 03 04
MILBOURNE SWAN, Marc 03 04 05 06 07
MILES, Chris 86 87 88 89
MILLER, Gary 73
MILLER, PJ 10 11 12 13
MILOSEVIC, Nesho 07 08
MORMILE, John 90 91
MORRISON, Carl 80 81 82 83
MURDOCK, Darrow 88 89
MURDOCK, Russell 90 91 92

N

NGOMA, Alphonse 99 NICHOLAS, Daron 95 **NWEKE, Odera 12 13 14**

0

O'BOYLE, Ian 05 OHRI, Arjun 11 12 ONYEBUCHI, Drew 11 ORTELLI, T. 90 OUTLEY, Charles 97

P

PALMER, Adam 93 PARNES 35 PASTOR, Nick 90 PATEL, Jay 80, 81 PATTON, L. 25, 26, 27 PETERS, Kraig 05 06 07 08 PETERSON, John 85 86 87 PETRIC, Andre 80 81 PICINICH, Jim 84 PICO, N. 25, 26, 27 PIERCE, Clarence 93 94 95 96 PIVKO 35 PLEASANT, Lamont 92 93 PORTO, Steve 98 POWELL, Curt 93 POWELL, Jeff 39 PRATOLA, Anthony 95 PREUSTER, W.J. 34 PRICE, Sean 98 PRINCE, Glenn 84 88 89 PROFET, Fritz 82 PUENTES, Leon 89 90 91 92 PUISHES 27

R

RANDOLPH, Fred 93 RANFT, Mike 01 RANKINE, Dave 98 RASOOL, Ahmad 01 02 03 RECIO, Jose 71 REDDICK, Rashad 96 REINL, Matt 83 85 86 REGIS, Ryan 09 10 11 12 RENAUD, Phil 01 02 03 04 RICCIARDI, Steve 98 RIPOLL, John 79 80 81 ROBERTO, Jeff 91 92 93 94 ROGERS, Warren 84 85 86 87 ROSAMILIA, D. 24 ROSEMOND, Carlito 98 ROSS, Haason 89 RUCK, Thomas 60, 61 RUNFOLO, J. 81 RYAN, Mike 82 83 84 85

S

ST. PIERRE. Bill 62 SAMUELS, Jim 73 SAMUELS, Phil 71 SCHEFFLER, Pete 80 81 82 83 SCHICKEL, Sammy 10 11 12 SCHICKEL, Teddy 09 10 11 12 SCHMIDT, Paul 38 SCHNEIDER 35 SCHNEIDER, John 71 73 SHABUNIA, Mark 73 SHINOL, Henry 62 SILCOTT, Kherel 11 12 SINCIRE, Teddy 00 SINGLETON, Andre 85 86 SKEMA, Paulius 08 09 SKURLA, Peter 38 39 SMALL, Bernie 71 SMITH, CE. 34 SMITH, Terrence 13 14 SOFMAN, Steve 83 84 85 86 SOLAR, David 94 95 SONNEMA, Jeff 95 96 97 98 SORIANO, Wilbur 92 SOUTH, Andrew 93 94 95

SPECKMAN 25 SPRUILL, Joe 04 05



Winfield Willis

STARR, Jeff 98 00 STATES, Owain 99 00 01 STEWART, Donald 91 92 93 STEWART, Eugene 89 STONE, Alex 06 07 STONKUS, Dan 07 08 09 10 SUAREZ, Orlando 79 SULLIVAN, John 62 SYDNOR, Nigel 13 14

T

TARBOX 39
TASKA, John 37, 38
TAVARES, Anthony 97 98
TAYLOR, Brian 96
THOMAS, Ben 88
TOMPECK, Mark 79
TORRES, Ruben 73
TOTE, Bill 71
TOWNSEND 27
TREVINO, Pedro 01
TRIPLETT, Bill 88 89 90 91
TSELENTAKIS, Emmanuel 14

U

UBINSKI, Brian 95 96 97 UKAWUBA, Rob 14 ULANETSKY, H. 24 URBAN, Ricky 01 02 03 04

V

VAN HOUTON 27 VENEY, P. 81 VERDERESE, Tony 62

W

WALSH, John 63, 64, 65, 66 WARREN, A.J. 99 00 WEEKS, Kevin 96 WEINSTEIN, E. 25, 26, 27 WELGOS, Bob 62 WHITE, Henry 03 04 05 06 WIGGINS, David 99 WILKERSON, Isaiah 09 10 11 12 WILKINS, Skip 62 WILLIAMS, Barry 81 82 WILLIAMS, Robie 71 WILLIAMS, Vince 88 89 90 91 WILLIS, Winfield 14 WILSON, Jheryl 08 09 10 11 WISHART, Leonard 34 35 WOODS, Ryan 12 13

Y

YANNI, Rich 79 80

Z

ZANZALARI, Bob 79 80 81 82 ZARIN, Dave 37 38 39 ZENTE, Joe 79

Only second year of playing season listed; i.e. 03 = 2002-03 season.

Corrections welcome. Please contact Stephanie Pillari at pillari@njit.edu

Current players bold

All-Time Records vs. Opponents

Adelphi	Florida Tech	Mt. St. Mary's	4-3
Albany Pharmacy	Fordham	Mt. St. Vincent	19-2
Alvernia	Franklin Pierce	Nat'l Agricultural	1-0
American	Georgetown	New Hampshire	2-0
American (PR)2-0	Glenville State	New Jersey City (aka JC State, JC Teacher	s)11-14
American International0-2	Goldey-Beacom	New Orleans	1-1
Army	Goucher1-0	New York Maritime	28-5
Babson0-2	Hamilton	New York Institute of Technology	8-2
Bard	Hampton	New York University	
Barry	Hartford0-1	Northeastern Bible	
Baruch	Haverford	North Carolina A&T	0-2
Binghamton	Hofstra0-1	North Carolina Central	0-2
Bloomfield (aka Bloomfield Seminary)17-30	High Point	North Dakota	
Bloomfield Seminary0-3	Holy Cross0-1	North Dakota State	
Bentley	Holy Family	North Florida	
Boston College0-1	Holy Names	Norwich	
Boston State	Houston Baptist	Nova Southeastern	
Bowie State1-1	Howard	Nyack	
Brooklyn0-2	Hunter	Occidental	
Bryant	Husson	Old Westbury.	
Butler	Illinois Tech	Pace	
Caldwell	Indiana Tech0-1	Panzer	
UC Riverside	Inter-American	Paterson State	
Cal. Maritime	IPFW	Paterson Teachers	
Cathedral2-1	James Madison	Pattan	
Catholic	Jersey City State5-13	Penn	
CCNY	Jersey City Teachers	Penn State	
Centenary	John Jay6-1		
· · · · · · · · · · · · · · · · · · ·	* * *	Navy	
Central Connecticut State0-1	John Marshall	Penn State Abington	
Central Florida0-2	Kean (aka Newark Normal, Newark Teachers,	Penn State-Capitol.	
City Tech (NY)	Newark State)	Philadelphia	
Clarkson1-0	Kutztown0-1	Philadelphia Bible	
Chicago State	Lafayette	Philadelphia Textile	
Coast Guard0-2	La Salle	Pitt-Johnstown.	
Colgate1-1	La Verne	Plymouth State	
Columbia	Lehman	NYU-Poly(aka Polytechnic, Brooklyn Poly	
Columbia Pharmacy	Lehigh	Pratt	
Concordia (NY)9-3	LIU Brooklyn3-4	Providence	
Connecticut College	Longwood	Puerto Rico	
Cooper Union	Lowell Tech	Queens (NC)	
Cornell0-2	Loyola (MD)	Queens (NY)	
CSU Bakersfield0-2	Lycoming1-0	Quinnipiac	
CW Post5-1	Lyndon State (VT)1-0	Ramapo	
Daemen	Maine2-2	Richard Stockton	
Dana0-2	Maine-Machias	Rider	
Dartmouth0-0	Manhattan	Roberts Wesleyan	
DC Teachers	Manhattan, SI0-1	Rochester Institute of Technology	4-0
Delaware State1-2	Manhattanville11-3	Rollins	0-2
District of Columbia (aka DC Teachers)1-0	Mansfield	Rose-Hulman	0-1
Dominican (NY)	Marquette0-0	Rowan (aka Glassboro State)	0-3
Dowling2-4	Maryland	Rutgers	0-5
Drew	Maryland Eastern Shore	Rutgers-Camden	3-2
Duquesne	Marywood	Rutgers-Newark (aka Newark, Newark Ar	ts & Sci
East Stroudsburg1-3	Massachusetts Institute of Technology 2-1	ence)	.31-18
Eckerd	Medgar Evers1-0	Rutgers Pharmacy	5-6
Elmira	Mercy (NY)	Saint Anselm	
Eastern Nazarene	Merrimack	Saint Elizabeth	1-0
Fairleigh Dickinson	Michigan	Saint Francis U	
Fairleigh Dickinson-Madison 8-13	Molloy	Saint Michael's	0-1
Felician7-6	Monmouth1-14	Saint Peter's	0-3
Fisher (MA)	Montclair State (aka Montclair Teachers)4-14	Saint Joseph's	3-0
Fitchburg State1-0	Montclair Teachers	Saint Joseph's (NY)	
Florida Southern	Montevallo	Saint Thomas Aguinas	

Salcili State0-2	TCAAS-1 all Afficilicati	WITCHOCK
Sarah Lawrence1-0	Towson	Wilkes0-1
Savage	Trenton State	William Paterson
Seton Hall0-5	Tulane	Wilmington (DE)
Seton Hall-Paterson	UAlbany0-2	WPI
Shaw0-3	UConn-Stamford	Worcester State
Siena0-2	U-Maine-Fort Kent	Yale0-2
South Alabama0-0	UMass	Yeshiva
South Carolina State	UMass Lowell	York (PA)1-1
South Dakota1-3	UMBC	York (NY)
South Dakota State	United Wesleyan	
Southeastern3-0	Upsala	2014-15 opponents in bold
	*	2014-13 opponents in bold
Southampton7-1	USP6-6	
Southern Vermont	USMMA16-4	Princeton JV
St. Anselm	Utah Valley	Stevens Tech JV
St. Francis Brooklyn	Utica Tech	YMCA
•		
Saint Francis U (PA)	Vassar	(the three opponents listed above are non-varsity. The
St. John's (NY)0-3	Vermont0-4	NCAA recognizes only results against 4-year varsity
St. Joseph's (Brooklyn)	Villanova	programs)
St. Joseph's (LI)	Virginia	1 0 /
	Č	
St. Michael's (VT)1-0	Wagner10-5	Total Division I (2006-pres.)-75-165 (.313)
Saint Peter's	Washington	Total Division II (1997-2006)-118-133 (.470)
St. Rose	Washington (MD)	
Staten Island	Washington Square	Total Division III (1974-1997)-388-191 (.670)
		Total pre-NCAA-264-270 (.494)
Stevens Tech	Webber1-0	10tai pre-110111 204-270 (.474)
Stonehill1-0	Webb Naval	
Stony Brook	Wesley	
	West Chester	
SUNY Cobleskill 2-0		
SUNY Cobleskill		
SUNY Purchase	Western Connecticut4-6	
SUNY Purchase. 1-0 Tampa0-1	Western Maryland	I Opponents
SUNY Purchase. 1-0 Tampa 0-1 All-Time Reco	rds vs. Division	
SUNY Purchase. 1-0 Tampa	western Maryland	South Alabama0-0
SUNY Purchase. 1-0 Tampa 0-1 All - Time Recon American 0-2 Army 3-3	Western Maryland	South Alabama0-0 South Carolina State1-1
SUNY Purchase. 1-0 Tampa	western Maryland	South Alabama0-0
SUNY Purchase. 1-0 Tampa 0-1 All - Time Reconstance American 0-2 Army 3-3 Boston College 0-1	Western Maryland .1-0 r d s v s . Division La Salle .0-2 Lehigh .0-4 LIU Brooklyn .0-3	South Alabama0-0 South Carolina State1-1
SUNY Purchase. 1-0 Tampa .0-1 All - Time Reconstruction .0-2 American .0-2 Army .3-3 Boston College .0-1 Bryant .1-1	Western Maryland .1-0 rds vs. Division La Salle. .0-2 Lehigh .0-4 LIU Brooklyn .0-3 Longwood .4-7	South Alabama.0-0South Carolina State.1-1South Dakota.1-3South Dakota State.1-1
SUNY Purchase. 1-0 Tampa .0-1 All - Time Reconstruction Reconstruction American .0-2 Army .3-3 Boston College .0-1 Bryant .1-1 Butler .0-1	Western Maryland .1-0 rds vs. Division La Salle. .0-2 Lehigh .0-4 LIU Brooklyn .0-3 Longwood .4-7 Loyola (MD) .0-2	South Alabama .0-0 South Carolina State 1-1 South Dakota 1-3 South Dakota State 1-1 St. John's (NY) 0-3
SUNY Purchase. 1-0 Tampa .0-1 All - Time Reconstance American .0-2 Army .3-3 Boston College .0-1 Bryant .1-1 Butler .0-1 (Cal State) CSU Bakersfield .0-2	Western Maryland .1-0 rds vs. Division La Salle. .0-2 Lehigh .0-4 LIU Brooklyn .0-3 Longwood .4-7 Loyola (MD) .0-2 Maine .2-2	South Alabama .0-0 South Carolina State 1-1 South Dakota 1-3 South Dakota State 1-1 St. John's (NY) .0-3 St. Francis Brooklyn .0-4
SUNY Purchase. 1-0 Tampa .0-1 All - Time Reconstance American .0-2 Army .3-3 Boston College .0-1 Bryant .1-1 Butler .0-1 (Cal State) CSU Bakersfield .0-2 Chicago State .7-5	Western Maryland .1-0 rds vs. Division La Salle. .0-2 Lehigh .0-4 LIU Brooklyn .0-3 Longwood .4-7 Loyola (MD) .0-2 Maine. .2-2 Manhattan .1-5	South Alabama .0-0 South Carolina State 1-1 South Dakota 1-3 South Dakota State 1-1 St. John's (NY) .0-3 St. Francis Brooklyn .0-4 Stony Brook .0-4
SUNY Purchase. 1-0 Tampa .0-1 All - Time Reconstance American .0-2 Army .3-3 Boston College .0-1 Bryant .1-1 Butler .0-1 (Cal State) CSU Bakersfield .0-2	Western Maryland .1-0 rds vs. Division La Salle. .0-2 Lehigh .0-4 LIU Brooklyn .0-3 Longwood .4-7 Loyola (MD) .0-2 Maine .2-2	South Alabama .0-0 South Carolina State 1-1 South Dakota 1-3 South Dakota State 1-1 St. John's (NY) .0-3 St. Francis Brooklyn .0-4
SUNY Purchase. 1-0 Tampa .0-1 All - Time Reconstance Reconstance American .0-2 Army .3-3 Boston College .0-1 Bryant .1-1 Butler .0-1 (Cal State) CSU Bakersfield .0-2 Chicago State .7-5 Central Connecticut State .0-1	Western Maryland .1-0 rds vs. Division La Salle. .0-2 Lehigh .0-4 LIU Brooklyn .0-3 Longwood .4-7 Loyola (MD) .0-2 Maine. .2-2 Manhattan .1-5	South Alabama .0-0 South Carolina State 1-1 South Dakota 1-3 South Dakota State 1-1 St. John's (NY) .0-3 St. Francis Brooklyn .0-4 Stony Brook .0-4
SUNY Purchase. 1-0 Tampa .0-1 All - Time Reconstance Reconstance American .0-2 Army .3-3 Boston College .0-1 Bryant .1-1 Butler .0-1 (Cal State) CSU Bakersfield .0-2 Chicago State .7-5 Central Connecticut State .0-1 Central Florida (UCF) .0-2	Western Maryland .1-0 r d s v s . Division La Salle. .0-2 Lehigh .0-4 LIU Brooklyn .0-3 Longwood .4-7 Loyola (MD) .0-2 Maine. .2-2 Manhattan .1-5 Marquette .0-0 Maryland .0-1	South Alabama .0-0 South Carolina State 1-1 South Dakota 1-3 South Dakota State 1-1 St. John's (NY) .0-3 St. Francis Brooklyn .0-4 Stony Brook .0-4 Texas-Pan American .5-10 Tulane .0-1
SUNY Purchase. 1-0 Tampa .0-1 All - Time Reconstance .0-2 Army .3-3 Boston College .0-1 Bryant. .1-1 Butler .0-1 (Cal State) CSU Bakersfield .0-2 Chicago State .7-5 Central Connecticut State .0-1 Central Florida (UCF) .0-2 Colgate .1-1	Western Maryland .1-0 r d s v s . Division La Salle. .0-2 Lehigh .0-4 LIU Brooklyn .0-3 Longwood .4-7 Loyola (MD) .0-2 Maine. .2-2 Manhattan .1-5 Marquette .0-0 Maryland .0-1 Maryland Eastern Shore .1-2	South Alabama .0-0 South Carolina State 1-1 South Dakota 1-3 South Dakota State 1-1 St. John's (NY) .0-3 St. Francis Brooklyn .0-4 Stony Brook .0-4 Texas-Pan American .5-10 Tulane .0-1 UAlbany .0-2
SUNY Purchase. 1-0 Tampa .0-1 All - Time Reconstance Reconstance American .0-2 Army .3-3 Boston College .0-1 Bryant .1-1 Butler .0-1 (Cal State) CSU Bakersfield .0-2 Chicago State .7-5 Central Connecticut State .0-1 Central Florida (UCF) .0-2 Colgate .1-1 Columbia .0-3	Western Maryland .1-0 r d s v s . Division La Salle. .0-2 Lehigh .0-4 LIU Brooklyn .0-3 Longwood .4-7 Loyola (MD) .0-2 Maine. .2-2 Manhattan .1-5 Marquette .0-0 Maryland .0-1 Maryland Eastern Shore .1-2 Michigan .0-0	South Alabama .0-0 South Carolina State 1-1 South Dakota 1-3 South Dakota State 1-1 St. John's (NY) .0-3 St. Francis Brooklyn .0-4 Stony Brook .0-4 Texas-Pan American .5-10 Tulane .0-1 UAlbany .0-2 UMass .0-1
SUNY Purchase. 1-0 Tampa .0-1 All - Time Reconstance .0-2 Army .3-3 Boston College .0-1 Bryant. .1-1 Butler .0-1 (Cal State) CSU Bakersfield .0-2 Chicago State .7-5 Central Connecticut State .0-1 Central Florida (UCF) .0-2 Colgate .1-1	Western Maryland .1-0 r d s v s . Division La Salle. .0-2 Lehigh .0-4 LIU Brooklyn .0-3 Longwood .4-7 Loyola (MD) .0-2 Maine. .2-2 Manhattan .1-5 Marquette .0-0 Maryland .0-1 Maryland Eastern Shore .1-2	South Alabama .0-0 South Carolina State 1-1 South Dakota 1-3 South Dakota State 1-1 St. John's (NY) .0-3 St. Francis Brooklyn .0-4 Stony Brook .0-4 Texas-Pan American .5-10 Tulane .0-1 UAlbany .0-2
SUNY Purchase. 1-0 Tampa .0-1 All - Time Reconstance Reconstance American .0-2 Army .3-3 Boston College .0-1 Bryant .1-1 Butler .0-1 (Cal State) CSU Bakersfield .0-2 Chicago State .7-5 Central Connecticut State .0-1 Central Florida (UCF) .0-2 Colgate .1-1 Columbia .0-3	Western Maryland .1-0 r d s v s . Division La Salle. .0-2 Lehigh .0-4 LIU Brooklyn .0-3 Longwood .4-7 Loyola (MD) .0-2 Maine. .2-2 Manhattan .1-5 Marquette .0-0 Maryland .0-1 Maryland Eastern Shore .1-2 Michigan .0-0	South Alabama .0-0 South Carolina State 1-1 South Dakota 1-3 South Dakota State 1-1 St. John's (NY) .0-3 St. Francis Brooklyn .0-4 Stony Brook .0-4 Texas-Pan American .5-10 Tulane .0-1 UAlbany .0-2 UMass .0-1
SUNY Purchase. 1-0 Tampa .0-1 All - Time Reconstance Reconstance American .0-2 Army .3-3 Boston College .0-1 Bryant. .1-1 Butler .0-1 (Cal State) CSU Bakersfield .0-2 Chicago State .7-5 Central Connecticut State .0-1 Central Florida (UCF) .0-2 Colgate .1-1 Columbia .0-3 Cornell .0-2 Dartmouth .0-0	Western Maryland .1-0 rdsvs. Division La Salle. .0-2 Lehigh .0-4 LIU Brooklyn .0-3 Longwood .4-7 Loyola (MD) .0-2 Maine .2-2 Manhattan .1-5 Marquette .0-0 Maryland .0-1 Maryland Eastern Shore .1-2 Michigan .0-0 Monmouth .0-1 Navy .0-2	South Alabama .0-0 South Carolina State 1-1 South Dakota 1-3 South Dakota State 1-1 St. John's (NY) .0-3 St. Francis Brooklyn .0-4 Stony Brook .0-4 Texas-Pan American .5-10 Tulane .0-1 UAlbany .0-2 UMass .0-1 UMass Lowell .1-1 UMBC .0-0
SUNY Purchase. 1-0 Tampa .0-1 All - Time Reconstance Reconstance American .0-2 Army .3-3 Boston College .0-1 Bryant. .1-1 Butler .0-1 (Cal State) CSU Bakersfield .0-2 Chicago State .7-5 Central Connecticut State .0-1 Central Florida (UCF) .0-2 Colgate .1-1 Columbia .0-3 Cornell .0-2 Dartmouth .0-0 Delaware State .1-0	Western Maryland .1-0 r d s v s . Division La Salle. .0-2 Lehigh .0-4 LIU Brooklyn .0-3 Longwood .4-7 Loyola (MD) .0-2 Maine .2-2 Manhattan .1-5 Marquette .0-0 Maryland .0-1 Maryland Eastern Shore .1-2 Michigan .0-0 Monmouth .0-1 Navy .0-2 New Hampshire .2-0	South Alabama .0-0 South Carolina State 1-1 South Dakota 1-3 South Dakota State 1-1 St. John's (NY) .0-3 St. Francis Brooklyn .0-4 Stony Brook .0-4 Texas-Pan American .5-10 Tulane .0-1 UAlbany .0-2 UMass .0-1 UMass Lowell .1-1 UMBC .0-0 Utah Valley .4-11
SUNY Purchase. 1-0 Tampa .0-1 All - Time Reconstance .0-2 Army .3-3 Boston College .0-1 Bryant. .1-1 Butler .0-1 (Cal State) CSU Bakersfield .0-2 Chicago State .7-5 Central Connecticut State .0-1 Central Florida (UCF) .0-2 Colgate .1-1 Columbia .0-3 Cornell .0-2 Dartmouth .0-0 Delaware State .1-0 Duquesne .0-1	Western Maryland .1-0 r d s v s . Division La Salle. .0-2 Lehigh .0-4 LIU Brooklyn .0-3 Longwood .4-7 Loyola (MD) .0-2 Maine. .2-2 Manhattan .1-5 Marquette .0-0 Maryland .0-1 Maryland Eastern Shore .1-2 Michigan .0-0 Monmouth .0-1 Navy .0-2 New Hampshire .2-0 New Orleans .1-1	South Alabama .0-0 South Carolina State 1-1 South Dakota 1-3 South Dakota State 1-1 St. John's (NY) .0-3 St. Francis Brooklyn .0-4 Stony Brook .0-4 Texas-Pan American .5-10 Tulane .0-1 UAlbany .0-2 UMass .0-1 UMass Lowell .1-1 UMBC .0-0 Utah Valley .4-11 Vermont .0-4
SUNY Purchase. 1-0 Tampa .0-1 All - Time Reconstance Reconstance American .0-2 Army .3-3 Boston College .0-1 Bryant. .1-1 Butler .0-1 (Cal State) CSU Bakersfield .0-2 Chicago State .7-5 Central Connecticut State .0-1 Central Florida (UCF) .0-2 Colgate .1-1 Columbia .0-3 Cornell .0-2 Dartmouth .0-0 Delaware State .1-0 Duquesne .0-1 Fairleigh Dickinson .3-0	Western Maryland .1-0 r d s v s . Division La Salle. .0-2 Lehigh .0-4 LIU Brooklyn .0-3 Longwood .4-7 Loyola (MD) .0-2 Maine .2-2 Manhattan .1-5 Marquette .0-0 Maryland .0-1 Maryland Eastern Shore .1-2 Michigan .0-0 Monmouth .0-1 Navy .0-2 New Hampshire .2-0 New Orleans .1-1 North Carolina A&T .0-2	South Alabama .0-0 South Carolina State 1-1 South Dakota 1-3 South Dakota State 1-1 St. John's (NY) .0-3 St. Francis Brooklyn .0-4 Stony Brook .0-4 Texas-Pan American .5-10 Tulane .0-1 UAlbany .0-2 UMass .0-1 UMass Lowell .1-1 UMBC .0-0 Utah Valley .4-11 Vermont .0-4 Villanova .0-1
SUNY Purchase. 1-0 Tampa .0-1 All - Time Reconstance .0-2 Army .3-3 Boston College .0-1 Bryant. .1-1 Butler .0-1 (Cal State) CSU Bakersfield .0-2 Chicago State .7-5 Central Connecticut State .0-1 Central Florida (UCF) .0-2 Colgate .1-1 Columbia .0-3 Cornell .0-2 Dartmouth .0-0 Delaware State .1-0 Duquesne .0-1	Western Maryland .1-0 r d s v s . Division La Salle. .0-2 Lehigh .0-4 LIU Brooklyn .0-3 Longwood .4-7 Loyola (MD) .0-2 Maine. .2-2 Manhattan .1-5 Marquette .0-0 Maryland .0-1 Maryland Eastern Shore .1-2 Michigan .0-0 Monmouth .0-1 Navy .0-2 New Hampshire .2-0 New Orleans .1-1	South Alabama .0-0 South Carolina State 1-1 South Dakota 1-3 South Dakota State 1-1 St. John's (NY) .0-3 St. Francis Brooklyn .0-4 Stony Brook .0-4 Texas-Pan American .5-10 Tulane .0-1 UAlbany .0-2 UMass .0-1 UMass Lowell .1-1 UMBC .0-0 Utah Valley .4-11 Vermont .0-4
SUNY Purchase. 1-0 Tampa .0-1 All - Time Reconstance Reconstance American .0-2 Army .3-3 Boston College .0-1 Bryant. .1-1 Butler .0-1 (Cal State) CSU Bakersfield .0-2 Chicago State .7-5 Central Connecticut State .0-1 Central Florida (UCF) .0-2 Colgate .1-1 Columbia .0-3 Cornell .0-2 Dartmouth .0-0 Delaware State .1-0 Duquesne .0-1 Fairleigh Dickinson .3-0 Fordham .0-1	Western Maryland 1-0 r d s v s. Division La Salle. 0-2 Lehigh 0-4 LIU Brooklyn 0-3 Longwood 4-7 Loyola (MD) 0-2 Maine. 2-2 Manhattan 1-5 Marquette 0-0 Maryland 0-1 Maryland Eastern Shore 1-2 Michigan 0-0 Monmouth 0-1 Navy 0-2 New Hampshire 2-0 New Orleans 1-1 North Carolina A&T 0-2 North Carolina Central 0-2	South Alabama .0-0 South Carolina State 1-1 South Dakota 1-3 South Dakota State 1-1 St. John's (NY) .0-3 St. Francis Brooklyn .0-4 Stony Brook .0-4 Texas-Pan American .5-10 Tulane .0-1 UAlbany .0-2 UMass .0-1 UMBC .0-0 Utah Valley .4-11 Vermont .0-4 Villanova .0-1 Virginia .0-1
SUNY Purchase. 1-0 Tampa .0-1 All - Time Reconstance .0-2 Army .3-3 Boston College .0-1 Bryant. .1-1 Butler .0-1 (Cal State) CSU Bakersfield .0-2 Chicago State .7-5 Central Connecticut State .0-1 Central Florida (UCF) .0-2 Colgate .1-1 Columbia .0-3 Cornell .0-2 Dartmouth .0-0 Delaware State .1-0 Duquesne .0-1 Fairleigh Dickinson .3-0 Fordham .0-1 Georgetown .0-1	Western Maryland 1-0 r d s v s. Division La Salle. 0-2 Lehigh 0-4 LIU Brooklyn 0-3 Longwood 4-7 Loyola (MD) 0-2 Maine. 2-2 Manhattan 1-5 Marquette 0-0 Maryland 0-1 Maryland Eastern Shore. 1-2 Michigan 0-0 Monmouth. 0-1 Navy. 0-2 New Hampshire 2-0 New Orleans 1-1 North Carolina A&T. 0-2 North Carolina Central 0-2 North Dakota 5-3	South Alabama .0-0 South Carolina State 1-1 South Dakota 1-3 South Dakota State 1-1 St. John's (NY) .0-3 St. Francis Brooklyn .0-4 Stony Brook .0-4 Texas-Pan American .5-10 Tulane .0-1 UAlbany .0-2 UMass .0-1 UMBC .0-0 Utah Valley .4-11 Vermont .0-4 Villanova .0-1 Virginia .0-1 Wagner .2-1
SUNY Purchase. 1-0 Tampa 0-1 All - Time Reconstance Reconstance Army 3-3 Boston College 0-1 Bryant. 1-1 Butler 0-1 (Cal State) CSU Bakersfield 0-2 Chicago State 7-5 Central Connecticut State 0-1 Central Florida (UCF) 0-2 Colgate 1-1 Columbia 0-3 Cornell 0-2 Dartmouth 0-0 Delaware State 1-0 Duquesne 0-1 Fairleigh Dickinson 3-0 Fordham 0-1 Georgetown 0-0 Hampton 0-0	Western Maryland 1-0 r d s V s . Di V i s i o n La Salle. 0-2 Lehigh 0-4 LIU Brooklyn 0-3 Longwood 4-7 Loyola (MD) 0-2 Maine 2-2 Manhattan 1-5 Marquette 0-0 Maryland 0-1 Maryland Eastern Shore 1-2 Michigan 0-0 Monmouth 0-1 Navy 0-2 New Hampshire 2-0 New Orleans 1-1 North Carolina A&T 0-2 North Carolina Central 0-2 North Dakota 5-3 North Dakota State 0-1	South Alabama .0-0 South Carolina State 1-1 South Dakota 1-3 South Dakota State 1-1 St. John's (NY) .0-3 St. Francis Brooklyn .0-4 Stony Brook .0-4 Texas-Pan American .5-10 Tulane .0-1 UAlbany .0-2 UMass .0-1 UMBC .0-0 Utah Valley .4-11 Vermont .0-4 Villanova .0-1 Virginia .0-1 Wagner .2-1 Washington .0-1
SUNY Purchase. 1-0 Tampa 0-1 All - Time Reconstance Reconstance American 0-2 Army 3-3 Boston College 0-1 Bryant. 1-1 Butler 0-1 (Cal State) CSU Bakersfield 0-2 Chicago State 7-5 Central Connecticut State 0-1 Central Florida (UCF) 0-2 Colgate 1-1 Columbia 0-3 Cornell 0-2 Dartmouth 0-0 Delaware State 1-0 Duquesne 0-1 Fairleigh Dickinson 3-0 Fordham 0-1 Georgetown 0-1 Hampton 0-0 Hartford 0-1	Western Maryland 1-0 r ds Vs. Division La Salle. 0-2 Lehigh 0-4 LIU Brooklyn 0-3 Longwood 4-7 Loyola (MD) 0-2 Maine. 2-2 Manhattan 1-5 Marquette 0-0 Maryland 0-1 Maryland Eastern Shore 1-2 Michigan 0-0 Monmouth 0-1 Navy 0-2 New Hampshire 2-0 New Orleans 1-1 North Carolina A&T 0-2 North Carolina Central 0-2 North Dakota 5-3 North Dakota State 0-1 Penn 0-4	South Alabama .0-0 South Carolina State 1-1 South Dakota 1-3 South Dakota State 1-1 St. John's (NY) .0-3 St. Francis Brooklyn .0-4 Stony Brook .0-4 Texas-Pan American .5-10 Tulane .0-1 UAlbany .0-2 UMass .0-1 UMBC .0-0 Utah Valley .4-11 Vermont .0-4 Villanova .0-1 Virginia .0-1 Wagner .2-1
SUNY Purchase. 1-0 Tampa 0-1 All - Time Reconstance Reconstance Army 3-3 Boston College 0-1 Bryant. 1-1 Butler 0-1 (Cal State) CSU Bakersfield 0-2 Chicago State 7-5 Central Connecticut State 0-1 Central Florida (UCF) 0-2 Colgate 1-1 Columbia 0-3 Cornell 0-2 Dartmouth 0-0 Delaware State 1-0 Duquesne 0-1 Fairleigh Dickinson 3-0 Fordham 0-1 Georgetown 0-0 Hampton 0-0	Western Maryland 1-0 r d s V s D i v i s i o n La Salle 0-2 Lehigh 0-4 LIU Brooklyn 0-3 Longwood 4-7 Loyola (MD) 0-2 Maine 2-2 Manhattan 1-5 Marquette 0-0 Maryland 0-1 Maryland Eastern Shore 1-2 Michigan 0-0 Monmouth 0-1 Navy 0-2 New Hampshire 2-0 New Orleans 1-1 North Carolina A&T 0-2 North Carolina Central 0-2 North Dakota 5-3 North Dakota State 0-1 Penn 0-4 Penn State 0-1	South Alabama .0-0 South Carolina State 1-1 South Dakota 1-3 South Dakota State 1-1 St. John's (NY) .0-3 St. Francis Brooklyn .0-4 Stony Brook .0-4 Texas-Pan American .5-10 Tulane .0-1 UAlbany .0-2 UMass .0-1 UMBC .0-0 Utah Valley .4-11 Vermont .0-4 Villanova .0-1 Virginia .0-1 Wagner .2-1 Washington .0-1 Yale .0-2
SUNY Purchase. 1-0 Tampa 0-1 All - Time Reconstance Reconstance American 0-2 Army 3-3 Boston College 0-1 Bryant. 1-1 Butler 0-1 (Cal State) CSU Bakersfield 0-2 Chicago State 7-5 Central Connecticut State 0-1 Central Florida (UCF) 0-2 Colgate 1-1 Columbia 0-3 Cornell 0-2 Dartmouth 0-0 Delaware State 1-0 Duquesne 0-1 Fairleigh Dickinson 3-0 Fordham 0-1 Georgetown 0-1 Hampton 0-0 Hartford 0-1	Western Maryland 1-0 r ds Vs. Division La Salle. 0-2 Lehigh 0-4 LIU Brooklyn 0-3 Longwood 4-7 Loyola (MD) 0-2 Maine. 2-2 Manhattan 1-5 Marquette 0-0 Maryland 0-1 Maryland Eastern Shore 1-2 Michigan 0-0 Monmouth 0-1 Navy 0-2 New Hampshire 2-0 New Orleans 1-1 North Carolina A&T 0-2 North Carolina Central 0-2 North Dakota 5-3 North Dakota State 0-1 Penn 0-4	South Alabama .0-0 South Carolina State 1-1 South Dakota 1-3 South Dakota State 1-1 St. John's (NY) .0-3 St. Francis Brooklyn .0-4 Stony Brook .0-4 Texas-Pan American .5-10 Tulane .0-1 UAlbany .0-2 UMass .0-1 UMBC .0-0 Utah Valley .4-11 Vermont .0-4 Villanova .0-1 Virginia .0-1 Wagner .2-1 Washington .0-1
SUNY Purchase. 1-0 Tampa 0-1 All - Time Reconstance Reconstance Army 3-3 Boston College 0-1 Bryant. 1-1 Butler 0-1 (Cal State) CSU Bakersfield 0-2 Chicago State 7-5 Central Connecticut State 0-1 Central Florida (UCF) 0-2 Colgate 1-1 Columbia 0-3 Cornell 0-2 Dartmouth 0-0 Delaware State 1-0 Duquesne 0-1 Fordham 0-1 Georgetown 0-1 Hampton 0-0 Hartford 0-1 High Point 0-1 Hofstra 0-1	Western Maryland 1-0 r ds Vs. Division La Salle. 0-2 Lehigh 0-4 LIU Brooklyn 0-3 Longwood 4-7 Loyola (MD) 0-2 Maine 2-2 Manhattan 1-5 Marquette 0-0 Maryland 0-1 Maryland Eastern Shore 1-2 Michigan 0-0 Monmouth 0-1 Navy 0-2 New Hampshire 2-0 New Orleans 1-1 North Carolina A&T 0-2 North Carolina Central 0-2 North Dakota 5-3 North Dakota State 0-1 Penn 0-4 Penn State 0-1 Providence 0-1	South Alabama .0-0 South Carolina State 1-1 South Dakota 1-3 South Dakota State 1-1 St. John's (NY) .0-3 St. Francis Brooklyn .0-4 Stony Brook .0-4 Texas-Pan American .5-10 Tulane .0-1 UAlbany .0-2 UMass .0-1 UMBC .0-0 Utah Valley .4-11 Vermont .0-4 Villanova .0-1 Virginia .0-1 Wagner .2-1 Washington .0-1 Yale .0-2
SUNY Purchase. 1-0 Tampa 0-1 All - Time Reconstance 0-1 American 0-2 Army 3-3 Boston College 0-1 Bryant. 1-1 Butler 0-1 (Cal State) CSU Bakersfield 0-2 Chicago State 7-5 Central Connecticut State 0-1 Central Florida (UCF) 0-2 Colgate 1-1 Columbia 0-3 Cornell 0-2 Dartmouth 0-0 Delaware State 1-0 Duquesne 0-1 Fairleigh Dickinson 3-0 Fordham 0-1 Georgetown 0-1 Hampton 0-0 Hartford 0-1 High Point 0-1 Holy Cross 0-1	Western Maryland .1-0 r ds vs. Division La Salle. .0-2 Lehigh .0-4 LIU Brooklyn .0-3 Longwood .4-7 Loyola (MD) .0-2 Maine .2-2 Manhattan .1-5 Marquette .0-0 Maryland Eastern Shore .1-2 Michigan .0-0 Monmouth .0-1 Navy .0-2 New Hampshire .2-0 New Orleans .1-1 North Carolina A&T .0-2 North Dakota .5-3 North Dakota State .0-1 Penn .0-4 Penn State .0-1 Providence .0-1 Rider .1-2	South Alabama .0-0 South Carolina State 1-1 South Dakota 1-3 South Dakota State 1-1 St. John's (NY) .0-3 St. Francis Brooklyn .0-4 Stony Brook .0-4 Texas-Pan American .5-10 Tulane .0-1 UAlbany .0-2 UMass .0-1 UMBC .0-0 Utah Valley .4-11 Vermont .0-4 Villanova .0-1 Virginia .0-1 Wagner .2-1 Washington .0-1 Yale .0-2
SUNY Purchase. 1-0 Tampa 0-1 All - Time Reconstance Reconstance American 0-2 Army 3-3 Boston College 0-1 Bryant. 1-1 Butler 0-1 (Cal State) CSU Bakersfield 0-2 Chicago State 7-5 Central Connecticut State 0-1 Central Florida (UCF) 0-2 Colgate 1-1 Columbia 0-3 Cornell 0-2 Dartmouth 0-0 Delaware State 1-0 Duquesne 0-1 Fordham 0-1 Georgetown 0-1 Hampton 0-0 Hartford 0-1 High Point 0-1 Holy Cross 0-1 Houston Baptist 5-9	Western Maryland .1-0 r ds vs. Division La Salle. .0-2 Lehigh .0-4 LIU Brooklyn .0-3 Longwood .4-7 Loyola (MD) .0-2 Maine .2-2 Manhattan .1-5 Marquette .0-0 Maryland Eastern Shore .1-2 Michigan .0-0 Monmouth .0-1 Navy .0-2 New Hampshire .2-0 New Orleans .1-1 North Carolina A&T .0-2 North Dakota .5-3 North Dakota State .0-1 Penn .0-4 Penn State .0-1 Providence .0-1 Rider .1-2 Rutgers .0-5	South Alabama .0-0 South Carolina State 1-1 South Dakota 1-3 South Dakota State 1-1 St. John's (NY) .0-3 St. Francis Brooklyn .0-4 Stony Brook .0-4 Texas-Pan American .5-10 Tulane .0-1 UAlbany .0-2 UMass .0-1 UMBC .0-0 Utah Valley .4-11 Vermont .0-4 Villanova .0-1 Virginia .0-1 Wagner .2-1 Washington .0-1 Yale .0-2 2014-15 opponents in bold
SUNY Purchase. 1-0 Tampa 0-1 All - Time Reconstance 0-1 American 0-2 Army 3-3 Boston College 0-1 Bryant. 1-1 Butler 0-1 (Cal State) CSU Bakersfield 0-2 Chicago State 7-5 Central Connecticut State 0-1 Central Florida (UCF) 0-2 Colgate 1-1 Columbia 0-3 Cornell 0-2 Dartmouth 0-0 Delaware State 1-0 Duquesne 0-1 Fairleigh Dickinson 3-0 Fordham 0-1 Georgetown 0-1 Hampton 0-0 Hartford 0-1 High Point 0-1 Holy Cross 0-1 Houston Baptist 5-9 Howard 0-0	Western Maryland .1-0 r ds vs. Division La Salle. .0-2 Lehigh .0-4 LIU Brooklyn .0-3 Longwood .4-7 Loyola (MD) .0-2 Maine .2-2 Manhattan .1-5 Marquette .0-0 Maryland Eastern Shore .1-2 Michigan .0-0 Monmouth .0-1 Navy .0-2 New Hampshire .2-0 New Orleans .1-1 North Carolina A&T .0-2 North Dakota .5-3 North Dakota State .0-1 Penn .0-4 Penn State .0-1 Providence .0-1 Rider .1-2 Rutgers .0-5 Saint Francis U (PA) .1-0	South Alabama .0-0 South Carolina State 1-1 South Dakota 1-3 South Dakota State 1-1 St. John's (NY) .0-3 St. Francis Brooklyn .0-4 Stony Brook .0-4 Texas-Pan American .5-10 Tulane .0-1 UAlbany .0-2 UMass .0-1 UMBC .0-0 Utah Valley .4-11 Vermont .0-4 Villanova .0-1 Virginia .0-1 Wagner .2-1 Washington .0-1 Yale .0-2
SUNY Purchase. 1-0 Tampa 0-1 All - Time Reconstance Reconstance American 0-2 Army 3-3 Boston College 0-1 Bryant. 1-1 Butler 0-1 (Cal State) CSU Bakersfield 0-2 Chicago State 7-5 Central Connecticut State 0-1 Central Florida (UCF) 0-2 Colgate 1-1 Columbia 0-3 Cornell 0-2 Dartmouth 0-0 Delaware State 1-0 Duquesne 0-1 Fordham 0-1 Georgetown 0-1 Hampton 0-0 Hartford 0-1 High Point 0-1 Holy Cross 0-1 Houston Baptist 5-9	Western Maryland .1-0 r ds vs. Division La Salle. .0-2 Lehigh .0-4 LIU Brooklyn .0-3 Longwood .4-7 Loyola (MD) .0-2 Maine .2-2 Manhattan .1-5 Marquette .0-0 Maryland Eastern Shore .1-2 Michigan .0-0 Monmouth .0-1 Navy .0-2 New Hampshire .2-0 New Orleans .1-1 North Carolina A&T .0-2 North Dakota .5-3 North Dakota State .0-1 Penn .0-4 Penn State .0-1 Providence .0-1 Rider .1-2 Rutgers .0-5	South Alabama .0-0 South Carolina State 1-1 South Dakota 1-3 South Dakota State 1-1 St. John's (NY) .0-3 St. Francis Brooklyn .0-4 Stony Brook .0-4 Texas-Pan American .5-10 Tulane .0-1 UAlbany .0-2 UMass .0-1 UMBC .0-0 Utah Valley .4-11 Vermont .0-4 Villanova .0-1 Virginia .0-1 Wagner .2-1 Washington .0-1 Yale .0-2 2014-15 opponents in bold
SUNY Purchase. 1-0 Tampa 0-1 All - Time Reconstance 0-1 American 0-2 Army 3-3 Boston College 0-1 Bryant. 1-1 Butler 0-1 (Cal State) CSU Bakersfield 0-2 Chicago State 7-5 Central Connecticut State 0-1 Central Florida (UCF) 0-2 Colgate 1-1 Columbia 0-3 Cornell 0-2 Dartmouth 0-0 Delaware State 1-0 Duquesne 0-1 Fairleigh Dickinson 3-0 Fordham 0-1 Georgetown 0-1 Hampton 0-0 Hartford 0-1 High Point 0-1 Holy Cross 0-1 Houston Baptist 5-9 Howard 0-0	Western Maryland .1-0 r ds vs. Division La Salle. .0-2 Lehigh .0-4 LIU Brooklyn .0-3 Longwood .4-7 Loyola (MD) .0-2 Maine .2-2 Manhattan .1-5 Marquette .0-0 Maryland Eastern Shore .1-2 Michigan .0-0 Monmouth .0-1 Navy .0-2 New Hampshire .2-0 New Orleans .1-1 North Carolina A&T .0-2 North Dakota .5-3 North Dakota State .0-1 Penn .0-4 Penn State .0-1 Providence .0-1 Rider .1-2 Rutgers .0-5 Saint Francis U (PA) .1-0	South Alabama .0-0 South Carolina State 1-1 South Dakota 1-3 South Dakota State 1-1 St. John's (NY) .0-3 St. Francis Brooklyn .0-4 Stony Brook .0-4 Texas-Pan American .5-10 Tulane .0-1 UAlbany .0-2 UMass .0-1 UMBC .0-0 Utah Valley .4-11 Vermont .0-4 Villanova .0-1 Virginia .0-1 Wagner .2-1 Washington .0-1 Yale .0-2 2014-15 opponents in bold
SUNY Purchase. 1-0 Tampa 0-1 All - Time Reconstance 0-1 American 0-2 Army 3-3 Boston College 0-1 Bryant. 1-1 Butler 0-1 (Cal State) CSU Bakersfield 0-2 Chicago State 7-5 Central Connecticut State 0-1 Central Florida (UCF) 0-2 Colgate 1-1 Columbia 0-3 Cornell 0-2 Dartmouth 0-0 Delaware State 1-0 Duquesne 0-1 Fairleigh Dickinson 3-0 Fordham 0-1 Georgetown 0-1 Hampton 0-0 Hartford 0-1 Holy Cross 0-1 Houston Baptist 5-9 Howard 0-0 IPFW 0-2	Western Maryland .1-0 r ds vs. Division La Salle. .0-2 Lehigh .0-4 LIU Brooklyn .0-3 Longwood .4-7 Loyola (MD) .0-2 Maine .2-2 Manhattan .1-5 Marquette .0-0 Maryland .0-1 Maryland Eastern Shore .1-2 Michigan .0-0 Monmouth .0-1 Navy .0-2 New Hampshire .2-0 New Orleans .1-1 North Carolina A&T .0-2 North Dakota .5-3 North Dakota State .0-1 Penn .0-4 Penn State .0-1 Providence .0-1 Rider .1-2 Rutgers .0-5 Saint Francis U (PA) .1-0 Saint Peter's .0-3	South Alabama .0-0 South Carolina State 1-1 South Dakota 1-3 South Dakota State 1-1 St. John's (NY) .0-3 St. Francis Brooklyn .0-4 Stony Brook .0-4 Texas-Pan American .5-10 Tulane .0-1 UAlbany .0-2 UMass .0-1 UMass Lowell .1-1 UMBC .0-0 Utah Valley .4-11 Vermont .0-4 Villanova .0-1 Virginia .0-1 Wagner .2-1 Washington .0-1 Yale .0-2 2014-15 opponents in bold (Note: records listed are for games when both teams were competing at the Division I level)

Saint Thomas. 1-0 Salem State. 0-2

NOTE: the NCAA recognizes only games against varsity teams from 4-year degree granting institutions as official contests; games against JV teams, club teams and others are listed for the historical record, but are not included in official won-lost records.

1922-23

Coach: Frank Entwisle

	1923-24 (2-0)		
	YMCA	W	36-32
	Stevens Tech JV	L	28-33
	YMCA	W	58-15
	1924-25 (2-2)		
	Upsala	W	36-31
	Stevens Tech JV	L	21-24
	Bloomfield Seminary	L	30-32
	Webb Naval	W	34-26
	Upsala	L	20-26
	1925-26 (2-4)		
	Upsala	L	
	Stevens Tech	L	
	Wagner	L	
	Webb Naval	L	
	Webb Naval	W	
	Wagner	W	
	1926-27 (6-5)		
11/22	St. Francis	W	24-14
12/3	Webb Naval	W	28-24
12/10	Pratt	L	23-29
12/18	Columbia Pharmacy	W	29-28
12/29	Washington Square	L	14-21
1/8	Upsala	L	29-31
1/14	Wagner	W	27-21
1/21	Cooper Union	W	23-20
1/29	Stevens Tech JV	W	25-21
2/18	Wagner	W	36-27
2/26	Webb Naval	L	18-32
3/4	St. Francis	L	23-27
	1927-28 (4-7)		
	St. Francis	L	13-43
	Columbia Pharmacy	W	51-35
	Princeton JV	L	19-32
	Newark Arts & Sciences	W	71-16
	Stevens Tech	L	26-42
	Washington Square	L	28-43
	Newark Normal	L	19-29
	Webb Naval	W	20-19
	Savage	L	27-48
	Upsala	L	33-29
	Newark Technical School	W	33-23
	D: 1		20.40

1928-29	(1 7)
1920-29	(1-/)

12/9	Long Island
12/14	Columbia Pharmacy
1/5	Stevens Tech
1/12	Brooklyn Polytechnic
1/19	Rider
1/26	Mercer Beasley
2/9	Newark Technical School
2/16	Long Island
3/2	Upsala

1929-30 (4-5)

Webb Naval	W	27-21
Drew	W	20-16
Cooper Union	L	12-28
John Marshall	L	21-55
Brooklyn Polytechnic	W	43-17
Webb Naval	L	12-13
Stevens Tech	L	21-43
Drew	W	24-18
Upsala	L	23-39
Princeton JV	L	3-19

1930-31 (8-1)

Newark Normal	W	47-18
Stevens Tech	L	25-47
Drew	W	33-18
Webb Naval	W	49-26
Brooklyn Polytechnic	W (3ot	39-37
NYU	W	39-22
Webb Naval	W	38-17
Drew	W	38-33
Upsala	W	32-31

1931-32 (4-6)

Coach: Otto Falb

Brooklyn Polytechnic	L	15-31
Webb Naval	W	26-19
Drew	W	41-30
LIU	L	27-43
Dana	L	20-31
Upsala	L	28-40
Cooper Union	L	36-50
Drew	W	36-30
Brooklyn	L	14-48
NTSF	W	45-31

1932-33 (5-4)

1932-33 (3-4)		
at Newark Normal	L	32-36
at Bloomfield Seminary	L	30-35
at Drew	W	43-25
at Brooklyn Polytechnic	W	41-29
JERSEY CITY STATE	W	30-25
DREW	W	44-29
WEBB NAVAL	W	41-26
UPSALA	L	
DANA	L	

Coach: Fred Bauder

L 28-40



Terrence Smith

1933-34 (3-6)

Newark Teachers	W	29-26
Newark Teachers	L	17-25
Drew	W	41-25
Drew	W	32-28
Upsala	L	28-72
Rutgers Pharmacy	L	24-38
Brooklyn Polytechnic	L	25-35
Webb Naval	L	22-25
Wagner	L	22-32
Coach: Fred Bauder		

1934-35 (5-3)		
at Princeton JV	L	24-63
at Drew	W	29-27
DREW	W	28-18
NEWARK NORMAL	W	31-29
at Rutgers Pharmacy	L	26-42
WEBB NAVAL	W	27-21
at Newark Normal	W	27-19
at Wagner	L	22-32
COOPER UNION	L	15-32

Coach: Fred Bauder

Rider

	In 1919, Newark Technical School	1			1938-39 (6-5)			Panzer		
	iculum to engineering as Newark C	_		12/3	CATHEDRAL	W	55-24	Upsala		
_	ering. It appears that in some years			12/10	at Brooklyn Polytechnic	L	33-38	John Marshall		
	tween World Wars, there were separ	rate i	basketball	12/17	MONTCLAIR TEACHERS	L	35-46	Newark		
teams f	or NTS and NCE			1/17	at Rutgers Pharmacy	W	61-28	Panzer		
				1/14	NEWARK TEACHERS	W	56-22	Upsala		
	Following are scores from N	ITS	for		BLOOMFIELD	W	36-29	John Marshall		
	1934-35				WAGNER	W	50-28	Montclair		
12/8	at Stevens Tech JV	L	16-30		at Drew	W	47-34	St. Francis		
12/14	Hudson	W	27-19		at Newark	L	33-38	Rutgers Pharmacy		
12/21	at Bloomfield C&S	L	27-32		DREW	L	24-36	Coach: Fred Bauder		
1/23	at Newark Normal	L	23-45		MANHATTAN, SI	L	39-41			
2/2	JJ Plunket Association (club)	W	26-25	Coach:	Fred Bauder			1943-44 (3-5)		
2/5	Newark Normal	L	31-46					at Rutgers Pharmacy	W	52-34
2/12	Essex County Jr College	L	17-41		1939-40 (10-4)			at St. Francis	L	
2/16	Newark College of Engineering	L	25-46	12/2	at Panzer	L	27-34	PANZER	L	43-44
2/19	at Essex County Jr College	L	29-30	12/9	RUTGERS PHARMACY	W	49-30	Upsala	L	43-44
2/20	Bloomfield C&S	L	22-38	12/16	at Newark Teachers	W	50-19	Newark	L	51-63
				12/22	BROOKLYN POLYTECHNI	IC W	47-34	Newark State Teachers	W	52-31
	1935-36 (8-3)			1/6	JOHN MARSHALL	L	28-32	Panzer	L	30-46
	at Drew	W	30-29	1/13	DREW	W	38-27	Upsala	W	77-46
	BLOOMFIELD SEMINARY	L	34-36	1/20	at Upsala	W	55-51	Coach: Fred Bauder		
	BROOKLYN POLYTECHNIC	L	25-28	2/10	NEWARK TECHNICAL	W	35-24			
	at Pratt	L	20-43	2/17	at Drew	W	51-38	1944-45 ()		
	DREW	W	31-28	2/21	at Montclair Teachers	L	28-37	Coach: Fred Bauder		
	NEWARK NORMAL	W	33-24	2/24	PRATT	W	57-45			
	RUTGERS PHARMACY	W	42-34	3/2	at Wagner	W	36-30	1945-46 ()		
	COOPER UNION	W	27-25	3/9	NEWARK	L	42-43	Coach: Fred Bauder		
	WAGNER	W	36-34	3/15	UPSALA	W	49-33			
	at Upsala	W	34-25	Coach:	Fred Bauder			1946-47 ()		
	at Newark Normal	W	41-39					Coach: Fred Bauder		
Coach:	at Newark Normal Fred Bauder	W	41-39		1940-41 (2-8)			Coach: Fred Bauder		
Coach:		W	41-39		1940-41 (2-8) Drew	L	29-45	1947-48 (5-4)		
Coach:		W	41-39		• • • • • • • • • • • • • • • • • • • •	L L	29-45 29-53		L	34-60
Coach:	Fred Bauder	W	41-39 34-27		Drew			1947-48 (5-4)	L L	34-60 33-59
Coach:	Fred Bauder 1936-37 (6-4)				Drew Panzer	L	29-53	1947-48 (5-4) Paterson State Teachers		
Coach:	1936-37 (6-4) at Wagner	W	34-27		Drew Panzer Brooklyn Polytechnic	L L	29-53 38-46	1947-48 (5-4) Paterson State Teachers Rutgers Pharmacy	L	33-59
Coach:	Fred Bauder 1936-37 (6-4) at Wagner at Rutgers Pharmacy	W L	34-27 26-28	1/18	Drew Panzer Brooklyn Polytechnic Rutgers Pharmacy	L L L	29-53 38-46 40-44	1947-48 (5-4) Paterson State Teachers Rutgers Pharmacy Stevens	L L	33-59 31-47
Coach:	Fred Bauder 1936-37 (6-4) at Wagner at Rutgers Pharmacy DREW	W L L	34-27 26-28 21-25	1/18	Drew Panzer Brooklyn Polytechnic Rutgers Pharmacy Pratt	L L L	29-53 38-46 40-44 37-55	1947-48 (5-4) Paterson State Teachers Rutgers Pharmacy Stevens Newark	L L L	33-59 31-47 43-68
Coach:	1936-37 (6-4) at Wagner at Rutgers Pharmacy DREW at Newark Normal	W L L	34-27 26-28 21-25 34-17	1/18	Drew Panzer Brooklyn Polytechnic Rutgers Pharmacy Pratt Newark	L L L L	29-53 38-46 40-44 37-55 35-39	1947-48 (5-4) Paterson State Teachers Rutgers Pharmacy Stevens Newark Drew	L L L W	33-59 31-47 43-68 49-42
Coach:	Fred Bauder 1936-37 (6-4) at Wagner at Rutgers Pharmacy DREW at Newark Normal at Brooklyn Polytechnic	W L L W L	34-27 26-28 21-25 34-17 34-40	1/18	Drew Panzer Brooklyn Polytechnic Rutgers Pharmacy Pratt Newark Newark Teachers	L L L L W	29-53 38-46 40-44 37-55 35-39 36-25	1947-48 (5-4) Paterson State Teachers Rutgers Pharmacy Stevens Newark Drew Jersey City State Teachers	L L W W W	33-59 31-47 43-68 49-42 51-48 49-34 46-43
Coach:	at Wagner at Rutgers Pharmacy DREW at Newark Normal at Brooklyn Polytechnic at Newark	W L L W L	34-27 26-28 21-25 34-17 34-40 22-47 36-31		Drew Panzer Brooklyn Polytechnic Rutgers Pharmacy Pratt Newark Newark Teachers Drew	L L L W L	29-53 38-46 40-44 37-55 35-39 36-25 35-46	1947-48 (5-4) Paterson State Teachers Rutgers Pharmacy Stevens Newark Drew Jersey City State Teachers Newark State Teachers	L L W W W	33-59 31-47 43-68 49-42 51-48 49-34
Coach:	at Wagner at Rutgers Pharmacy DREW at Newark Normal at Brooklyn Polytechnic at Newark NEWARK NORMAL	W L L W L L	34-27 26-28 21-25 34-17 34-40 22-47 36-31	3/8	Drew Panzer Brooklyn Polytechnic Rutgers Pharmacy Pratt Newark Newark Teachers Drew Montclair Teachers	L L L W L	29-53 38-46 40-44 37-55 35-39 36-25 35-46 47-74	1947-48 (5-4) Paterson State Teachers Rutgers Pharmacy Stevens Newark Drew Jersey City State Teachers Newark State Teachers Drew	L L W W W	33-59 31-47 43-68 49-42 51-48 49-34 46-43
Coach:	at Wagner at Rutgers Pharmacy DREW at Newark Normal at Brooklyn Polytechnic at Newark NEWARK NORMAL UPSALA	W L L W L L W	34-27 26-28 21-25 34-17 34-40 22-47 36-31 37-22	3/8	Drew Panzer Brooklyn Polytechnic Rutgers Pharmacy Pratt Newark Newark Teachers Drew Montclair Teachers Upsala	L L L W L	29-53 38-46 40-44 37-55 35-39 36-25 35-46 47-74	1947-48 (5-4) Paterson State Teachers Rutgers Pharmacy Stevens Newark Drew Jersey City State Teachers Newark State Teachers Drew Newark	L L W W W	33-59 31-47 43-68 49-42 51-48 49-34 46-43
	Tred Bauder 1936-37 (6-4) at Wagner at Rutgers Pharmacy DREW at Newark Normal at Brooklyn Polytechnic at Newark NEWARK NORMAL UPSALA DREW	W L L W L W W	34-27 26-28 21-25 34-17 34-40 22-47 36-31 37-22 31-18	3/8	Drew Panzer Brooklyn Polytechnic Rutgers Pharmacy Pratt Newark Newark Teachers Drew Montclair Teachers Upsala	L L L W L	29-53 38-46 40-44 37-55 35-39 36-25 35-46 47-74	1947-48 (5-4) Paterson State Teachers Rutgers Pharmacy Stevens Newark Drew Jersey City State Teachers Newark State Teachers Drew Newark Coach: Fred Bauder	L L W W W W	33-59 31-47 43-68 49-42 51-48 49-34 46-43 41-40
	at Wagner at Rutgers Pharmacy DREW at Newark Normal at Brooklyn Polytechnic at Newark NEWARK NORMAL UPSALA DREW at Newark Tech Fred Bauder	W L L W L W W	34-27 26-28 21-25 34-17 34-40 22-47 36-31 37-22 31-18	3/8	Drew Panzer Brooklyn Polytechnic Rutgers Pharmacy Pratt Newark Newark Teachers Drew Montclair Teachers Upsala Fred Bauder	L L L W L	29-53 38-46 40-44 37-55 35-39 36-25 35-46 47-74	1947-48 (5-4) Paterson State Teachers Rutgers Pharmacy Stevens Newark Drew Jersey City State Teachers Newark State Teachers Drew Newark Coach: Fred Bauder	L L W W W W	33-59 31-47 43-68 49-42 51-48 49-34 46-43
Coach:	at Wagner at Rutgers Pharmacy DREW at Newark Normal at Brooklyn Polytechnic at Newark NEWARK NORMAL UPSALA DREW at Newark Tech Fred Bauder	W L L W W W W	34-27 26-28 21-25 34-17 34-40 22-47 36-31 37-22 31-18 40-26	3/8 Coach: 12/6	Drew Panzer Brooklyn Polytechnic Rutgers Pharmacy Pratt Newark Newark Newark Teachers Drew Montclair Teachers Upsala Fred Bauder	L L L W L L W	29-53 38-46 40-44 37-55 35-39 36-25 35-46 47-74 72-53	1947-48 (5-4) Paterson State Teachers Rutgers Pharmacy Stevens Newark Drew Jersey City State Teachers Newark State Teachers Drew Newark Coach: Fred Bauder	L L W W W W	33-59 31-47 43-68 49-42 51-48 49-34 46-43 41-40
Coach:	at Wagner at Rutgers Pharmacy DREW at Newark Normal at Brooklyn Polytechnic at Newark NEWARK NORMAL UPSALA DREW at Newark Tech Fred Bauder	W L L W W W W	34-27 26-28 21-25 34-17 34-40 22-47 36-31 37-22 31-18 40-26	3/8 Coach: 12/6	Drew Panzer Brooklyn Polytechnic Rutgers Pharmacy Pratt Newark Newark Newark Teachers Drew Montclair Teachers Upsala Fred Bauder 1941-42 (7-3) RUTGERS PHARMACY	L L L W L L W	29-53 38-46 40-44 37-55 35-39 36-25 35-46 47-74 72-53	1947-48 (5-4) Paterson State Teachers Rutgers Pharmacy Stevens Newark Drew Jersey City State Teachers Newark State Teachers Drew Newark Coach: Fred Bauder	L L W W W W	33-59 31-47 43-68 49-42 51-48 49-34 46-43 41-40
Coach:	at Wagner at Rutgers Pharmacy DREW at Newark Normal at Brooklyn Polytechnic at Newark NEWARK NORMAL UPSALA DREW at Newark Tech Fred Bauder	W L L W L L W W	34-27 26-28 21-25 34-17 34-40 22-47 36-31 37-22 31-18 40-26	3/8 Coach: 12/6 12/13	Drew Panzer Brooklyn Polytechnic Rutgers Pharmacy Pratt Newark Newark Newark Teachers Drew Montclair Teachers Upsala Fred Bauder 1941-42 (7-3) RUTGERS PHARMACY at Panzer	L L L W L W W	29-53 38-46 40-44 37-55 35-39 36-25 35-46 47-74 72-53	1947-48 (5-4) Paterson State Teachers Rutgers Pharmacy Stevens Newark Drew Jersey City State Teachers Newark State Teachers Drew Newark Coach: Fred Bauder	L L W W W W	33-59 31-47 43-68 49-42 51-48 49-34 46-43 41-40
Coach: 12/11	Ted Bauder 1936-37 (6-4) at Wagner at Rutgers Pharmacy DREW at Newark Normal at Brooklyn Polytechnic at Newark NEWARK NORMAL UPSALA DREW at Newark Tech Fred Bauder 1937-38 (9-2) BROOKLYN POLYTECHNIC RUTGERS PHARMACY	W L L W L L W W W W W	34-27 26-28 21-25 34-17 34-40 22-47 36-31 37-22 31-18 40-26	3/8 Coach: 12/6 12/13 12/20	Drew Panzer Brooklyn Polytechnic Rutgers Pharmacy Pratt Newark Newark Teachers Drew Montclair Teachers Upsala Fred Bauder 1941-42 (7-3) RUTGERS PHARMACY at Panzer at Brooklyn Poly	L L L W L W W	29-53 38-46 40-44 37-55 35-39 36-25 35-46 47-74 72-53 29-37 26-46 35-41	1947-48 (5-4) Paterson State Teachers Rutgers Pharmacy Stevens Newark Drew Jersey City State Teachers Newark State Teachers Drew Newark Coach: Fred Bauder 1948-49 () Saint Peter's Coach: Fred Bauder	L L W W W W	33-59 31-47 43-68 49-42 51-48 49-34 46-43 41-40
Coach: 12/11 12/18	Ted Bauder 1936-37 (6-4) at Wagner at Rutgers Pharmacy DREW at Newark Normal at Brooklyn Polytechnic at Newark NEWARK NORMAL UPSALA DREW at Newark Tech Fred Bauder 1937-38 (9-2) BROOKLYN POLYTECHNIC RUTGERS PHARMACY	W L L W L L W W W W W	34-27 26-28 21-25 34-17 34-40 22-47 36-31 37-22 31-18 40-26	3/8 Coach: 12/6 12/13 12/20 1/10	Drew Panzer Brooklyn Polytechnic Rutgers Pharmacy Pratt Newark Newark Teachers Drew Montclair Teachers Upsala Fred Bauder 1941-42 (7-3) RUTGERS PHARMACY at Panzer at Brooklyn Poly at Newark Teachers	L L L W L W W	29-53 38-46 40-44 37-55 35-39 36-25 35-46 47-74 72-53 29-37 26-46 35-41 44-31	1947-48 (5-4) Paterson State Teachers Rutgers Pharmacy Stevens Newark Drew Jersey City State Teachers Newark State Teachers Drew Newark Coach: Fred Bauder 1948-49 () Saint Peter's Coach: Fred Bauder	L L W W W W	33-59 31-47 43-68 49-42 51-48 49-34 46-43 41-40
Coach: 12/11 12/18 1/8	Ted Bauder 1936-37 (6-4) at Wagner at Rutgers Pharmacy DREW at Newark Normal at Brooklyn Polytechnic at Newark NEWARK NORMAL UPSALA DREW at Newark Tech Fred Bauder 1937-38 (9-2) BROOKLYN POLYTECHNIC RUTGERS PHARMACY DREW	W L L W W W W W	34-27 26-28 21-25 34-17 34-40 22-47 36-31 37-22 31-18 40-26 42-24 43-33 c) 40-36	3/8 Coach: 12/6 12/13 12/20 1/10 1/17	Drew Panzer Brooklyn Polytechnic Rutgers Pharmacy Pratt Newark Newark Teachers Drew Montclair Teachers Upsala Fred Bauder 1941-42 (7-3) RUTGERS PHARMACY at Panzer at Brooklyn Poly at Newark Teachers NEWARK	L L L W L L W	29-53 38-46 40-44 37-55 35-39 36-25 35-46 47-74 72-53 29-37 26-46 35-41 44-31 53-52	1947-48 (5-4) Paterson State Teachers Rutgers Pharmacy Stevens Newark Drew Jersey City State Teachers Newark State Teachers Drew Newark Coach: Fred Bauder 1948-49 () Saint Peter's Coach: Fred Bauder	L L W W W W	33-59 31-47 43-68 49-42 51-48 49-34 46-43 41-40 54-69
12/11 12/18 1/8 1/15	Ted Bauder 1936-37 (6-4) at Wagner at Rutgers Pharmacy DREW at Newark Normal at Brooklyn Polytechnic at Newark NEWARK NORMAL UPSALA DREW at Newark Tech Fred Bauder 1937-38 (9-2) BROOKLYN POLYTECHNIC RUTGERS PHARMACY DREW NEWARK TEACHERS	W L L W W W W W W W W W W W W W W W W W	34-27 26-28 21-25 34-17 34-40 22-47 36-31 37-22 31-18 40-26 42-24 43-33 c) 40-36 70-28	3/8 Coach: 12/6 12/13 12/20 1/10 1/17 1/31	Drew Panzer Brooklyn Polytechnic Rutgers Pharmacy Pratt Newark Newark Teachers Drew Montclair Teachers Upsala Fred Bauder 1941-42 (7-3) RUTGERS PHARMACY at Panzer at Brooklyn Poly at Newark Teachers NEWARK at Drew	L L L W L L W W L L W W	29-53 38-46 40-44 37-55 35-39 36-25 35-46 47-74 72-53 29-37 26-46 35-41 44-31 53-52 35-40	1947-48 (5-4) Paterson State Teachers Rutgers Pharmacy Stevens Newark Drew Jersey City State Teachers Newark State Teachers Drew Newark Coach: Fred Bauder 1948-49 () Saint Peter's Coach: Fred Bauder	L L W W W W L	33-59 31-47 43-68 49-42 51-48 49-34 46-43 41-40 54-69
12/11 12/18 1/8 1/15 1/22	T1936-37 (6-4) at Wagner at Rutgers Pharmacy DREW at Newark Normal at Brooklyn Polytechnic at Newark NEWARK NORMAL UPSALA DREW at Newark Tech Fred Bauder 1937-38 (9-2) BROOKLYN POLYTECHNIC RUTGERS PHARMACY DREW NEWARK TEACHERS at Pratt	W L L W W W W W W L C W W L L W W L L W W W L L W W W L L W W L L W W L L W W L L W W W L L W W W L W W W L W W W L W	34-27 26-28 21-25 34-17 34-40 22-47 36-31 37-22 31-18 40-26 42-24 43-33 \$\text{2}\$\text{40-36}\$ 70-28 40-45	3/8 Coach: 12/6 12/13 12/20 1/10 1/17 1/31 2/7	Drew Panzer Brooklyn Polytechnic Rutgers Pharmacy Pratt Newark Newark Newark Teachers Drew Montclair Teachers Upsala Fred Bauder 1941-42 (7-3) RUTGERS PHARMACY at Panzer at Brooklyn Poly at Newark Teachers NEWARK at Drew COOPER UNION	L L L W L L W W L L W W	29-53 38-46 40-44 37-55 35-39 36-25 35-46 47-74 72-53 29-37 26-46 35-41 44-31 53-52 35-40 64-55	1947-48 (5-4) Paterson State Teachers Rutgers Pharmacy Stevens Newark Drew Jersey City State Teachers Newark State Teachers Drew Newark Coach: Fred Bauder 1948-49 () Saint Peter's Coach: Fred Bauder	L L W W W W L	33-59 31-47 43-68 49-42 51-48 49-34 46-43 41-40 54-69 57-55 44-66 76-62
12/11 12/18 1/8 1/15 1/22 2/9	at Wagner at Rutgers Pharmacy DREW at Newark Normal at Brooklyn Polytechnic at Newark NEWARK NORMAL UPSALA DREW at Newark Tech Fred Bauder 1937-38 (9-2) BROOKLYN POLYTECHNIC RUTGERS PHARMACY DREW NEWARK TEACHERS at Pratt at Newark Teachers	W L L W W W W W L W L W	34-27 26-28 21-25 34-17 34-40 22-47 36-31 37-22 31-18 40-26 42-24 43-33 £) 40-36 70-28 40-45 48-17	3/8 Coach: 12/6 12/13 12/20 1/10 1/17 1/31 2/7 2/14	Drew Panzer Brooklyn Polytechnic Rutgers Pharmacy Pratt Newark Newark Newark Teachers Drew Montclair Teachers Upsala Fred Bauder 1941-42 (7-3) RUTGERS PHARMACY at Panzer at Brooklyn Poly at Newark Teachers NEWARK at Drew COOPER UNION at Upsala	L L L W L L W W L L W W W U U W W W W W	29-53 38-46 40-44 37-55 35-39 36-25 35-46 47-74 72-53 29-37 26-46 35-41 44-31 53-52 35-40 64-55 62-27	1947-48 (5-4) Paterson State Teachers Rutgers Pharmacy Stevens Newark Drew Jersey City State Teachers Newark State Teachers Drew Newark Coach: Fred Bauder 1948-49 () Saint Peter's Coach: Fred Bauder 1949-50 (5-5) Drew Rutgers-Newark Jersey City Teachers Stevens Tech	L L W W W W L	33-59 31-47 43-68 49-42 51-48 49-34 46-43 41-40 54-69 57-55 44-66 76-62 50-48
12/11 12/18 1/8 1/15 1/22 2/9 2/12	Ted Bauder 1936-37 (6-4) at Wagner at Rutgers Pharmacy DREW at Newark Normal at Brooklyn Polytechnic at Newark NEWARK NORMAL UPSALA DREW at Newark Tech Fred Bauder 1937-38 (9-2) BROOKLYN POLYTECHNIC RUTGERS PHARMACY DREW NEWARK TEACHERS at Pratt at Newark Teachers at Wagner	W L L W W W W W L W W W W	34-27 26-28 21-25 34-17 34-40 22-47 36-31 37-22 31-18 40-26 42-24 43-33 \$\text{2}\$\text{40-36}\$ 70-28 40-45 48-17 34-33	3/8 Coach: 12/6 12/13 12/20 1/10 1/17 1/31 2/7 2/14 2/21	Drew Panzer Brooklyn Polytechnic Rutgers Pharmacy Pratt Newark Newark Newark Teachers Drew Montclair Teachers Upsala Fred Bauder 1941-42 (7-3) RUTGERS PHARMACY at Panzer at Brooklyn Poly at Newark Teachers NEWARK at Drew COOPER UNION at Upsala DREW	L L L W L L W W L L W W W U U W W W W W	29-53 38-46 40-44 37-55 35-39 36-25 35-46 47-74 72-53 29-37 26-46 35-41 44-31 53-52 35-40 64-55 62-27	1947-48 (5-4) Paterson State Teachers Rutgers Pharmacy Stevens Newark Drew Jersey City State Teachers Newark State Teachers Drew Newark Coach: Fred Bauder 1948-49 () Saint Peter's Coach: Fred Bauder 1949-50 (5-5) Drew Rutgers-Newark Jersey City Teachers Stevens Tech Newark Teachers	L L W W W W L	33-59 31-47 43-68 49-42 51-48 49-34 46-43 41-40 54-69 57-55 44-66 76-62 50-48 69-52
12/11 12/18 1/8 1/15 1/22 2/9 2/12 2/19	T1936-37 (6-4) at Wagner at Rutgers Pharmacy DREW at Newark Normal at Brooklyn Polytechnic at Newark NEWARK NORMAL UPSALA DREW at Newark Tech Fred Bauder 1937-38 (9-2) BROOKLYN POLYTECHNIC RUTGERS PHARMACY DREW NEWARK TEACHERS at Pratt at Newark Teachers at Wagner at Drew	W L L W W W W L W W W W	34-27 26-28 21-25 34-17 34-40 22-47 36-31 37-22 31-18 40-26 42-24 43-33 \$\delta\) 40-36 70-28 40-45 48-17 34-33 30-28	3/8 Coach: 12/6 12/13 12/20 1/10 1/17 1/31 2/7 2/14 2/21 2/28 3/7	Drew Panzer Brooklyn Polytechnic Rutgers Pharmacy Pratt Newark Newark Newark Teachers Drew Montclair Teachers Upsala Fred Bauder 1941-42 (7-3) RUTGERS PHARMACY at Panzer at Brooklyn Poly at Newark Teachers NEWARK at Drew COOPER UNION at Upsala DREW at Montclair State Teachers	L L L W L L W W L L W W W W W W	29-53 38-46 40-44 37-55 35-39 36-25 35-46 47-74 72-53 29-37 26-46 35-41 44-31 53-52 35-40 64-55 62-27 49-29	1947-48 (5-4) Paterson State Teachers Rutgers Pharmacy Stevens Newark Drew Jersey City State Teachers Newark State Teachers Drew Newark Coach: Fred Bauder 1948-49 () Saint Peter's Coach: Fred Bauder 1949-50 (5-5) Drew Rutgers-Newark Jersey City Teachers Stevens Tech Newark Teachers Saint Peter's	L L W W W W L	33-59 31-47 43-68 49-42 51-48 49-34 46-43 41-40 54-69 57-55 44-66 76-62 50-48 69-52 60-65
12/11 12/18 1/8 1/15 1/22 2/9 2/12 2/19 2/26	at Wagner at Rutgers Pharmacy DREW at Newark Normal at Brooklyn Polytechnic at Newark NEWARK NORMAL UPSALA DREW at Newark Tech Fred Bauder 1937-38 (9-2) BROOKLYN POLYTECHNIC RUTGERS PHARMACY DREW X NEWARK TEACHERS at Pratt at Newark Teachers at Wagner at Drew at Newark	W L L W W W W L W W L L W W L L W W W L L W W W L L W W W L L W W W L L W W W L L W W W L L W W W L L W W W L L W W W L L W W W L L W W W L L W W W W L L W W W W L L W W W W L L W W W W L L W W W W L W W W L W W W L W W W W L W W W W L W W W W L W	34-27 26-28 21-25 34-17 34-40 22-47 36-31 37-22 31-18 40-26 42-24 43-33 \$\text{2}\$\text{40-36}\$ 70-28 40-45 48-17 34-33 30-28 32-36	3/8 Coach: 12/6 12/13 12/20 1/10 1/17 1/31 2/7 2/14 2/21 2/28 3/7	Drew Panzer Brooklyn Polytechnic Rutgers Pharmacy Pratt Newark Newark Newark Teachers Drew Montclair Teachers Upsala Fred Bauder 1941-42 (7-3) RUTGERS PHARMACY at Panzer at Brooklyn Poly at Newark Teachers NEWARK at Drew COOPER UNION at Upsala DREW at Montclair State Teachers JOHN MARSHALL	L L L W L L W W L L W W W W W W	29-53 38-46 40-44 37-55 35-39 36-25 35-46 47-74 72-53 29-37 26-46 35-41 44-31 53-52 35-40 64-55 62-27 49-29	1947-48 (5-4) Paterson State Teachers Rutgers Pharmacy Stevens Newark Drew Jersey City State Teachers Newark State Teachers Drew Newark Coach: Fred Bauder 1948-49 () Saint Peter's Coach: Fred Bauder 1949-50 (5-5) Drew Rutgers-Newark Jersey City Teachers Stevens Tech Newark Teachers Saint Peter's Rutgers Pharmacy	L L W W W W L L W W L L	33-59 31-47 43-68 49-42 51-48 49-34 46-43 41-40 54-69 57-55 44-66 76-62 50-48 69-52 60-65 43-69
12/11 12/18 1/8 1/15 1/22 2/9 2/12 2/19 2/26 3/5 3/12	Ted Bauder 1936-37 (6-4) at Wagner at Rutgers Pharmacy DREW at Newark Normal at Brooklyn Polytechnic at Newark NEWARK NORMAL UPSALA DREW at Newark Tech Fred Bauder 1937-38 (9-2) BROOKLYN POLYTECHNIC RUTGERS PHARMACY DREW NEWARK TEACHERS at Pratt at Newark Teachers at Wagner at Drew at Newark NEWARK	W L L W W W W W L W W L W	34-27 26-28 21-25 34-17 34-40 22-47 36-31 37-22 31-18 40-26 42-24 43-33 \$\displaystyle{2}\$\displaystyle{4}\$\	3/8 Coach: 12/6 12/13 12/20 1/10 1/17 1/31 2/7 2/14 2/21 2/28 3/7	Drew Panzer Brooklyn Polytechnic Rutgers Pharmacy Pratt Newark Newark Newark Teachers Drew Montclair Teachers Upsala Fred Bauder 1941-42 (7-3) RUTGERS PHARMACY at Panzer at Brooklyn Poly at Newark Teachers NEWARK at Drew COOPER UNION at Upsala DREW at Montclair State Teachers JOHN MARSHALL	L L L W L L W W L L W W W W W W	29-53 38-46 40-44 37-55 35-39 36-25 35-46 47-74 72-53 29-37 26-46 35-41 44-31 53-52 35-40 64-55 62-27 49-29	1947-48 (5-4) Paterson State Teachers Rutgers Pharmacy Stevens Newark Drew Jersey City State Teachers Newark State Teachers Drew Newark Coach: Fred Bauder 1948-49 () Saint Peter's Coach: Fred Bauder 1949-50 (5-5) Drew Rutgers-Newark Jersey City Teachers Stevens Tech Newark Teachers Saint Peter's Rutgers Pharmacy Paterson Teachers	L L W W W W L L L L	33-59 31-47 43-68 49-42 51-48 49-34 46-43 41-40 54-69 57-55 44-66 76-62 50-48 69-52 60-65 43-69 59-66
12/11 12/18 1/8 1/15 1/22 2/9 2/12 2/19 2/26 3/5 3/12	Ted Bauder 1936-37 (6-4) at Wagner at Rutgers Pharmacy DREW at Newark Normal at Brooklyn Polytechnic at Newark NEWARK NORMAL UPSALA DREW at Newark Tech Fred Bauder 1937-38 (9-2) BROOKLYN POLYTECHNIC RUTGERS PHARMACY DREW NEWARK TEACHERS at Pratt at Newark Teachers at Wagner at Drew at Newark NEWARK Newark Tech	W L L W W W W W L W W L W	34-27 26-28 21-25 34-17 34-40 22-47 36-31 37-22 31-18 40-26 42-24 43-33 \$\displaystyle{2}\$\displaystyle{4}\$\	3/8 Coach: 12/6 12/13 12/20 1/10 1/17 1/31 2/7 2/14 2/21 2/28 3/7	Drew Panzer Brooklyn Polytechnic Rutgers Pharmacy Pratt Newark Newark Newark Teachers Drew Montclair Teachers Upsala Fred Bauder 1941-42 (7-3) RUTGERS PHARMACY at Panzer at Brooklyn Poly at Newark Teachers NEWARK at Drew COOPER UNION at Upsala DREW at Montclair State Teachers JOHN MARSHALL Fred Bauder	L L L W L L W W L L W W W W W W	29-53 38-46 40-44 37-55 35-39 36-25 35-46 47-74 72-53 29-37 26-46 35-41 44-31 53-52 35-40 64-55 62-27 49-29	1947-48 (5-4) Paterson State Teachers Rutgers Pharmacy Stevens Newark Drew Jersey City State Teachers Newark State Teachers Drew Newark Coach: Fred Bauder 1948-49 () Saint Peter's Coach: Fred Bauder 1949-50 (5-5) Drew Rutgers-Newark Jersey City Teachers Stevens Tech Newark Teachers Saint Peter's Rutgers Pharmacy Paterson Teachers Drew	L L W W W W L L W W	33-59 31-47 43-68 49-42 51-48 49-34 46-43 41-40 54-69 57-55 44-66 76-62 50-48 69-52 60-65 43-69 59-66 68-64

	1950-51 (10-3)			2/22	DREW	W	59-56		1958-59 (7-8)		
12/2	at Panzer	L	64-69	2/26	RIDER	L	64-71	12/6	at Bloomfield	L	57-74
12/5	at Newark Teachers	W	65-56	3/5	STEVENS TECH	W	77-71	12/13	at Rutgers-Newark	W	87-78
12/9	DREW	W	57-54	Coach:	Fred Bauder			1/10	COOPER UNION	W	80-63
12/16	NEWARK TEACHERS	W	73-57					1/17	MONMOUTH	L	72-80
1/6	at Rutgers Pharmacy	W	83-67		1955-56 (8-6)			1/24	at Newark State	L	71-84
1/13	STEVENS TECH	L	49-57	12/3	PATERSON TEACHERS	W	103-59	1/27	BROOKLYN POLYTECHNIC	W	81-69
1/27	PATERSON TEACHERS	L	63-64	12/10	at Stevens Tech	L	57-64	1/29	at Paterson State	L	59-73
	Jersey City Teachers	W	84-61	12/17	RUTGERS-NEWARK	W	86-66	1/31	DREW	W	77-70
2/8	at National Agricultural	W	71-41	1/7	DREW	W	83-64	2/3	at Montclair State	L	68-87
2/17	at Rutgers-Newark	W	84-75	1/14	PACE	W	111-73	2/6	at Pace	W	97-73
2/22	PANZER	W	77-75	1/21	BLOOMFIELD	L	87-91	2/7	NEWARK STATE	L	76-85
2/24	at Drew	W		1/31	at Paterson Teachers	W	92-85	2/14	UPSALA	L	70-84
3/3	RUTGERS-NEWARK	W		2/3	at Panzer	L	94-105	2/21	at Drew	W	68-62
Coach:	Fred Bauder			2/7	at Rutgers-Newark	L	69-87	2/28	STEVENS TECH	W	58-56
	1051 52 (9.5)			2/9	YESHIVA	L	61-73	3/7	RUTGERS-NEWARK	L	77-79
10/1	1951-52 (8-7)	т.	40.77	2/18	at Drew	W	96-75 85-80	Coach:	Fred Bauder		
12/1	Drew Bloomfield	L	49-67	2/21 2/25	at Jersey City Teachers PANZER	w L	90-107	1050 6	0 (7.10)		
12/8		L W	52-59 53-48	3/3	MONTCLAIR TEACHERS	W	90-77		0 (7-10)	T	71-79
12/15 1/5	Stevens Tech	W L	33-62	,	Fred Bauder	W	20-11	12/12	at Stevens Tech at Rutgers-Newark	L L	81-89
1/12	Jersey City Teachers Montclair State	W	59-57	Coucii.	Trea baader			1/8	at Newark State	W	68-61
1/12	Newark State	L	54-57		1956-57 (9-6)			1/16	MONTCLAIR STATE	L	73-83
1/26	Panzer	W	86-61	12/8	SETON HALL-PATERSON	W	84-79	1/23	PACE	W	84-67
2/2	Montclair State	W	69-62	12/15	vs. Rutgers-Newark	W	66-54	1/29	PATERSON STATE	W	85-77
2/6	Rutgers Pharmacy	L	59-97	1/5	vs. Newark Teachers	W	64-49	1/30	at Brooklyn Polytechnic	L	54-60
2/9	Rutgers-Newark	W	66-62	1/12	DREW	W	73-71	2/4	at Monmouth	L	70-93
2/16	Paterson State	W	78-66	1/19	COOPER UNION	W	78-60	2/6	at Drew	W	84-75
2/22	Newark State	W	65-55	1/26	JERSEY CITY TEACHERS	W	72-56	2/9	at Jersey City State	L	61-81
2/23	Drew	L	76-86	1/29	at Paterson Teachers	L	61-62	2/13	at Cooper Union	W	76-71
3/1	Rutgers-Newark	W	66-62	2/2	at Montclair Teachers	L	64-67	2/20	at Upsala	L	61-115
3/8	Panzer	L	73-82	2/5	at Pace	W	83-64	2/27	DREW	W	92-66
Coach:	Fred Bauder			2/9	at Bloomfield	L	71-79	3/5	RUTGERS-NEWARK	L	78-79
				2/16	at Yeshiva	L	74-99	Coach:	Fred Bauder		
	1952-53 (12-5)			2/21	at Panzer	L	79-98				
	Rutgers Newark	W	88-83	2/23	at Drew	W	70-59		1960-61 (9-9)		
	Pratt	W	90-83	3/2	RUTGERS-NEWARK	W	66-50	12/3	JERSEY CITY STATE	L	54-71
Coach:	Fred Bauder			3/9	STEVENS TECH	L (ot)	70-78	12/10	RUTGERS-NEWARK	W	67-58
	4074 74 0			Coach:	Fred Bauder			12/16	at Newark State	L	62-80
	1953-54 ()	****			1055 50 (10.4)				at RIT	W	72-63
	Paterson State	W		12/7	1957-58 (10-6)	W 7	(7.50		vs. Illinois Tech	L	50-79
	Stevens Tech	L	02.00	12/7	at Rutgers-Newark		67-58		vs. Indiana Tech	L	52-79
Camala	Rutgers Newark Fred Bauder	W	82-80	1/11	at Stevens Tech DREW	L W	64-81 75-66	1 /7	Fitzgerald NEWARK STATE	т	65-69
Couch:	ггей вийиег			1/18	at Monmouth	L	58-75	1/7 1/14	at Montclair State	L L	54-65
	1954-55 (10-7)			1/25	NEWARK TEACHERS	L	74-82	1/14	at Seton Hall-Paterson	L	34-03
12/4	PATERSON TEACHERS	L	89-93	1/28	PATERSON TEACHERS	W	66-64	1/27	at Paterson State	L	62-67
12/11	at Drew	W	88-71	1/30	PACE	W	73-59	1/31	at Pace	L	69-89
12/18	MONTCLAIR TEACHERS	W	92-85	2/1	at Brooklyn Polytechnic	W	86-70	2/2	DREW	W	62-60
1/7	at Montclair Teachers	L	79-83	2/4	MONTCLAIR TEACHERS	W	77-75	2/7	BLOOMFIELD	W	89-77
1/15	NEWARK TEACHERS	W	67-63	2/6	PANZER	W	74-66	2/9	BROOKLYN POLYTECHNIC		79-65
1/22	PANZER	L	62-89	2/8	at Cooper Union	L	66-80	2/11	LONG ISLAND	W	74-57
1/29	BLOOMFIELD	W	120-99	2/15	at Drew	W	72-61	2/18	at Drew	W	77-49
2/1	at Paterson Teachers	W	94-91	2/21	at Newark Teachers	L (ot)	92-102	2/25	STEVENS TECH	W	82-61
2/4	at Jersey City Teachers	W	86-71	2/28	LOWELL TECH	Ĺ	69-75	3/4	at Rutgers-Newark	W	69-66
2/5	at Panzer	L	78-91	3/1	RUTGERS-NEWARK	W	66-55	Coach:	Fred Bauder/Joseph Fitzgerald		
2/7	at Rutgers-Newark	W	80-63	3/8	BLOOMFIELD	W	91-75				
2/8	at Rider	W	70-66	Coach:	Fred Bauder				1961-62 (11-8)		
2/12	at Bloomfield	L	72-84						SETON HALL-PATERSON	W	73-70
2/19	RUTGERS-NEWARK	L	65-69						at Stevens Tech	W	65-61

	RUTGERS-NEWARK	W	86-73		Delaware State	L	55-91		1967-68 (13-7)		
	vs. Indiana Tech	L	67-78		Pratt	W	57-54	12/2	UPSALA	W	65-60
	vs. Brooklyn Polytechnic	W	74-58		Trenton State	L	64-96	12/9	BENTLEY	W	79-76
0./4	vs. Pratt	L	49-51		Drew	L	53-56	12/16	MONTCLAIR STATE	L	71-81
2/1	at Newark State	L	61-62		FDU-Madison	W	74-66		PRATT	W	83-74
	MONTCLAIR STATE	L	70-82		Newark State	W	69-64		vs. Monmouth	L	66-75
	PATERSON STATE	L	61-73		Brooklyn Polytechnic	W	71-59		vs. Upsala	L	59-60
	Monmouth	L	75-100		Stevens Tech	W	91-59		at Brooklyn Polytechnic	W	82-55
	NEWARK STATE	L	86-87	C I.	Bloomfield	W	89-82		at Newark State	W	73-64
	at Drew	W	66-62	Coacn:	Joseph Fitzgerald				TRENTON STATE	L	73-82
	Trenton State	W	74-66		1066 67 (11.9)				at DC Teachers	W	112-85
	Brooklyn Polytechnic	W	82-62 100-79		1966-67 (11-8) UPSALA	т	56-64		at Southeastern	W	64-45
	Long Island DREW	W	88-75		NEWARK STATE	L W	82-62		at Rutgers-Newark	W	79-62
	At Bloomfield	L L	80-94		BROOKLYN POLYTECHNIC		79-38		PATERSON STATE	W	89-66
2/24	at Jersey City State	W	67-61		vs. Bloomfield	W	91-61		at Jersey City State at FDU-Madison	L	65-67 65-81
3/2	at Rutgers-Newark	W	66-61		at Montclair State	L	54-69		RIT	L W	109-87
	Joseph Fitzgerald	vv	00-01		Rutgers-Newark	W	64-62		MONMOUTH	L L	69-71
Couch.	Joseph Magerala				DC TEACHERS	L	52-58		at Drew	W	81-50
	1962-63 ()				at Monmouth	L	46-76		at Stevens Tech	W	103-59
12/1	at Seton Hall-Paterson	L	73-88		at Trenton State	L	71-94		at Bloomfield	W	97-78
12/8	DREW	1.	75-00		RIT	W	69-60	Coach:	Lou Torciocollo	vv	21-10
	NEWARK STATE	L	67-98		RUTGERS-NEWARK	W	70-49	Couch.	Lou Torciocono		
1/5	at Rutgers-Newark			1/31	at Boston State	W	59-57		1968-69 (6-12)		
1/11	at Montclair State			2/1	at Bentley	L	65-86	11/30	at Upsala	L	49-57
1/19	JERSEY CITY STATE			2/4	JERSEY CITY STATE	L	58-72	12/6	LEHMAN	L	50-58
1/26	at Brooklyn Polytechnic			2/11	FDU-MADISON	W	67-60	12/14	at Montclair State	L	47-77
1/29	at Monmouth				MONTCLAIR STATE	L	74-86	12/20	at Hunter	W	69-59
2/1	at Pratt	L			Paterson State	W	80-58	12/27	at Montcialr State	L	53-77
2/5	TRENTON STATE	W			STEVENS TECH	W	73-42	1/3	Pratt	W	75-59
2/7	UPSALA	L			at Bloomfield	W	74-70	1/10	BROOKLN POLYTECHNIC	W	75-33
2/9	LONG ISLAND	W		Coach:	Lou Torciocollo				NEWARK STATE	L	66-70
2/16	at Drew	W		100		1	4]	at Trenton State	L	46-64
2/21	LOWELL TECH	W							at Bentley	L	94-97
2/23	STEVENS TECH	W	74-48		TO A COMMENT		3		RUTGERS-NEWARK	W	57-56
3/2	Rutgers-Newark	W		alla					at Paterson State	L	81-84
Coach:	Joseph Fitzgerald								JERSEY CITY STATE	L	58-61
									FDU-MADISON	L	68-73
	1963-64 (8-11)	****		1					at Monmouth	L	73-97
	Monmouth	W							STEVENS TECH	W	70-47
	MIT	W					1		DREW	W	92-45
	Jersey City State	L L					3		at Bloomfield	L	73-74
Coach:	Upsala Joseph Fitzgerald	L						Coacn:	Lou Torciocollo		
Coacii.	Joseph Pitzgerald								1969-70 (7-13)		
	1964-65 (9-4)			Tan .				1	UPSALA	L	81-102
Coach:	Joseph Fitzgerald				Lowers .				BENTLEY	L	77-100
	ALA in scoring defense (52.3 ppg)					2	-		Brooklyn Polytechnic	W	77-68
	8 7 (118								MONTCLAIR STATE	L	59-101
	1965-66 (11-8)			NEWLANDER					at Rutgers-Newark	W	67-65
	Paterson State	W	90-69	_					BLOOMFIELD	L	52-69
	Hunter	W	67-53			2			NEWARK STATE	W	90-76
	Delaware State	L	63-69	100			1		PRATT	L	66-67
	vs. Stevens Tech	W	68-44						at Newark State	W	74-72
	vs. Fairleigh Dickinson	W	66-56		4	42	S COLUMN		TRENTON STATE	L	44-74
	Montclair State	W	65-55				-		at DC Teachers	L	83-91
	Jersey City State	L	50-71		7//		2 7 6		at Southeastern	W	78-73
	Monmouth	L	57-70			-	-		HUNTER	L	35-51
	Rutgers-Newark	L	48-59	Odera N	lwaka				PATERSON STATE	L	71-81
	DC Teachers	L	93-95	Ouera N	VVVERE				at Jersey City State	L	56-76

	•						
	at FDU-Madison	L	66-110	1/24	BROOKLYN POLYTECHN	JIC W	73-57
	Monmouth	L	70-87	1/27	FDU-MADISON	L	73-85
	Stevens Tech	W	62-47	1/30	at William Paterson	L	68-92
	at Drew	W	50-45	2/2	at Quinnipiac	L	72-94
	at Bloomfield	L	57-72	2/3	at Babson	L	78-87
Coach	: Lou Torciocollo			2/10	at Monmouth	L	63-120
				2/16	at NY Maritime	W	83-67
	1970-71 (6-13)			2/17	JERSEY CITY STATE	L	49-83
	at Upsala	L	60-67	2/19	DREW	L	71-72
	STEVENS TECH	W	57-55	2/23	at Pratt	W	66-56
	at Montclair State	L	62-85	3/3	at Bloomfield	L	55-72
	ST. ELIZABETH	W	76-75	Coach	: Rem Becker		
	RUTGERS-NEWARK	W	58-52				
	STEVENS TECH	W	47-46		1973-74 (4-16)		
	BLOOMFIELD	L	45-61	Coach	: Rem Becker		
	PRATT	W	87-76				
	NEWARK STATE	L	58-63		1974-75 (5-10)		
1/16	at Trenton State	L	58-74	~	ar NCAA		
	at Hunter	L	55-73	Coach	: Rem Becker		
	FDU-MADISON	L	57-59				
	at Salem State	L	69-95	1975-7	76 (3-17)		
	at Bentley	L	56-75		Brooklyn Polytechnic	W	87-61
	at Paterson State	L	92-113		Stevens Tech	L	57-86
	BROOKLYN POLYTECHNIC		87-80		Rutgers-Camden	L	67-87
	at Monmouth	L	79-115		Rutgers-Newark	L	58-62
	JERSEY CITY STATE	L	61-89		Yeshiva	L	61-78
	DREW	W	90-61		Pratt	W	63-58
	at Bloomfield	L	69-78		Stevens Tech	L	59-77
Coach	: Lou Torciocollo				Worcester State	L	49-97
	1071 72 (4.16)				MIT	L	63-92
	1971-72 (4-16)	т	(0.110		FDU-Madison	L	69-104
	UPSALA PRATT	L L	60-110 74-76		Plymouth State	L	58-68
	at Stevens Tech	L	72-91		Pratt	L	60-77
	MONTCLAIR STATE	L	69-107		Mercy	w (or) 101-90
	at Rutgers-Newark	L	56-64	Domir	nican (NY)	L	57-73
	DREW	W	77-66		City State	L	52-86
	STEVENS TECH	L	54-71	Jersey	NY Maritime	L	53-57
	at Newark State	L	58-66		Drew		t)50-63
	TRENTON STATE	L	71-88		Connecticut College	L	75-77
	HUNTER	L	65-73		Bloomfield	L	64-82
	at Southeastern		100-62	* Indet	endent Athletic Conference (0-4)	1.	0102
	at DC Teachers	L	69-87		: Rem Becker		
	at FDU-Madison	L	67-96	204011	The state of the s		
	at William Paterson	L	79-92		1976-77 (5-18)		
	NY MARITIME	W	70-45		STEVENS TECH	W	65-63
	BABSON	L	85-87		BLOOMFIELD	L	64-79
	MONMOUTH	L	76-114		POLYTECHNIC	W	105-73
	at Jersey City State	L	73-97		RUTGERS-NEWARK	W	67-64
	at Drew	W	81-70		at John Jay	L	62-90
	at Bloomfield	L	61-96		KEAN	L	71-91
					at Yeshiva	L	86-88
	1972-73 (4-16)				DOMINICAN (NY)	W	80-71
	at Montclair State	L	48-99		at Pratt	L	80-102
11/16	RUTGERS-NEWARK	L	57-60		at Dominican (NY)	L	67-77
12/18	STEVENS TECH	L	66-79		at Drew	L	76-101
	BLOOMFIELD	L	43-58		at MIT	W	53-50
1/6	NEWARK STATE	L	65-75		FDU-MADISON	L	76-84
	at Trenton State	L	53-83		at USMMA	L	63-98
1/20	at Hunter	Τ	81 104		at Coast Guard	T	63.81

L 81-104

at Coast Guard

	at Jersey City State	L	44-70
	at Stevens	L	69-72
	at NY Maritime	L	75-82
	at Concordia (NY)	L	69-66
	at Pratt	L	87-96
	MERCY	L	79-129
	at Bloomfield	L	51-89
Coach:	Jim Rake		
	1977-78 (4-21)		
	Stony Brook	L	42-105
Coach:	Jim Rake		
	1978-79 (5-17)		
12/8	at Connecticut College	L	69-95
12/9	at Coast Guard	L	26-58
12/13	KEAN	L	51-87
12/16	Yeshiva	L	57-67
1/6	at FDU-Madison	L	72-88
1/8	DREW	L	64-95
1/15	at Ramapo	L	67-80
1/20	Rutgers-Newark	L	76-109
1/27	at Bloomfield	L	63-81
1/31	STATEN ISLAND	W	57-53
2/3	at Jersey City State	L	70-114

at Connecticut College

L 57-69

W 54-50

L 60-77

L 71-98

L 63-94

L 51-61 W



Emmanuel Tselentakis

L 63-81

2/5 NYIT

2/17 at Drew

2/9 at NY Maritime

2/10 at Stevens Tech

2/23 at Penn State-Capitol

1/20 at Hunter

2/26	at Dominican (NY)	L	97-110		1981-82 (23-5)				1983-84 (12-12)		
2/28	YESHIVA	W	95-67		Bard	W	85-24		BARUCH	W	79-70
	Concordia (NY)	L	74-78		Concordia (NY)	W	69-65		VASSAR	W	92-58
Coach:	Jim Rake			11/24	NORTHEASTERN BIBLE	W	87-32		vs. Rose-Hulman	L	62-77
				11/28	at Trenton State	L	63-74		vs. RIT	W	85-74
	1979-80 (20-7)			12/4	at NY Polytechnic	W	72-47		at Illinois Tech	L	77-94
	St. Joseph's (NY)	W	92-57	,	Cathedral	W	91-62		YESHIVA	W	94-57
12/1	POLYTECHNIC	W (ot)	39-36	12/9	Yeshiva	W	60-59		vs. Trenton State	L	58-64
12/4	at Northeastern Bible	w	73-40	, ,	MIT	W	73-53		vs. Upsala	L	59-71
12/7	Washington (MD)	L	65-74		Florida Tech) 69-65		vs. Kutztown	L	77-85
	Hunter	L^	45-46	1/9	at Drew	Ĺ	70-79		FDU-MADISON	W	67-63
12/12	at Kean	W (ot)	84-74		Rutgers-Newark	W	73-64		at Rutgers-Newark	W	71-63
12/13	SARAH LAWRENCE	W	90-40	1/23	at Stevens Tech	W	82-62		UPSALA	L	69-91
12/15	Dominican (NY)	W	61-58	1/25	at William Paterson	L	63-78		at Stevens Tech *	W	76-66
	St. Joseph's (NY)	W	95-31	1/27	at Bloomfield	L	50-65		at William Paterson	L	63-86
12/22	PHILADELPHIA BIBLE	W	78-48		Mt. St. Vincent	W	96-63		at Bloomfield	W	55-53
1/5	Yeshiva	W	84-63		at Old Westbury	L	58-64		POLYTECHNIC *	W	82-47
1/7	at Drew	L	60-65		Mt. St. Vincent	W	60-51		at Drew *	L	77-85
	Ramapo	W	63-57		Yeshiva	W	62-45		at Old Westbury	L	50-75
1/16	CONN. COLLEGE	W	88-56		NY Maritime	W	78-63		at Yeshiva *	W	62-50
1/19	Rutgers-Newark	L	44-50		St. Joseph's (NY)	W	88-61		NY MARITIME *	W	76-52
1/22	FDU-MADISON	W (20t	76-74		NY Polytechnic	W	55-28		at St. Thomas Aquinas	L	67-91
1/26	at Stevens Tech	W	56-49		Stevens Tech	W	77-63		at Kean	L (ot)	75-76
2/2	BLOOMFIELD	W	47-44		Drew	W	66-52		STEVENS TECH *	W	67-56
2/8	NY MARITIME	L	64-70		FDU-Madison	W	72-65		DREW *	L	56-60
2/9	STEVENS TECH	W	72-60		Drew	W (ot	79-73	* Indepe	ndent Athletic Conference (5-2)		
2/13	YESHIVA	L	63-70		NY Maritime	W	88-72	Coach:	Jim Catalano		
2/15	at Alvernia	W	61-52		Baruch@	W	79-67		1984-85 (22-7)		
2/16	at United Wesleyan	W	75-56		John Jay@	W	81-63	11/27	MT. ST. VINCENT	W	103-75
2/21	DREW	W	54-49	@ EC.	AC Tournament			,	vs. Fitchburg State	W	83-68
2/23	PENN STCAPITOL	W	75-57	ECAC	D-III NY-Metro Champions				vs. NY Maritime	W	66-50
	at Polytechnic	L	60-63	Coach:	Jim Catalano			12/6	TRENTON STATE	L	64-66
2/29	CONCORDIA (NY)	W	95-68					12/8	NY MARITIME	W	91-70
	er later forced to forfeit				1982-83 (19-7)			12/12	at Yeshiva	W	91-61
Coach:	Jim Catalano				St. Joseph's (NY)	W	88-59	12/28	vs. Montclair State	W	75-73
	1000 01 (15 0)				York (NY)	W	60-53	12/29	at Upsala	L	84-92
11/25	1980-81 (15-8) NORTHEASTERN BIBLE	W	74.44		Trenton State	W	58-54	1/4	NY POLYTECHNIC	W	90-45
11/25 12/1	at Yeshiva	W	74-44 65-44		Kean	L	71-81		at FDU-Madison	W	77-59
12/1	POLYTECHNIC	W	55-38		NY Polytechnic	W	68-53	1/11	NORWICH	W	75-57
	Dominican (NY)	W	94-60		Yeshiva	W	91-60	1/12	RUTGERS-NEWARK	W	118-79
12/13	St. Thomas Aquinas	L	76-91		Mount St. Vincent	W	65-50	1/19	STEVENS TECH	W	83-66
12/13	LEHMAN		46-45		Illinois Tech	W	76-70	1/21	WILLIAM PATERSON	L	67-70
1/6	at Concordia (NY)	W	78-68		Binghamton FDU-Madison	W	74-72 72-78	1/23	BLOOMFIELD	L	66-70
1/7	at Bloomfield	L	56-65			L W	86-68	1/26	at Polytechnic	W	94-65
1/10	DREW	W	86-60		Rutgers-Newark Upsala	L	72-82	1/31	OLD WESTBURY	W	69-63
, -	Ramapo	L	56-65		Stevens	W	91-68	2/2	at Upsala	L	81-90
1/17	RUTGERS-NEWARK	W	60-53		William Paterson	W L	70-73	2/6	YESHIVA	W	102-76
1/24	STEVENS TECH	W	55-42		Bloomfield	L	66-77	2/8	at NY Maritime	W	75-61
	FDU-Madison	L	42-44		Drew	W	83-66	2/9	VASSAR	W	96-62
	at NY Maritime	L	57-65	3/2	at NY Maritime	W	63-62	2/11	at St. Thomas Aquinas	L	62-96
2/10	YESHIVA	W	68-46	J/ 2	Staten Island@	L	55 52	0//	Kean	W	103-84
2/14	at Connecticut College	L	55-62	@.EC	AC Tournament	1.		2/16	at Stevens Tech	L	60-67
2/17	BLOOMFIELD	W	64-61	_	Jim Catalano			2/20	at Drew	W	68-66
2/18	at Polytechnic	L (ot)	52-59		,			2/27	at Stevens Tech	W	89-68
	Stevens	Ĺ	59-60					3/2	JERSEY CITY ST@	W	89-84
2/23	at Drew	W	65-63					3/6	LEHMAN@	W	57-55
	Cathedral	W	84-43					3/9	US Merchant Marine @	W	70-68
	at Alvernia	W	68-65						ndent Athletic Conference (8-1)		
	at Penn State-Capitol	W	58-57					_	AC Tournament D. H. N.V. Motro Chambian		
Coach:	Jim Catalano								D-III NY-Metro Champion		
								Couch:	Jim Catalano		

	1985-86 (16-10)			2/15	NY MARITIME *	W	82-55	1/27	STATEN ISLAND \$	W	92-60
@ EC	AC Tournament			2/20	at Western Connecticut *	L	75-86	1/29	POLYTECHNIC *	W	109-60
_	Jim Catalano			2/23	NYACK	W	101-68	1/31	at Mt. St. Vincent *	L	77-81
	•				HUNTER@	W	96-81	2/2	at York (NY)	W	103-70
	1986-87 (23-4)				at FDU-Madison@	W	92-75	2/6	at USMMA \$	L	68-75
11/21	ROBERTS WESLEYAN	L	78-79		at Jersey City State@	W	103-93	2/10	STEVENS TECH *	W	115-52
	CCNY	W	108-67	*IAC (9-1)				Hunter\$	L	71-98
12/1	at Queens (NY)	L	68-80	@ ECA	1C Tournament			2/13	at NY Maritime *	W	119-83
12/3	MT. ST. VINCENT	W	130-51	ECAC	D-III Metro Champions			2/17	WESTERN CONNECTICUT *	L	81-84
	NY MARITIME *	W	120-69	Coach:	lim Catalano				Polytechnic *	W	84-76
	RAMAPO	W	112-84						Mt. St. Vincent *	W	106-88
12/10	at Yeshiva *	W	90-77		1988-89 (23-6)				at Western Connecticut *	L	56-97
	at Polytechnic *	W	109-54	11/18	vs. Albany Pharmacy	W	96-49		Upsala@	W	93-92
1/5	at Rutgers-Camden	W	74-65	11/19	at Hunter	W	83-70		Stony Brook@	L	72-85
1/7	KEAN	W	85-68	11/23	at Rutgers-Camden	W	81-71	*IAC (9-3)		
1/13	at Nyack	W	90-77	11/26	DAEMEN	W	88-75	\$ Skylin	e (1-3)		
1/14	TRENTON STATE	L	73-81	11/28	RAMAPO	W	87-83	@ EC/	AC Tournament		
1/17	STEVENS TECH *	W	110-62	12/1	at Polytechnic *	W	106-43	Coach:	Jim Catalano		
	NY POLYTECHNIC *	W	108-54	12/3	at NY Maritime *	W	91-63				
1/26	at SUNY-Purchase	W	139-30	12/7	YESHIVA *	W	95-52		1990-91 (25-5)		
1/28	at Drew	W	88-54	12/21	TRENTON STATE	L	76-96	12/1	at NY Maritime *	W	119-79
	at Western Connecticut *	W	83-74	12/30	JOHN JAY	W	88-60	12/3	YESHIVA *	W	75-52
2/2	EAST STROUDSBURG	W	90-88	1/4	KEAN	W	83-81	12/5	at Manhattanville \$	W	78-77
2/4	YESHIVA *	W	85-52	1/7	MONTCLAIR STATE	L	79-81	12/8	UTICA TECH	W	89-76
	VASSAR	W	74-51	1/10	at Inter-American	W	94-75	,	STONY BROOK \$	L	78-81
2/9	US Merchant Marine	W	73-55	1/14	STEVENS TECH *	W	114-33	,	HUNTER \$	W	99-86
	at Stevens Tech *	W	88-52	1/18	at Southampton	W	87-86		vs. American (PR?)	W	102-98
	at NY Maritime *	W	94-53	1/26	at Yeshiva *	W	79-62	1/4	vs. Catholic	W	83-68
	WESTERN CONNECTICUT *		93-77	1/28	at Western Connecticut *	L	67-80	1/5	at York (NY)	W	83-71
	MT. ST. MARY'S (NY)	W	74-55	2/1	at Drew	W	88-73	1/10	POLYTECHNIC *	W	124-55
	LEHMAN@	W	61-55	2/6	at USMMA	W	83-70	1/12	at Hunter \$	L	86-96
3/11	OLD WESTBURY@	L	55-61	2/10	at York (NY)	W	107-78	1/14	STATEN ISLAND \$	W	115-88
*IAC (/			2/11	at Stevens Tech *	W	124-64	1/17	STEVENS TECH *	W	124-74
_	AC Tournament			2/13	at NY Maritime *	W	108-72	1/22	USMMA \$	W	79-33
Coach:	Jim Catalano			2/15	VASSAR	W	113-62	1/26	at Staten Island \$	W	92-72
	4007.00.400.70			2/18	WESTERN CONNECTICUT *		82-84	1/29	at Yeshiva *	W	79-65
44 (20	1987-88 (22-7)	****	05.00	2/20	POLYTECHNIC *	W	121-57	2/1	CENTENARY (NJ)	W	115-74
11/30	at Ramapo	W	85-80	2/23	at Stony Brook	L	69-75	2/2	DREW	W	83-64
12/2	DREW	W	73-63		Mt. St. Vincent@	W	87-78	2/4	MANHATTANVILLE \$	W	84-69
12/5	at NY Maritime *	W	103-61		Stony Brook@	W	88-79	2/6	at USMMA \$	W	82-47
12/9	at Yeshiva *	W	75-68	*110	Kean @	L	97-116	2/8	MT. ST. VINCENT * NY MARITIME *	W	92-60
12/23	at John Jay	W	107-80	*IAC (<i>'</i>			2/12		W	139-93
	at Saint Peter's	L	60-84	_	AC Tournament Jim Catalano			2/15 2/16	at Polytechnic * at Western Connecticut *	W L	119-70 72-83
12/29	WPI EDIL MADISON	W	91-78	Couch.	im Catalano			2/18	at Stevens Tech *	W	101-75
12/30 1/4	FDU-MADISON RUTGERS-CAMDEN	L L	78-87 82-85		1989-90 (18-10)			2/10	at Stony Brook	L L	79-92
1/4	at Kean		78-80	11/22	RUTGERS-CAMDEN	W	92-71	2/20	POLYTECHNIC +	W	115-65
1/11	at Webber	L W	98-88		DREW	W	75-71	2/22	MT. ST. VINCENT +	W	106-69
1/11	at Trenton State	L	86-111	12/2	NY MARITIME *	W	110-76	2/23	WESTERN CONNECTICUT +		82-74
1/13	at Stevens Tech *	W	93-68	12/6	at Yeshiva *	W	75-74	2/28	GLASSBORO ST @	L	80-88
1/18	WILLIAM PATERSON	W	75-70	12/8	vs. Medgar Evers	W	85-78	* IAC (~	1.	30 00
1/10	POLYTECHNIC *	W	87-57	12/9	at Utica Tech	L	70-86	\$ Skylin			
1/27	PRATT*	W	96-51		STONY BROOK \$	L	82-88		Tournament		
1/30	WESTERN CONNECTICUT *				LIU-SOUTHAMPTON	W	92-77		AA Tournament		
2/1	at East Stroudsburg	L	69-81		BLOOMFIELD	W	89-58	_	First Round		
2/3	YESHIVA *	W	74-71		FDU-MADISON	L	62-67		Jim Catalano		
2/6	at Vassar	W	74-65	1/3	LEHMAN	W	90-49				
2/8	USMMA	W	100-84	1/15	at Kean	L	100-120		1991-92 (24-6)		
2/10	at Polytechnic *	W	100-55	1/18	at Stevens Tech	W	79-67	11/26	PRATT	W	137-68
2/13	STEVENS TECH *	W	72-51	1/25	YESHIVA *	W	99-63		STATEN ISLAND \$	W	98-87
,			-	,				,			

12/2	at Yeshiva *	W	81-67		100			2/26	STONY BROOK \$	W	72-54
12/4	MANHATTANVILLE \$	W	102-75					2/28	STATEN ISLAND \$	W	92-67
12/6	vs. Centenary	W	116-95					3/5	RICHARD STOCKTON@	L	69-74
12/7	vs. Upsala	W	97-79				0.00	3/7	NY MARITIME +	W	81-58
12/10	STONY BROOK \$	W	91-75			F		* IAC	(8-0)		
12/12	at Hunter \$	L	84-92				100		пе (10-1)		
12/30	at Florida Tech	L	78-93						Tournament		
1/4	YESHIVA *	W	86-76		- 190			_	AA Tournament		
1/11	HUNTER\$	L	78-87	2.0	NJII		3.0		1 First Round		
1/13	at Staten Island \$	W	118-109		A 1115	100		Coach:	Jim Catalano		
1/16	at Stevens Tech *	W	91-73						1004 05 (29.2)		
1/18	NY MARITIME *	W	118-53					11 /10	1994-95 (28-2)	VV 7	00.75
1/21 1/25	at USMMA \$ at Polytechnic *	W	79-63 123-83						vs. Goucher vs. Elmira	W	88-75 87-77
1/27	USMMA \$	W	71-61	-		117		11/19		W	96-58
1/31	YORK (NY)	W	100-70				Mary N		MT. ST. MARY (NY) \$	W	102-60
2/3	at Manhattanville \$	L	72-73	,					STATEN ISLAND \$	W	79-74
2/7	at Mt. St. Vincent *	W	104-89	-					at St. Thomas (FL)	W	82-75
2/8	POLYTECHNIC *	W	110-85				- A -	1/2	at Staten Island \$	L	76-79
2/10	ADELPHI	W	72-65				7	1/4	USMMA \$	W	114-61
2/13	at Stony Brook \$	L	65-88					1/13	HAVERFORD	W	105-83
2/15	BARD *	W	118-63			-	是是	1/15	at Stevens Tech *	W	98-69
2/17	STEVENS TECH *	W	109-79					1/17	at Bard *	W	103-62
2/20	NY Maritime +	W	87-70				1111	1/19	STEVENS TECH *	W	126-79
2/22	Mt. St. Vincent +	W	96-72					1/21	POLYTECHNIC *	W	100-47
3/7	John Jay@	W	106-84	Winfie	eld Willis			1/23	MT. ST. VINCENT	W	72-58
3/11	FDU-Madison@	W	79-76					1/28	at Hunter \$	W	74-62
3/14	Glassboro State@	L	84-91					1/31	at Manhattanville \$	W	99-56
* IAC	' /			3/6	Hunter@	L	70-83	2/1	vs. Yeshiva *	W	75-55
\$ Skylin	` ′			* IAC	'			2/7	at Polytechnic *	W	107-58
	Tournament			\$ Skylin	' /			2/11	USMMA \$	W	83-77
_	AC Tournament				Tournament			2/13 2/15	HUNTER \$	W	86-61
Couch:	Jim Catalano			_	AA Tournament 1 Second Round			2/13	at NY Maritime * MANHATTANVILLE \$	W	74-73 92-59
	1992-93 (22-4)				Jim Catalano			2/17	at Mt. St. Mary (NY) \$	W	104-71
11/30	YESHIVA *	W	83-52	coucii.	Jiii Catalano			2/21	vs. NY Maritime +	W	88-63
12/2	at Manhattanville \$	W	91-74		1993-94 (23-4))		2/23	at Mt. St. Vincent +	W	86-77
12/5	STEVENS TECH *	W	104-56	12/4	vs. Wesley (DE)	W	93-72	2/26	SOUTHERN VERMONT	W	98-79
12/7	STATEN ISLAND \$	W	104-72	12/5	at York (PA)	L	56-67	3/2	YORK (NY)@	W	87-70
12/9	at Stony Brook \$	L	69-80	12/10	at USMMA \$	W	65-58	3/4	JERSEY CITY STATE@	W	97-86
	vs. Lycoming	W	94-55	1/3	YORK (NY)	W	89-62	3/10	HAMILTON@	W	96-86
12/12	at Western Maryland	W	78-73	1/5	USMMA \$	W	76-57	3/11	ROWAN@	L	87-101
1/7	AMERICAN (PR)	W	81-67	1/7	vs. Clarkson	W	77-57	*IAC	(8-0)		
1/9	HUNTER \$	W	85-80	1/8	at Wilkes	L	60-74	\$ Skylii	ne (9-1)		
1/17	at NY Maritime *	W	96-55	1/13	at Hunter \$	L	77-92		Tournament		
1/19	at USMMA \$	W	94-78	1/15	at Stevens Tech *	W	87-49	_	AA D-III Tournament		
1/21	at Staten Island \$	W	109-85	1/22	at Polytechnic*	W	113-68		1 Elite Eight		
1/23	POLYTECHNIC *	W	115-43	1/25	at Yeshiva *	W	95-55	Coach:	Jim Catalano		
1/25	USMMA *	W	84-43	1/29	HUNTER\$	W	84-62		1005 06 (17 10)		
1/27 1/30	at Adelphi	L	73-78 67-75	2/1	MANHATTANVILLE \$	W	96-64 77-66	11 /17	1995-96 (17-10)	т	96-108
2/2	at Hunter \$	L w	67-75	2/3	at Staten Island \$ at Mt. St. Vincent \$	W	77-66		vs. Daemen vs. Lehman	L W	93-83
2/2	MANHATTANVILLE \$ MT. ST. VINCENT *	W	67-60 123-95	2/5 2/7	POLYTECHNIC \$	W	94-72 96-54		Vs. Lenman BARD *	W	93-83 127-40
2/7	at Polytechnic *	W	123-93	2/10	at Stony Brook \$	W	66-61		MT. ST. MARY (NY) \$	W	95-93
2/11	STONY BROOK \$	W	82-62	2/10	STEVENS TECH *	W	74-52		at Centenary (NJ) \$	L	91-101
2/15	at Stevens Tech *	W	99-54	2/16	NY MARITIME *	W	76-63	12/2	STATEN ISLAND	L	75-86
2/18	at Yeshiva *	W	92-59	2/18	at Manhattanville \$	W	69-60	12/4	at Yeshiva *	W	71-57
2/20	at Bard *	W	106-50	2/19	BARD *	W	112-47	12/9	at Polytechnic *	W	77-55
2/23	vs. Stevens Tech +	W	90-63	2/20	YESHIVA *	W	61-44	12/29	at Occidental	L	73-88
2/25	vs. Yeshiva +	W	71-50	2/24	YESHIVA +	W	75-55	12/30	vs. LaVerne	L	80-88

	•										
1/3	MT. ST. VINCENT *\$	W	78-73	12/30	at Holy Names	L	57-97	12/5	MOLLOY*	W	75-70
1/13	STEVENS *	W	78-67	1/4	at Mt. St. Vincent *	W	103-64	12/9	at Philadelphia Textile *	L	59-61
1/18	CENTENARY \$	W	91-52	1/8	MANHATTANVILLE *	W	60-44	12/12	ST. ROSE *	L (ot)	74-86
1/20	at USMMA \$	L	68-84	1/18	at USMMA *	L	54-73	12/29	at Florida Southern	Ĺ	87-91
1/22	at Mt. St. Vincent *\$	L	80-81	1/23	POLYTECHNIC	W	68-58	1/2	DOWLING *	L	72-77
1/26	at Hunter	W	81-78	1/25	at St. Joseph's (LI)	W	72-41	1/4	CONCORDIA (NY) *	W	118-74
1/29	YESHIVA *	W	91-64	1/27	at Mt. St. Vincent *	L	57-60	1/6	at Southampton *	W (ot	94-91
1/31	at Manhattanville \$	L	82-86	1/31	HUNTER	W	85-61	1/9	at NYIT *	W	73-65
2/3	at Stevens *	W	94-90	2/3	at Yeshiva	W	64-43	1/13	QUEENS (NY) *	W	70-62
2/6	POLYTECHNIC *	W	98-70	2/5	at Polytechnic	W	56-50	1/16	at Mercy *	W	95-82
2/7	at Mt. St. Mary (NY) \$	L	82-93	2/7	USMMA *	W	81-60	1/18	CW POST *	W	70-47
2/10	USMMA \$	W	72-68	2/10	BARD	W	88-24	1/20	at Adelphi *	L	64-76
2/14	NY MARITIME *	W	81-69	2/12	at Mt. St. Mary (NY) *	L	83-85	1/23	at Molloy *	L	73-83
2/17	MANHATTANVILLE \$	W	85-62	2/18	at Manhattanville *	L	72-78	1/27	PHILADELPHIA TEXTI	LE* L (ot) 67-69
	at Stevens+	W	87-76	2/22	at NY Maritime *	W	66-50	1/30	at St. Rose *	W	57-52
	vs. Mt. St. Vincent+	W	74-64	2/25	MOLLOY	L	62-67	2/3	at Concordia (NY) *	L	89-91
	vs NYU@	L	88-105	2/26	at Yeshiva	W	61-55	2/6	SOUTHAMPTON *	W	82-59
* IAC	(9-1)			2/27	JOHN JAY	W	80-71	2/8	at Dowling *	L	75-82
\$ Skylin	ne (5-5)			3/1	at Staten Island@	L	62-65	2/10	NYIT *	W	59-54
+ IAC	Tournament at Stevens			* Skylin	1e (5-5)			2/13	at Queens (NY) *	L	72-85
~	AA Tournament			_	AC Tournament			2/17	MERCY *	W	68-51
NCAA	1 First Round			Coach:	Jim Catalano			2/20	at CW Post *	W (ot	70-69
Coach:	Jim Catalano							2/23	QUEENS (NY) +	W (ot	73-71
					1997-1998 (12-15)			2/25	at St. Rose+	L	69-89
	1996-97 (18-9)				at WVA Wesleyan	L	73-90	3/6	NYIT@	W	63-62
11/22	UCONN-STAMFORD	W	137-37	,	vs. Glenville State	L	62-70	3/7	MERRIMACK@	L	82-96
11/23	CONCORDIA (NY)	W	70-68	11/19	at Concordia (NY) *	W	86-82		York Collegiate Athletic Conferen	rce (13-9)	
11/26	YESHIVA	W	69-54	11/22	at St. Rose *	L	68-87		CAC Tournament		
11/30	ST. JOSEPH'S (LI)	W	75-38	12/3	DOWLING *	L	59-71	_	AC Tournament		
12/3	MT. ST. MARY (NY) *	L	63-78	12/6	at Mercy (NY) *	L	71-79	Coach:	Jim Catalano		
12/5	at Staten Island	L	46-78	12/10	at Adelphi *	L	59-74		1999-2000 (15-1	2)	
12/7	NY MARITIME *	W	63-62	12/13	LIU SOUTHAMPTON *	W	94-83	11/27	PUERTO RICO	2) W	87-67
12/28	at Patten	W	86-78	1/3	at UC Riverside	W	65-60		at NVIT *	w I	72-82

12/2 ADELPHI *



Tim Coleman

11/22	at St. NOSC	L	00-07	1 1/1	AC 10urnameni		
12/3	DOWLING *	L	59-71	@ EC	AC Tournament		
12/6	at Mercy (NY) *	L	71-79	Coach:	Jim Catalano		
12/10	at Adelphi *	L	59-74		4000 0000 447 400		
12/13	LIU SOUTHAMPTON *	W	94-83		1999-2000 (15-12)		
1/3	at UC Riverside	W	65-60	11/27	PUERTO RICO	W	87-67
1/7	at Cal Maritime	W	73-53	12/1	at NYIT *	L	72-82
1/10	at Dowling*	L	78-81	12/3	at Nyack	W	94-83
1/14	QUEENS (NY) *	L	90-92	12/4	vs. Roberts Wesleyan	L	83-98
1/17	PHILADELPHIA TEXTILE *	L	49-78	12/8	PHILADELPHIA *	W	85-78
1/19	at C.W. Post *	L	65-72	12/11	at Queens (NY) *	L	70-73
1/21	at Molloy *	L	73-80	12/19	ST. ROSE *	W	91-87
1/24	MERCY *	W	76-68	12/21	ADELPHI *	W	80-70
1/28	at Queens (NY) *	W	71-69	12/28	at Eckerd	L	67-78
1/31	MOLLOY *	W	72-65	12/30	at Tampa	L	75-94
2/2	NEW YORK TECH *	W	66-64	1/3	at Southampton *	W	96-90
2/4	at Philadelphia Textile *	L	64-83	1/5	MOLLOY *	L	57-65
2/7	CONCORDIA (NY) *	W	91-71	1/8	at Mercy *	L	71-88
2/9	C.W. POST *	W	66-65	1/12	DOWLING *	W	73-70
2/13	at LIU Southampton *	W	98-93	1/15	at CW Post *	W	90-80
2/14	at New York Tech *	W	86-71	1/17	CONCORDIA (NY)*	W	78-66
2/18	ADELPHI *	L	46-64	1/19	at Adelphi *	L	74-77
2/21	ST. ROSE *	L	69-79	1/22	NYIT *	L	56-60
2/24	at St. Rose+	L	68-79	1/26	at Philadelphia *	L	86-93
* New ?	York Collegiate Athletic Conference (10	-12)		1/29	QUEENS (NY) *	W	72-63
First yea	ar Division II			2/2	SOUTHAMPTON *	L	66-78
Coach:	Jim Catalano			2/5	at Molloy *	W	75-68
				2/9	MERCY (NY) *	W	92-77
	1998-99 (17-13)			2/12	at Dowling *	W	97-81
11/14	DIST. OF COLUMBIA	W	73-67	2/16	CW POST *	W	76-70
11/15	UMASS LOWELL	W	57-54	2/20	at Concordia (NY) *	W	102-69
11/18	at Columbia	L	58-69	2/26	at St. Rose *	L	70-77
				V. A.T.		2 01	

W 60-54


Coach: Jim Catalano

* New York Collegiate Athletic Conference (13-9)

	2000-01 (13-15)			2/16	WILMINGTON (DE) *	W	87-77	2/2	DOMINICAN (NY) *	L 67-73
11/18	ST. ANSELM	L	66-86	2/23	at Shaw	L	71-87	2/4	at Teikyo Post *	L (ot) 91-101
	DOMINICAN (NY) *	L	61-64		ington later forced to forfeit			2/7	HOLY FAMILY *	W 86-84
11/29	at Goldey-Beacom *	W	86-85		al Atlantic Collegiate Conference	(14-6, 2nd/	11)	2/10	USP *	W 74-73
12/2	vs. Maine-Machias	W	101-87		Jim Casciano	(->,		2/14	at Bloomfield *	L (ot) 98-100
12/3	at Husson	W	77-74		,			2/18	WEST CHESTER	L 50-76
12/6	at Nyack *	W	80-69		2002-03 (18-11	D		2/21	at Wilmington (DE) *	L 66-69
12/9	BOWIE STATE	W	91-78	11/22	vs. Stonehill	*	70-64	2/24	FELICIAN *	W (ot) 78-70
	HOLY FAMILY *	W	90-69	11/23	at Mansfield		77-84	2/26	GOLDEY-BEACOM *	W 84-70
12/19	BLOOMFIELD *	L	78-87	12/2	NYACK*	W	83-71	3/3	at Teikyo Post+	L 69-95
12/29	at Rollins	L	58-79	12/4	at Wilmington (DE) *	W	88-62		al Atlantic Collegiate Conference (.	
12/30	vs. Montevallo		93-91	12/7	at Dominican (NY) *	W	78-75		t Chester (PA) Trn	, , , , , , , , ,
1/9	at USP *	L	78-81	12/10	SHAW		72-84		da Gulf Coast Trn (Ft. Myers)	
1/11	at Teikyo Post*	L	71-78		MANSFIELD	L	59-68		CC Tournament	
1/13	at Felician *	L^	55-94	12/28	vs. Queens (NY)	L	42-56		Jim Casciano	
1/17	at Dominican (NY) *	L	75-84	12/29	vs. Daemen	L (ot)			,	
1/20	at Bowie State	L	52-68	1/5	USP *	W	75-69		2004-05 (11-17)	
1/23	at Bloomfield *	L	72-80	1/7	at Caldwell *	L	46-53	11/19	vs. Saint Anselm ^	L 61-83
1/25	at Wilmington (DE) *	W	81-69	1/9	TEIKYO POST *	W	83-69	11/20	at Saint Michael's (VT) ^	L 72-82
1/27	USP *	W	65-42	1/14	at Bloomfield *	W	78-75	11/23	PHILADELPHIA	W (ot) 64-63
1/30	CALDWELL*	L	48-52	1/16	DOMINICAN (NY)*	W	71-61	11/30	at Felician *	L 53-56
2/3	GOLDEY-BEACOM *	W	75-58	1/18	at Holy Family *	L	61-79	12/2	GOLDEY-BEACOM *	W 77-69
2/6	TEIKYO POST *	L	55-79	1/21	FELICIAN *	W	75-70	12/4	HOLY FAMILY *	W 68-65
2/7	NYACK *	W	81-65	1/25	GOLDEY-BEACOM *	W	91-68	12/7	at Post *	W 90-85
2/10	FELICIAN *	W	72-62	1/28	at Nyack *	W	91-66	12/11	USP *	W 63-57
2/12	at Caldwell *	L	46-63	2/1	CALDWELL *	W	59-50	12/18	BRYANT	L 47-85
2/14	WILMINGTON (DE) *	W	70-67	2/3	at Felician *	W	81-73	12/21	at American International	L 68-84
2/17	at Holy Family *	L	53-65	2/5	at Teikyo Post *	L	65-68	12/29	at Bryant #	L 39-78
3/10	vs. St. Rose@	L	58-62	2/8	at Holy Family *	W	61-60	12/30	at Franklin Pierce #	L 57-61
	al Atlantic Collegiate Conference (1			2/11	at USP *	L	72-74	1/5	WILMINGTON (DE) *	W 87-82
	n later forced to forfeit	/		2/13	at Goldey-Beacom *	W	73-64	1/11	at Caldwell *	L 54-75
	AC Tournament			2/15	BLOOMFIELD *	W	98-64	1/15	at Bloomfield *	L 78-80
_	Jim Catalano			2/19	at West Chester	W	79-76	1/18	DOMINICAN (NY) *	W (ot) 76-72
	,			2/22	WILMINGTON (DE) *	W	105-77	1/20	at Nyack *	L 53-63
	2001-02 (14-13)			2/27	vs. Felician +	L	68-74	1/25	FELICIAN *	L 56-77
11/16	EAST STROUDSBURG	L (2 o	t)70-75	3/15	at Mansfield^	L	73-83	1/27	at Goldey-Beacom *	W (ot) 83-80
	at St. Anselm	Ĺ	47-69	* Centra	al Atlantic Collegiate Conference	(16-4, 1st/1	11)	1/29	at Holy Family *	L 81-84
11/27	NYACK*	W	79-74	+ CAC	C Tournament at Caldwell			2/1	POST *	L 66-73
12/1	at Wilmington (DE) *^	L	60-71	^ ECA	C Tournament			2/5	USP *	W 72-71
12/5	DOMINICAN (NY) *	L	54-56	Coach:	Jim Casciano			2/12	at Wilmington (DE) *	W 69-54
12/7	vs. Pitt-Johnstown	L	62-63					2/15	CALDWELL *	W 62-55
12/8	vs. East Stroudsburg	L	49-63		2003-04 (10-18	3)		2/19	BLOOMFIELD *	L 69-74
12/10	at Felician *	W	77-74	11/19	AMERICAN INT'L	L	50-71	2/22	at Dominican (NY) *	L 69-74
12/13	at Caldwell *	L	56-57		vs. Queens (NC) &	L	59-91	2/25	NYACK *	L 71-79
12/22	USP*	W	65-59	11/22	vs. Goldey-Beacom&	W	79-65	3/1	at Caldwell\$	L 71-85
12/29	at Nova Southeastern	W	70-65	11/25	at Nyack *	W	83-76	* Centre	al Atlantic Collegiate Conference (10-10,T 6th/11)
12/30	at Barry	L	70-88	12/3	WILMINGTON (DE) *	L	62-68	^Clario	n Doc Jacobs Classic at Saint Mic	hael's
1/3	TEIKYO POST *	L	71-73	12/13	at Felician *	L	74-91	#Comfo	ort Suites Holiday Classic at Brya	nt
1/5	at Holy Family *	L	52-74	12/20	at Philadelphia	L	73-87	\$CAC	C Tournament	
1/8	at Bloomfield *	W	61-57	1/2	vs. Shaw %	L	63-81	Coach:	Jim Casciano	
1/10	at Dominican *	W (ot	75-67	1/3	vs. North Florida %	L	63-73			
1/15	FELICIAN *	W	76-70	1/8	TEIKYO POST *		83-93		2005-06 (8-19)	
1/23	at Nyack *	W	61-51	1/13	BLOOMFIELD *	` ,	118-115		vs. St. Michael's (VT) ^	W (ot) 79-75
1/26	CALDWELL*	L	60-63	1/15	at Dominican (NY) *	` ,	70-67	11/19	at West Chester ^	L 52-58
1/31	at Goldey-Beacom *	W	77-57	1/17	at Holy Family *	W	79-71	11/22	at Molloy	W 74-70
2/2	HOLY FAMILY *	W	74-72	1/20	CALDWELL *	L	63-65	11/29	CALDWELL*	L (ot) 65-71
2/5	at Teikyo Post *	W	81-77	1/24	at Goldey-Beacom *	W	73-50	12/1	HOLY FAMILY *	L 52-74
2/9	GOLDEY-BEACOM *	W	84-80	1/27	NYACK *	L	63-65	12/3	at Goldey-Beacom *	W 53-51
2/12	at USP *	W	76-53	1/29	at USP *	L	64-66	12/6	at Bloomfield*	L 83-100
2/14	BLOOMFIELD *	L	61-64	1/31	at Caldwell *	L	68-78	12/10	NYACK *	L (ot) 80-85

12/29	at Rollins &	L	57-67		2007-08 (0-29)			1/21	BRYANT	W	61-51
12/30	vs. Mansfield &	W	71-69		MANHATTAN	L	28-70	1/24	at Longwood	L	51-63
1/7	at USP *	L	56-69		at Washington *	L	47-88	1/28	MD EASTERN SHORE	L	67-73
1/10 1/12	WILMINGTON (DE) * at Philadelphia *	W L	82-69 62-68		vs. High Point *	L	53-76	1/31 2/3	at Chicago State HOUSTON BAPTIST	L L	69-85 49-65
1/12	FELICIAN *	W (ot			VERMONT	L	71-91 50-73	2/3	UTAH VALLEY	L	49-63
1/17	at Post *	L L	64-78		AMERICAN at Labiah	L	50-73 58-67	2/12	CHICAGO STATE	L	68-84
1/19	DOMINICAN (NY) *	L	62-72	11/28	at Lehigh at Rider	L L	58-84	2/17	at Bryant	L	46-70
1/24	at Wilmington (DE) *	L	75-79	12/1	at Maine	L	58-86	2/21	at Houston Baptist	L	51-70
1/26	BLOOMFIELD *	L	75-81	12/1	at Lafayette	L	56-81	2/23	at Texas Pan-American	L	53-60
1/28	GOLDEY-BEACOM *	L	49-55	12/6	ARMY	L	44-55	2/28	at Utah Valley	L	39-89
1/31	at Nyack *	W	70-69	12/8	at Fordham	L	44-88	3/3	TEXAS PAN-AMERICAN		49-63
2/2	USP *	L	46-60	12/10	at Stony Brook	L	53-62	3/4	LONGWOOD	L	70-77
2/4	at Felician *	L	66-75	12/13	RUTGERS	L	55-66		Hoop Group Classic games (first	two games	at various
2/7	at Dominican (NY) *	L	71-74	12/30	at UCF^	L	50-82		sites-Penn State and Towsonnext	_	
2/11	PHILADELPHIA *	L	65-69	12/31	Texas-Pan American^	L	61-76		ity of Pennsylvania)		
2/14	at Holy Family *	L	61-67	1/2	at Navy	L	55-84	Coach:	Jim Engles		
2/18	at Caldwell *	L	70-82	1/5	at Penn	L	68-79				
2/25	POST *	W	74-68	1/12	COLUMBIA	L	52-64		2009-10 (10-21)	1	
*CAC	C (5-17, 12th place)			1/15	CORNELL	L	33-64	11/14	at Manhattan	L	58-70
^ West	Chester Tournament at West Chester	r, PA		1/19	at Chicago State	L	62-79	11/16	ST. JOSEPH'S (NY)	W	96-54
& Rolli	ins Tournament at Rollins			1/26	TEXAS-PAN AMERICAN	L	42-52	11/21	LAFAYETTE	L	52-69
Coach:	Jim Casciano			1/29	LOYOLA (MD)	L	54-72	11/24	WAGNER	W	56-51
				2/2	UTAH VALLEY	L	69-81	11/28	at Stony Brook	L	46-60
	2006-07 (5-24)			2/4	LONGWOOD	L	68-78	11/30	at Seton Hall	L	53-93
11/11		W	56-55	2/9	at Texas-Pan American	L	64-90	12/3	SUNY-COBLESKILL	W	78-40
11/14	RIDER	W	63-52	2/13	at La Salle	L	65-87	12/5	VERMONT	L	49-88
11/17	at Columbia &	L	60-73	2/16	CHICAGO STATE	L	76-86	12/9	at Saint Peter's	L	54-65
	vs. Saint Peter's &	L	57-75	2/18	at Longwood	L	78-96	12/19	at Rutgers	L	62-71
	SIENA	L	40-64	2/23	at Utah Valley	L		12/21	at Virginia	L	37-68
11/29	at American	L	50-75		Dick's Sporting Goods NIT Sea	ason Tip	o-Off,	12/28	at Wagner	W	65-56
12/1	MAINE	L	58-68	Seattle,				12/30	NYU-POLY	W	67-31
12/4	LAFAYETTE	L	57-76		Holiday Classic, Orlando, FL			1/2	at Lehigh	L	79-86
12/6	at Army	L	40-60		Jim Casciano		,	1/5	at Boston College	L	32-89
12/11	STONY BROOK	L	61-65		Casciano took a temporary leave of a			1/9	at Yale	L	48-79
12/21	at St. John's at Central Florida ^	L	50-68		easons from November 11 to Decemb			1/14	at Texas-Pan American *	L	53-66
12/29 12/30	vs. James Madison ^	L L	63-75 66-70		luded 12 games. Assistant coach Wei			1/16 1/23	at Houston Baptist * CHICAGO STATE *	L W	62-75 66-37
1/2	NAVY		50-52		m coach during those 12 games and 1 1e game before and 16 games after C			1/30	UTAH VALLEY *	W	71-46
1/7	at Cornell	L (Ot)	58-69		0 , 0 ,	astrano s	ieave oj	2/6	LONGWOOD	L	55-64
1/10	LONGWOOD	W	59-55	absence)				2/11	at North Dakota *	ppd (sno	
1/13	at IPFW		65-82		2008-09 (1-30)			2/13	at South Dakota *	ppd (sno	-
1/16	at LaSalle	L	59-78	11/15	MANHATTAN	Ţ	32-56	2/18	Houston Baptist *	L L	58-62
1/23	at Siena	L	63-87		at Penn State *	L	47-74	2/20	Texas-Pan American *	W	66-59
2/1	at Utah Valley	L	55-86		at Towson *	L	48-61	2/23	at North Dakota *	L	78-90
2/3	at Texas-Pan American	L	60-72		vs Hartford * (Palestra)	L	38-50	2/25	SOUTH DAKOTA *	L	58-68
2/8	SOUTH DAKOTA STATE	W	67-62		vs Monmouth * (Palestra)	L	47-55	2/28	NORTH DAKOTA *	W	91-73
2/10	NORTH DAKOTA STATE	L	57-80	12/2	STONY BROOK	L	39-60	3/4	Utah Valley *	L	57-65
2/17	IPFW	L	47-52	12/6	at Maryland Eastern Shore	L	42-46	3/6	at Chicago State *	L	75-81
2/19	at Longwood	W	78-74	12/8	at St. John's	L	54-82	3/7	at South Dakota *	L	49-83
2/24	UTAH VALLEY	L	47-77	12/10	SAINT PETER'S	L	38-51	GREA	T WEST CONFERENCE T	OURNA	MENT
2/26	TEXAS-PAN AMERICAN	L	58-70	12/20	at Rider	L	49-70	hosted	by Utah Valley in Orem, UT		
3/1	at North Dakota State	L	52-104	12/23	at Rutgers	L	52-78	3/10	North Dakota	W	70-57
3/3	at South Dakota State	L	61-71	12/28	WAGNER	L	58-68	3/12	Houston Baptist	L	64-74
First yea	nr of Division I competition			12/31	LEHIGH	L	38-66	First yea	ır postseason championship eligibil	ity in Divis	sion I
& Den	otes 3rd Annual Tyler Ugolyn Colun	nbia Cla	ssic, NYC	1/3	at Vermont	L	47-73	* Great	West Conference (4-8, T5th, 7)		
	es UCF Holiday Classic, Orlando,	FL		1/7	YALE	L	51-80	Coach:	Jim Engles		
Coach:	Jim Casciano			1/9	at Columbia	L	50-73				
				1/14	at Loyola	L	62-70				
				1/17	PENN	L	40-59				

	2010-11 (15-15)		
11/13	MANHATTAN	L	70-75
11/15	NYU-POLY	W	96-49
11/18	ARMY	L	60-63
11/27	at Vermont	L	50-69
12/1	at Rutgers	L	54-66
12/4	ST. JOSEPH'S (NY)	W	65-57
12/8	at Lafayette	L	56-72
12/19	at Seton Hall	L	45-68
12/22	at Maryland	L	50-89
12/28	LONG ISLAND	L	82-89
12/30	at St. Francis (NY)	L	47-72
1/4	LEHIGH	L	83-92
1/8	MARYWOOD	W	73-47
1/12	TEXAS-PAN AMERICAN*	W	79-60
1/15	HOUSTON BAPTIST*	W	96-84
1/18	at Longwood	L	81-88
1/22	at Chicago State*	W	86-83
1/24	CITY TECH (NY)	W	80-56
1/29	at Utah Valley	L	58-71
2/1	at Fairleigh Dickinson	W (ot)	64-62
2/5	LONGWOOD	W	65-64
2/10	NORTH DAKOTA*	W	65-49
2/12	SOUTH DAKOTA*	W	76-68
2/17	at Houston Baptist*	W	72-66
2/19	at Texas-Pan American*	W (ot)	65-63
2/24	at South Dakota*	L	84-99
2/26	at North Dakota*	W	59-52
3/3	UTAH VALLEY*	L	56-61
3/5	CHICAGO STATE*	W	78-46



12/28 at Villanova

12/30 ST. FRANCIS BROOKLYN L 87-89

Ky Howard

GREAT WEST CONFERENCE TOURNAMENT					at Lafayette	L	66-83		
HOSTED BY UTAH VALLEY in Orem, UT				1/2 1/5	at Utah Valley	W	57-52		
3/10 vs. Houston Baptist			70-72	1/12	*	(3ot) 83			
*Great West Conference (9-3, 2nd)			10 12	1/14	at Fairleigh Dickinson	W	66-63		
	Jim Engles			1/17	PENN	L	53-54		
Couch. Jill Lingles					1/21 at New Orleans L (30t)94-96				
	2011-12 (15-17)			1/26	TEXAS-PAN AMERICAN*	W	64-51		
11/12	at Manhattan	L	48-62	1/30	FISHER (MA)	W	108-69		
11/14	PENN STATE ABINGTON	W	113-61	2/2	at Houston Baptist*	L	57-65		
11/17	at Massachusetts	L	58-79	2/6	at Colgate	W	77-58		
11/20	NYU-POLY	W	78-28	2/9	at Chicago State*	W	63-58		
11/26	ST. FRANCIS (NY)	L	60-79	2/16	UTAH VALLEY*	W	63-55		
11/30	at Army	W	54-53	2/23	NEW ORLEANS	W	84-64		
12/3	at Georgetown	L	44-84	3/2	HOUSTON BAPTIST*	W	69-58		
12/6	at Seton Hall	L	48-78	3/9	at Texas-Pan American*	L	59-76		
12/12		W	78-50		T WEST CONFERENCE TO	JRNAI			
12/22	at Rutgers	L	53-77		ED BY CHICAGO STATE in (
12/28	FAIRLEIGH DICKINSON	W	66-53	3/15	vs. #4 Houston Baptist	L	61-62		
12/30	at Long Island	L	74-84	*Great	West Conference (6-2, 1st out of 5)				
1/2	LAFAYETTE	W	78-58		Vest Conference regular season title				
1/7	at Longwood	L	70-85		Jim Engles				
1/10	at CSU Bakersfield	L	70-71						
1/14	SUNY COBLESKILL	W	95-57		2013-14 (13-16)				
1/19	HOUSTON BAPTIST*	W	85-62	11/8	at Tulane	L	63-75		
1/21	TEXAS-PAN AMERICAN*	W	58-57	11/12	at UAlbany	L	65-71		
1/26	at North Dakota*	L	63-80	11/15	at Army	W	89-85		
1/28	at Utah Valley*	L	58-81	11/17	at New Hampshire	W	71-63		
2/1	COLGATE	L	73-76	11/19	at Maine	W	88-82		
2/4	at Chicago State*	W	73-64	11/23	LAFAYETTE	W (ot)	91-88		
2/9	UTAH VALLEY*	L (20t)	97-99	11/26	CENTRAL CONN. STATE	Ĺ	71-74		
2/11	NORTH DAKOTA*	W	72-57	12/1	UAlbany	L	55-66		
2/16	at Texas-Pan American*	L	67-75	12/4	MAINE	W	81-72		
2/18	at Houston Baptist*	L	68-75	12/7	UMASS LOWELL	W	55-44		
2/22	CSU BAKERSFIELD	L (ot)	70-72	12/10	at Seton Hall	L	55-71		
2/25	LONGWOOD	W	94-51	12/12	LIU BROOKLYN	L	93-96		
3/3	CHICAGO STATE*	W	58-50	12/21	HOLY CROSS	L	55-74		
GREAT WEST CONFERENCE TOURNAMENT					at St. Francis Brooklyn	L	65-77		
HOSTED by CHICAGO STATE				12/28	at Butler	L	48-66		
3/8	vs. Houston Baptist	W	65-64	12/30	at Hofstra	L	64-75		
3/9	vs. Utah Valley	W (ot)	88-78	1/4	at Saint Francis U (PA)	W	64056		
3/10	vs. North Dakota	L	60-75	1/13	CCNY	W	99-60		
*Great	West Conference (5-5, 3rd out of 6; a	advancea	1/16	at North Carolina Central	L	55-71			
Championship Game)				1/18	at North Carolina A&T	L	82-88		
Coach:	Jim Engles			1/25	at Penn	L	74-89		
				1/27	at Delaware State	W (ot)	65-59		
	2012-13 (16-13)			1/29	DUQUESNE	L	64-71		
11/10	at Providence	L	63-64	2/3	at UMass Lowell	L	64-73		
11/13	EASTERN NAZARENE	W	76-43	2/6	WHEELOCK	W	110-46		
11/18	at South Carolina State	L	74-77	2/12	MAINE-FORT KENT	W	84-45		
11/21	NEW HAMPSHIRE	W	69-67	2/19	at Maryland Eastern Shore	W	77-76		
11/24	SOUTH CAROLINA STATE	W	72-63	2/22	FISHER (MA)	W	99-67		
11/27	LYNDON STATE (VT)	W	98-42	2/25	NO. CAROLINA CENTRAL	L	62-81		
12/1	at St. John's	L	49-57	Coach:	Jim Engles				
12/4	at Seton Hall	L	59-68						
12/11	ARMY	W	69-67						
12/13	NORTH CAROLINA A&T	L	71-76						
12/22	CITY COLLGE NEW YORK	W	71-43						
40/00	. 77'11	т	(0.70						

L 60-70

Hall of Fame

Name	Grad. Year	Contribution	Sport (s)	Years Active	Year of Induction	Name	Grad. Year	Contribution	Sport (s)	Years Active	Year of Induction
BAKUN, Andrew I.	1982	Athlete/Asst. Coach	M-Soccer	1978-81/	2005	IRIS, Herb	1951	Benefactor			2007
				90-91	Day.	KAMINSKY, Nicholas J.	1978	Athlete	Baseball	1975-78	2006
BAKUN, Myron	1967	Athlete	M-Soccer	1964-66	1991	KASBARIAN, Raymond P.	1966	Founder/Athlete	Judo	1962-66	1989
BARTH, Roland E.	1960	Athlete	M-Fencing	1957-59	2009	KETZNER, Robert Shelby		Coach	Rifle	1962-86	1987
			M-Soccer	1956-59		KHOWAYLO, Alex	1969	Athlete	M-Soccer	1960-63	1996
BAUDER, Fred "Coach" BLUM, Raymond E.	1950	Coach Distinguished Alumnus	M-Basketball Speedskating/	1932-61	1989 1996	LUBETKIN, Charles "Tudy"	1953	Athlete	M-Basketball/ M-Track	1949-52	1994
BORJA, Hernan "Chico"	1981	Athlete	Cycling M-Soccer	1977-80	1986	LYNCH, Robert K.	1984	Athlete/Coach	M-Fencing	1977-80/ 86-91	1993
BORNAKO, Gregory "Egor"	1970	Athlete	M-Fencing	1966-70	1987	MacDONALD, Dan	1984	Athlete	Baseball	1981-84	1992
BOWSER, Hamilton V.	1952	Athlete	M-Fencing	1948-52	1989	OLSEN, Richard J.	1969	Athlete	M-Basketball	1965-69	1988
BRADLEY, Thomas	1978	Athlete	M-Swimming	1974-78	1990	OLSON, George R.	1977	Athlete	Baseball	1974-77	1987
BROWN, Andrew D.	1963	Athlete	M-Soccer	1956-59	2006	PAULIUS, Raymond V.	1985	Athlete	M-Soccer	1980-83	2006
CRIMMINS, David	1952	Athlete	M-Fencing	1948-52	2007	RODGERS, Tarik	1996	Athlete	M-Volleyball	1992-95	2010
CRUZ, Edward	1963	Athlete	M-Soccer	1959-62	1995	ROGERS, Warren	1988	Athlete	M-Basketball	1983-87	1993
DAWSON, Marilyn E.	1986	Athlete	WVB/WBKB/SB	1982-86	1991	ROMULUS, Rudy	1991	Athlete	M-Volleyball	1988-91	1996
DeNICOLA, Carmine P.	1978	Athlete	Baseball	1975-78	2005	ROSS, Jonathan A.	1956	Athlete	M-Soccer	1953-55	2010
DeNURE, Dave		Coach	M-Volleyball	1982-98	2009	SARLO, Paul A.	1992	Athlete	Baseball	1989-91	2005
			W-Volleyball W-Basketball	1986-90 1987-88		SCHMID, John "Gene"		Asst Coach/Coach	Baseball	1968-72/ 73-97	2002
DeVITO, Louis	1960	Athlete	M-Soccer/ M-Fencing	1956-60	1992	SIMON, J. Malcolm	-	Coach	M-Soccer	1955-83	1994
DIAS, Joe A.	1977	Athlete	M-Soccer	1973-76	1993			Director of Athletics		1983-94	
DRURY, Eugene M.	1963	Athlete	M-Tennis	1960-63	1988	SKURLA, Peter J.	1941	Athlete	Bowling	1937-41	1992
ENG, Katherine	1993	Athlete	W-Volleyball	1989-92	2007	SORIANO, Gregory	1975	Athlete	M-Fencing	1968-72	2010
ETIENNE, Yves	1979	Athlete	M-Volleyball	1976-78	1990	SWANSON, Robert F.		Director of Athletics		1947-82	1986
FEHN, Gilbert F.	1940	Athlete	M-Basketball/	1936-40	1992	TAETZSCH, Robert	1952	Athlete	M-Fencing	1948-52	2007
6			M-Tennis			TAETZSCH, William	1952	Athlete	M-Fencing	1948-52	2007
FITZGERALD, Joseph M.		Coach/Asst. Coach	M-Basketball	1961-66/ 52-61	1986	TOSATO, Lawrence P.	1956	Athlete	M-Basketball/ Baseball	1952-56	1987
FLEISHER, Seymour "Zoom"	1951	Athlete	M-Basketball	1947-51	1992	TUBELLO, Jeffrey	1976	Athlete	Rifle	1972-76	1988
GAGLIARDO, Salvatore A.	1985	Athlete	M-Basketball	1981-85	1995	VAN WRIGHT, Nevea	1997	Athlete	W-Basketball	1991-96	2005
GALLAGHER, Thomas G.	1985	Athlete	M-Basketball	1981-85	1991	WALSH, John J.	1966	Athlete	MSoc/MBKB/	1962-66	1986
GIOVANNOLI, Arnold L.	1953	Athlete	M-Basketball	1950-53	1993	THUN!			Baseball		
GOLDRICK PITT, Elizabeth M.	1990	Athlete	W-Volleyball/ Softball/WBKB/	1985-90 WTen	1995	WASNIEWSKI, Frank WELGOS, Bob	1980 1962	Athlete Athlete	M-Tennis M-Basketball/	1977-80 1959-62	1990 2005
GRAZIANO, Jean M.	1989	Athlete	Softball	1986-89	2009				Bowling		
GRUENEWALD, Wendy A.	1997	Athlete	WBKB/Softball/ W-Volleyball/W-		2003	WOROBEC, Myron S. YONEZUKA, Yoshishada	1966	Athlete Founder/Coach	M-Soccer Judo	1962-65 1962-?	1994 1991
HAASE, Jay W.	1975	Athlete	M-Fencing	1971-75	1988	ZORN, Werner	1962	Athlete	M-Soccer	1958-61	1988
HAMMOND, Kenneth W.	1979	Athlete	M-Soccer	1974-77	2003						
HANDWERKER, Andy	1963	Athlete	M-Soccer	1959-62	2002	Teams	Year	Accomplishments		Year of I	nduction
HAUSSER, Paul C.		Administrator		1953-91	1990	Men's Soccer	1960	NAIA co-National Cha		19	988
		Coach	Fencing/Baseball	1954-88/5	3-72	Men's Basketball	1981-82	NJIT's first ECAC and	IAC champion	19	990
HUBEY, Ali	1972	Athlete	M-Soccer	1968-71	1990	Baseball	1982	NJIT's second ECAC a	nd IAC champion	19	993
HURTADO, Fabian	1975	Athlete	M-Soccer	1970-74	1987						

Directions

FOR GPS USERS

The address for Lubetkin Field at Mal Simon Stadium, the Estelle and Zoom Fleisher Athletic Center, and the Naimoli Family Athletic and Recreational Facility is 80 Lock Street, Newark, NJ, 07102.

BY CAR

New Jersey Turnpike: Driving North from South Jersey: Take NJ Turnpike to Exit 13A Newark Airport. After toll stay to left and follow signs to Rt. 1 & 9 North. You will merge onto Rt. 1 & 9 North. Airport will be on right. Follow signs for downtown Newark and Rt. 21 North-(left lane exit ramp). Downtown Newark will be in front of you. NYC will be off to your right. Follow Rt. 21North (McCarter Highway). Turn left on Raymond Blvd. Follow Raymond Blvd. past Warren Street traffic light and Fleisher Athletic Center, Naimoli Center, and Lubetkin Field at Mal Simon Stadium will be to your right (one soccer goal line runs along Warren Street and the soccer sideline parallels Lock Street).

New Jersey Turnpike: Driving South from North Jersey: Take exit 15W to Route 280 West, then follow Route 280 West directions.

Route 280 West: After drawbridge, take Exit 15A (Rt. 21 South - McCarter Highway). Follow Rt. 21 South to Raymond Blvd. Turn right on Raymond Blvd. Follow Raymond Blvd. pass Warren Street traffic light and Fleisher Athletic Center, Naimoli Center, and Lubetkin Field at Mal Simon Stadium will be to your right (one soccer goal line runs along Warren Street and the soccer sideline parallels Lock Street).

Route 280 East: Take Exit 15 (Rt. 21 South - McCarter Highway). Follow Rt. 21 South to Raymond Blvd. Turn right on Raymond Blvd. Follow Raymond Blvd. past Warren Street traffic light and Fleisher Athletic Center, Naimoli Center, and Lubetkin Field at Mal Simon Stadium will be to your right (one soccer goal line runs along Warren Street and the soccer sideline parallels Lock Street).

Garden State Parkway (North & South bound): Take exit 145 to Route 280 East, then follow Route 280 East directions.

Route 1 & 9 North & South: Take exit marked Newark, Rt. 21 North (McCarter Highway). Follow Rt. 21 North (McCarter Highway). Turn left on Raymond Blvd. Follow Raymond Blvd. past Warren Street traffic light and Fleisher Athletic Center, Naimoli Center, and Lubetkin Field at Mal Simon Stadium will be

to your right (one soccer goal line runs along Warren Street and the soccer sideline parallels Lock Street).

Route 78 East: Take Route 78 East to Rt. 21 North. Turn left on Raymond Blvd. Follow Raymond Blvd. past Warren Street traffic light and Fleisher Athletic Center, Naimoli Center, and Lubetkin Field at Mal Simon Stadium will be to your right (one soccer goal line runs along Warren Street and the soccer sideline parallels Lock Street).

Route 22 East: Take Route 22 East to Route 21 North. Turn left on Raymond Blvd. Follow Raymond Blvd. past Warren Street traffic light and Fleisher Athletic Center, Naimoli Center, and Lubetkin Field at Mal Simon



Stadium will be to your right (one soccer goal line runs along Warren Street and the soccer sideline parallels Lock Street).

Route 21 North: Follow Rt. 21 North to Raymond Blvd. Turn left onto Raymond Blvd. Follow Raymond Blvd. past Warren Street traffic light and Fleisher Athletic Center, Naimoli Center, and Lubetkin Field at Mal Simon Stadium will be to your right (one soccer goal line runs along Warren Street and the soccer sideline parallels Lock Street).

Route 21 South: Follow Rt. 21 South (McCarter Highway) to Raymond Blvd. Turn Right on Raymond Blvd. Follow Raymond Blvd. past Warren Street traffic light and Fleisher Athletic Center, Naimoli Center, and Lubetkin Field at Mal Simon Stadium will be to your right (one soccer goal line runs along Warren Street and the soccer sideline parallels Lock Street).

New York Thruway: Thruway to Exit 14A, Garden State Parkway. Follow Garden State Parkway directions above.

George Washington Bridge: NJ Turnpike South to Exit 15W. Follow Route 280 West directions above.

Lincoln Tunnel: West on Rt. 3 to Rt. 21 South. Turn right onto Raymond Blvd. Follow Raymond Blvd. past Warren Street traffic light and Fleisher Athletic Center, Naimoli Center, and Lubetkin Field at Mal Simon Stadium will be to your right (one soccer goal line runs along Warren Street and the soccer sideline parallels Lock Street).

From Brooklyn, Queens and Long Island: Take

Verrazano-Narrows Bridge (Interstate 278) and follow 278 across Staten Island. Cross Goethels Bridge. Follow signs to New Jersey Turnpike North then follow New Jersey Turnpike directions above.

PARKING

Bus/Van Parking: Visiting buses and vans may usually park on Lock Street adjacent to the athletic center. Please be careful not to block the parking space reserved for the doctor.

Visitor Parking: Visitor parking may be reserved in advance through your host. Otherwise, visitor parking at NJIT is available in the NJIT parking deck. Turn right onto Warren Street. Turn right onto Colden Street and proceed around the block to Summit Street. Parking Deck entrance is located to your right before the intersection with Warren Street.

Parking for on-campus athletic contests: NJIT is offering free off-street parking for fans attending regular season home soccer and volleyball matches and basketball games. The parking entrance, marked by a yellow sign is located on New Street.

OTHER TRANSPORTATION SYSTEMS

Newark Liberty International Airport: Minutes from the NJIT campus. A minibus (Newark Airlink) or taxi service connects the airport with Penn Station in Newark. Bus, Newark Light Rail, and taxi connections are available at the station.

Newark Penn Station: Located in downtown Newark, connections to the NJIT campus may be made by bus, Newark Light Rail, or taxi.

Morris & Essex Broad Street Station: A five-block walk to the NJIT campus via MLK Boulevard to Central Avenue. Taxi service is also available.

Newark Light Rail: From Penn Station in Newark, take the Warren Street stop for the NJIT campus. The Warren Street stop is on the sidewalk behind the press box for Lubetkin Field at J. Macolm Simon Stadium.

HOTELS DOWNTOWN

Hilton Newark Gateway

Gateway Center, Raymond Boulevard & McCarter Highway Newark, NJ, 973/622-5000

Robert Treat Hotel

50 Park Place, Newark, NJ, 973/622-1900

Hampton Inn & Suites Newark Riverwalk 100 Passaic Ave, Harrison, NJ, 973/483-1900

NEAR NEWARK LIBERTY INTERNATIONAL AIRPORT

Best Western Newark Airport West 101 International Way, Newark, NJ, 973/621-6200

Hilton Newark Airport

1170 Spring Street, Elizabeth, NJ, 908/351-3900

Holiday Inn Newark Liberty International Airport 160 Frontage Road, Newark, NJ, 973/589-1000 YOUR LEGACY IS ON THE LINE.
YOUR POWERS ARE ABOUT TO FACE
THE ULTIMATE TEST.
YOUR FATE RESTS IN YOUR HANDS:
COME HOME WITH THE TITLE, OR BE
LOST TO HISTORY.

BECOME IMMORTAL.

NIKE.COM/BASKETBALL



